


Meet the Downlights

The LDN Family is known as the best value in downlighting. Their general illumination performance provides a glare-free experience without compromising efficacy. With multiple aperture sizes, shapes, forms, drivers, and control options, you have a simple and flexible solution for any new construction project.




Discrete downlights with easy install-from-below design delivering up to 1,500 lumens

Round or Square Open and Wall Wash



Most popular 4" open downlight and wall wash for everyday general illumination delivering up to 4,000 lumens

Round or Square Open and Wall Wash



The heart of the LDN
Family and the best value
in commercial downlighting
delivering up to 5,000
lumens

Round or Square Open and Wall Wash

LDN8






Most powerful downlight on the market delivering up to 20,000 lumens

Round or Square Open and Wall Wash

The newest member of the LDN Family provides new driver capabilities including switchable CCTs and lumens, and multiple dimming options. Save on energy consumption, labor costs, and time, while giving customers and their occupants the lighting they deserve.



Round or Square Open and Wall Wash



Round or Square Open and Wall Wash

LDN8 Switchable



Round Open

Switchable CCTs

- **3000K**
- 3500K
- **4000K**
- 5000K
- 30K 35K 40K 50K

SWITCHABLE WHITE


Switchable Lumens



- **5**00, 750, 1000 LM
- 1000, 1500, 2000 LM
- **2000, 2500, 3000 LM**

Dimming Options

MVOLT (127-277) 0-10V phase dimming (120V) all-in-one driver (DALI driver also available)



Glare-Free Solution.

Don't Just Retrofit, Relight for Real ROI





LDNRV Retrofit Kits

Relight is simple with Lithonia Lighting® LDNRV. Our downlight provides the flexibility you need to improve lighting quality while saving money and time. Now, you can achieve a long-lasting solution without compromising a glare-free experience.



Broadest aperture offering for retrofitting 4", 5", 6", 7", 8", 9", and 10" downlights



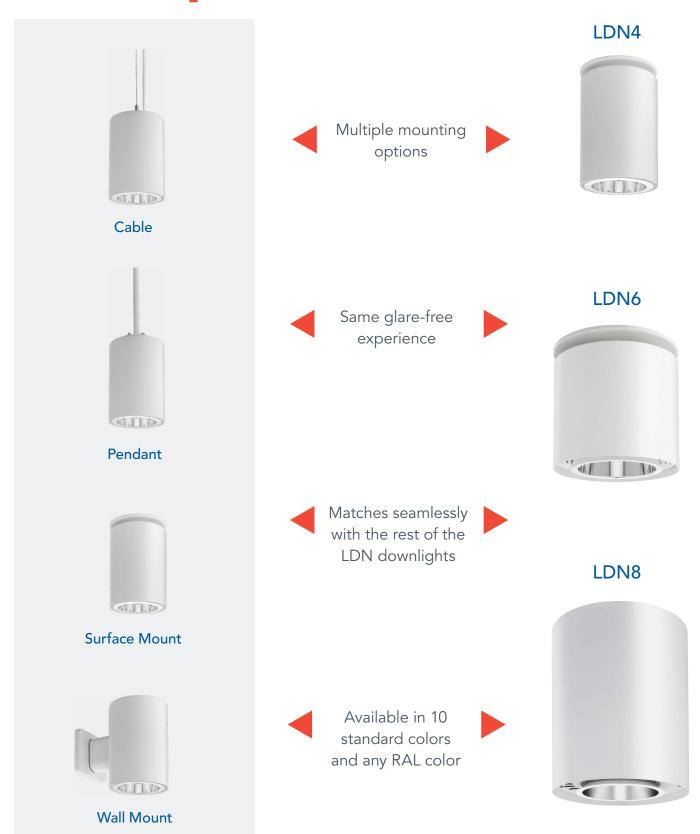







Give your customer and their occupants the lighting they deserve. Create real ROI and sustainability in your downlighting.

Meet the Cylinders





Endless Configurations. One Consistent Look.



Controls Made Easy



Networked Lighting Controls Platform



Simple

Embedded nLight wired or wireless lighting controls available within the LDN Family.



Reliable

nLight embedded fixtures will aid in code compliance and reduce energy costs.



nLight platform can scale to a building or campus-wide network system when you're ready.

Products include: LDN3, LDN4, LDN4SQ, LDN6, LDN6SQ, LDN8, LDN8SQ, LDNRV Retrofit Kits, LDN4 Cylinder, LDN6 Cylinder, LDN8 Cylinder



sensorswitch

WIRELESS PAIRING WITH JUST ONE TOUCH

JOT is a wireless, app-free solution for single room lighting control. The JOT enabled solution shortens the installation and pairing process into these three simple steps:



Power

Install JOT enabled fixtures and controls as instructed. No 0-10V wires needed!



Pair

Insert the pairing tool into the pinhole. Then, press and hold any button for 6 seconds. Once paired, each fixture will individually dim to 10% brightness.



Play

Products will be fully functional once all fixtures return to 100% brightness.



Products include: LDN4, LDN4SQ, LDN6, LDN6SQ





JOT









