Project	Catalog #	Туре	
Prepared by	Notes	Date	



HALO

RL4 Slope Ceiling | Direct Mount

4" Slope Ceiling LED Direct Mount Module 900 Lumen Series

Typical Applications

Residential

Interactive Menu

- Order Information page 2
- Product Specifications page 2
- Energy Data page 3
- Photometric Data page 3
- Product Warranty

Product Certification











Refer to ENERGY STAR® Certified Products List.
Can be used to comply with California Title 24 High Efficacy requirements.
Certified to California Appliance Efficiency Database under JA8.

Product Features





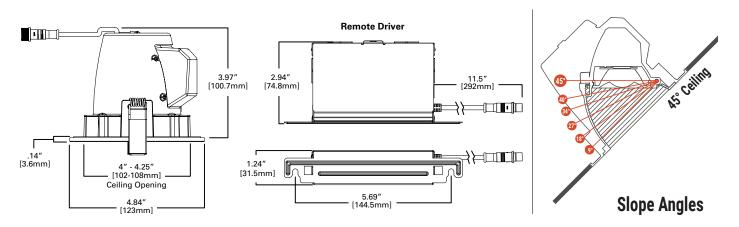




Top Product Features

- · Adjusts from 9° to 45° to match virtually any ceiling pitch
- Select from 5 CCTs via switch: 2700K, 3000K, 3500K, 4000K, 5000K
- · Canless installation, no housing required
- · 120V input, phase cut dimming to 5%
- · Perfect for new construction or remodel work

Dimensional and Mounting Details





Order Information

SAMPLE ORDER NUMBER: RLS4099FS1EWHDMR

A complete luminaire consists of an LED module and remote driver/junction box.

Models	Lumens	CRI/CCT	Driver	Finish	Mounting	Packaging
Models	Lumens	CRI/CCT	Driver	Finish	Mounting	Packaging
RLS4 = 4" RL Slope Ceiling direct mount module	09 = 900 lumen series (nominal)	9FS = 90 CRI min, 5-color selectable CCT	1E = 120V 60Hz, LE & TE phase cut 5% dimming	WH = Matte white baffle	DM = Direct Mount	R = recyclable 4-color unit carton
Notes	Notes	Notes	Notes	Notes	Notes	Notes

Accessories

Mounting Frame

HL4RSMF = 4" round and square new construction mounting frame

Extension Cable | seleCCTable Driver/Jbox HLB06FSEC - 6 ft. extension cable HLB12FSEC - 12 ft. extension cable HLB20FSEC - 20 ft. extension cable

Product Specifications

Module

- LED module consists of LED (chip on board), optical assembly, driver and self-flanged trim
- · Regressed baffle style trim
- Achieving L70 at 50,000 hours in IC and non-IC applications
- Adjustment mechanism tilts the light engine from 9° up to 45° to match 2/12 to 12/12 ceiling pitches

Gaskets

 Closed cell gasket achieves restrictive airflow requirements without additional caulking

LED

- Chip on board LEDs provide a uniform source with high efficiency and no pixilation
- Available in 90 CRI minimum, R9 greater than 50 and color accuracy within 4 SDCM provide color accuracy and uniformity
- Available in 5-color field selectable CCT: 2700K, 3000K, 3500K, 4000K, 5000K

Optical Assembly

- Optical assembly provides flood distribution useful for general and task lighting in sloped ceiling applications
- Diffuse injection molded lens with contoured profile provides uniformity and a familiar lamp like appearance
- Meets ENERGY STAR® color angular uniformity requirements

Junction Box

- Die formed metal driver / junction box with captive hinged junction box cover
- Listed for (6) #12 AWG 90° C splice conductors,
 2-in, 2-out plus (2) ground
- (2) ½" conduit pry-outs
- (3) 4-port push wire nuts for quick and reliable mains voltage connections
- Integral mounting facilitates direct mounting to building structure or mounting frame

Driver

- Remote 120V 60 Hz constant current driver provides high efficiency operation
- Continuous, flicker-free dimming from 100% to 5% with select leading or trailing edge 120V phase cut dimmers – consult dimming guide for more information
- Consult dimmer manufacturer for compatibility and conditions of use

Installation

- Can be installed in 1/2" to 1-1/4" thick ceilings
- · Round ceiling cutout
- Heat treated springs hold fixture fitting securely in the ceiling eliminating light leaks
- Can be removed from below the ceiling for service or replacement

Compliance

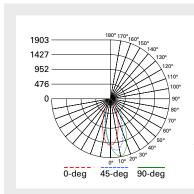
- UL Certified for US and Canada, type IC suitable for direct contact with air permeable insulation
- Not for use in direct contact with spray foam insulation, reference NEMA LSD57-2013
- · Damp location listed
- Air-tite per ASTM-E283
- Suitable for use in clothes closets when installed in accordance with the NEC 410.16 spacing requirements
- EMI/RFI emissions per FCC 47CFR Part 15 consumer limits
- · Contains no mercury or lead and is RoHS compliant
- Photometric testing in accordance with IES LM79-08
- Lumen maintenance projections in accordance with IES LM-80-08 and TM-21-11
- Compliant with California Title 24 High Efficiency LED under JA8, reference Modernized Appliance Efficiency Database System (MAEDBS) for 2019 JA8 High Efficacy Lighting
- ENERGY STAR® certified, reference "Certified Light Fixtures" database

Warranty

 Five year limited warranty, consult website for details. www.cooperlighting.com/legal



Photometric Data



RLS4099FSE1WHDM-3000K

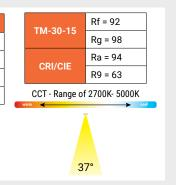
Spacing criterion: (0-180) 0.61

(90-270) 0.76

(Diagonal) 0.7

Beam Angle: 37° Field Angle: 73° Lumens: 966 Input Watts: 11.1 W Efficacy: 87.0 LPW Test Report: RLS4099FSE1WHDM 3000K.ies

Zonal Lumen	Lumens	% Lumens
0-30	693	71.8
0-40	849	87.9
0-60	946	98
0-90	963	99.7



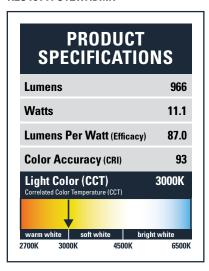
Energy Data

Energy Data @ 3000K				
Lumens	900 Series			
Input Voltage	120V			
Input Current	93.76 (mA)			
Input Power	11.1 (W)			
Efficiency	87.0 (LPW)			
Inrush (A) 1.66 (A)				
THD: ≤ 20%				
PF: ≥ 0.90				
T Ambient -30 - +40°C				
Sound Rating ≤ 22dBA				

RLS4-DM	CCT	Lumens	Power (W)	LPW
Field Selectable CCT	2700K	950	11.1	85.6
	3000K	966	11.1	87.0
	3500K	986	11.1	88.8
	4000K	1003	11.2	89.6
	5000K	1027	11.2	91.7

Product Specifications

RLS4099FS1EWHDMR





Cooper Lighting Solutions 1121 Highway 74 South Peachtree City, GA 30269 P: 770-486-4800 www.cooperlighting.com