


# Residential Upright Electric Water Heater



Photo is of RE250S6

#### The Upright Electric Models Feature:

- Fully Automatic Controls—Fast acting surface-mount thermostat with high limit energy cut-off (manual reset) for safety.
- Low Restrictive Brass Drain Valve—Durable tamper proof design.
- **Direct Heat Transfer with Immersed Elements—**Transfers heat directly and efficiently to the water. Screw-in style.
- Factory-Installed Hydrojet® Total Performance System—Sediment reducing device that also increases first hour rating of hot water while minimizing temperature build-up in tank.
- Vitraglas<sup>™</sup> Lining—An exclusively engineered enamel formula that provides superior tank protection from the highly corrosive effects of hot water. This formula (Vitraglas™) is fused to the steel surface by firing at a temperature of over 1600°F (871°C).
- Insulation System—Non-CFC foam covers the sides and top of the tank, reducing heat loss. This results in less energy consumption, improved efficiencies, and jacket rigidity.
- Water Connections— 3/4" (19mm) NPT factory-installed true dielectric fittings extend water heater life and simplify water line connections.
- Factory-Installed Heat Traps—Design incorporates a flexible disk that reduces heat loss in piping and eliminates the potential for noise generation.
- Protective Magnesium Anode Rod—Provides added protection against corrosion for long-term, trouble-free service.
- Simultaneous and Non-Simultaneous Operation Available— Simultaneous operation indicates when both elements (if equipped) are being heated at the same time. Non-Simultaneous operation indicates when one element is being heated at a time.
- Voltages Available—120V, 208V, 240V, 277V, 480V.
- Single Phase or Three Phase Operation Available—120V & 277V may only be wired for single phase operation.
- T&P Relief Valve—Installed.
- Design evaluated by ETL in accordance with Part 280.707(d) of HUD Mobile Home Construction and Safety Standards for Energy Efficiency.











6 or 10-Year Limited Tank Warranties / 6 or 10-Year Limited Warranty on Component Parts.

For more information on warranty, please visit www.bradfordwhite.com

For products installed in USA, Canada and Puerto Rico. Some states do not allow limitations on warranties. See complete copy of the warranty included with the heater.

### **Upright Models**

 0	_	r.		

Model Number	Nom Capa		DOE Rated Storage	First Hour	Uniform	Reco 90°F		A Floor to Heater Top	B Jacket Dia.	C Floor to Water Conn.	D Floor to T&P Conn.	Approx. Shipping Weight
	U.S. Gal.	lmp. Gal.	Volume (Gal.)	Rating (Gal.)	Energy Factor	U.S. GPH*	Imp. GPH*	in.	in.	in.	in.	lbs.
RE330S6	30	25	27	47	0.92	21	18	47	20	47 3/4	47 3/4	100
RE340S6	40	33	36	54	0.93	21	18	47 7/8	22	48 5/8	48 5/8	114
RE340T6	40	33	36	55	0.93	21	18	60 5/8	20	61 <sup>3</sup> / <sub>8</sub>	61 <sup>3</sup> / <sub>8</sub>	125
RE350S6	50	42	45	63	0.93	21	18	47	24	47 3/4	47 3/4	144
RE350T6	50	42	45	64	0.93	21	18	585/8	22	593/8	593/8	138
RE240S6†	40	33	36	54	0.93	21	18	48	20	48 3/4	48 3/4	123
RE250S6†	50	42	45	63	0.93	21	18	47	22	47 3/4	47 3/4	143

Model Number	Nominal Capacity Liters	DOE Rated Storage Volume (Liters)	First Hour Rating (Liters)	Uniform Energy Factor	Recovery 50°C Rise Liters/ Hour*	A Floor to Heater Top mm.	B Jacket Dia. mm.	C Floor to Water Conn. mm.	D Floor to T&P Conn. mm.	Approx. Shipping Weight kg.
RE330S6	114	102	178	0.92	79	1194	508	1213	1213	45
RE340S6	151	136	204	0.93	79	1216	559	1235	1235	52
RE340T6	151	136	208	0.93	79	1540	508	1559	1559	57
RE350S6	189	170	238	0.93	79	1194	610	1213	1213	65
RE350T6	189	170	242	0.93	79	1489	559	1508	1508	63
RE240S6†	151	136	204	0.93	79	1219	508	1238	1238	56
RE250S6†	189	170	238	0.93	79	1194	559	1213	1213	65

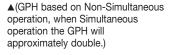
<sup>†</sup> Models include supplied insulation blanket (2" thick). Dimensions in charts above do not include blanket thickness. For 10 year models, change suffix "6" to "10".

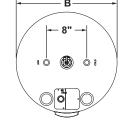
 <sup>\*</sup> Based on 4500W/4500W, Non-Simultaneous operation.
Uniform Energy Factor and First Hour Rating is based on the latest AHRI directory listings.

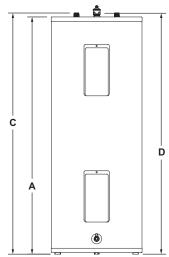
Wattage Limitations for Simultaneous	Voltage							
Operation	120V	208V	240V	277V	480V			
1500W / 1500W	yes	yes	yes	yes	yes			
2000W / 2000W	no	yes	yes	yes	yes			
2500W / 2500W	no	yes	yes	yes	yes			
3000W / 3000W	no	yes	yes	yes	yes			
3500W / 3500W	no	yes	yes	no	no			
4000W / 4000W	no	yes	yes	yes	yes			
4500W / 4500W	no	yes	yes	yes	yes			
5000W / 5000W	no	yes	yes	yes	yes			
5500W / 5500W	no	no	yes	no	no			
6000W / 6000W	no	no	no	yes	yes			

Wattage Limitations for Non-Simultaneous	Voltage						
Operation	120V	208V	240V	277V	480V		
1500W / 1500W	yes	yes	yes	yes	yes		
2000W / 2000W	yes	yes	yes	yes	yes		
2500W / 2500W	yes	yes	yes	yes	yes		
3000W / 3000W	yes	yes	yes	yes	yes		
3500W / 3500W	no	yes	yes	no	no		
4000W / 4000W	no	yes	yes	yes	yes		
4500W / 4500W	no	yes	yes	yes	yes		
5000W / 5000W	no	yes	yes	yes	yes		
5500W / 5500W	no	yes	yes	no	no		
6000W / 6000W	no	yes	yes	yes	yes		

	Recovery ▲ GPH Temperature Rise °F						
Wattage	60	80	90	100	120		
1500W	10	8	7	6	5		
2000W	14	10	9	8	7		
2500W	17	13	11	10	9		
3000W	21	15	14	12	10		
3500W	24	18	16	14	12		
4000W	28	21	18	16	14		
4500W	31	23	21	19	15		
5000W	34	26	23	21	17		
5500W	38	29	25	23	19		
6000W	41	31	28	25	21		







#### General:

#### **Meets NAECA Requirements**

All models ETL listed. These heaters are wired inter-locking

(Non-Simultaneous, Single Phase) 240V with two 4500W elements, unless otherwise specified.

All water and electrical connections are 3/4" (19mm) NPT.

All models certified at 300 PSI test pressure (2068 kPa) and 150 PSI working pressure (1034 kPa.)

Dimensions and specifications subject to change without notice in accordance with our policy of continuous product improvement.



For U.S. and Canada field service, contact your professional installer or local Bradford White sales representative.

Sales 800-523-2931 • Fax 215-641-1670 / Technical Support 800-334-3393 • Fax 269-795-1089 • Warranty 800-531-2111 • Fax 269-795-1089 • International: Telephone 215-641-9400 • Telefax 215-641-9750 / www.bradfordwhite.com

BRADFORD WHITE-CANADA\* INC. Sales / Technical Support 866-690-0961 / 905-238-0100 • Fax 905-238-0105 / www.bradfordwhite.com

## Built to be the Best™

©2017, Bradford White Corporation. All rights reserved.

1201-A-0817 Printed in U.S.A.