B3198H - Hinged Extension Split Pipe Clamp

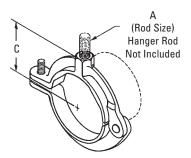
Size Range: 3/8" (10mm) to 3" (80mm) pipe

Material: Malleable Iron

Function: Designed for suspending non-insulated pipe horizontally or vertically. Approvals: Conforms to Federal Specification WW-H-171E & A-A-1192A, Type 25 and Manufacturers Standardization Society ANSI/MSS SP-69 & SP-58, Type 12.

Standard Finish: Plain or Electro-Galvanized

Order By: Part number and finish.



	Pipe Size		Rod Size	C		Desig	Design Load		Approx. Wt./100	
Part No.	in.	(mm)	Α	in.	(mm)	Lbs.	(kN)	Lbs.	(kg)	
B3198H- ³ /8	3/8"	(10)	³ /8"-16	31/32"	(24.6)	180	(.80)	9	(4.1)	
B3198H- ¹ /2	1/2"	(15)	³ /8"-16	1 ¹ /16"	(27.0)	180	(.80)	12	(5.4)	
B3198H - ³ /4	3/4"	(20)	³ /8"-16	17/32"	(30.9)	180	(.80)	12	(5.4)	
B3198H-1	1"	(25)	³ /8"-16	1 ¹¹ /32"	(34.1)	180	(.80)	13	(5.9)	
B3198H-1 ¹ /4	1 ¹ /4"	(32)	³ /8"-16	1 ¹⁹ /32"	(39.7)	180	(.80)	18	(8.1)	
B3198H-1 ¹ /2	1 ¹ /2"	(40)	³ /8"-16	1 ²³ /32"	(43.6)	180	(.80)	21	(9.5)	
B3198H-2	2"	(50)	³ /8"-16	2"	(50.8)	180	(.80)	44	(19.9)	
B3198H-2 ¹ /2	2 ¹ /2"	(65)	¹ /2"-13	2 ¹¹ /32"	(59.5)	300	(1.33)	73	(33.1)	
B3198H-3	3"	(80)	¹ /2"-13	2 ²³ /32"	(69.0)	300	(1.33)	95	(43.1)	
B3198H-3	3"	(80)	¹ /2"-13	2 ²³ /32"	(69.0)	300	(1.33)	95	(43.1)	



B3198R - Extension Split Pipe Clamp

Size Range: 3/8" (10mm) to 4" (100mm) pipe

Material: Malleable Iron

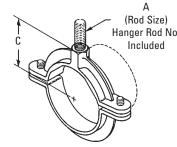
Function: Designed for suspending non-insulated pipe horizontally or vertically.

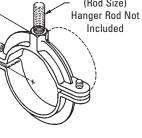
Approvals: Conforms to Federal Specification WW-H-171E & A-A-1192A, Type 25 and Manufacturers Standardization Society ANSI/MSS SP-69 & SP-58, Type 12.

Standard Finish: Plain or Electro-Galvanized. Contact customer service for alternative finishes and materials.

Order By: Part number and finish.

	Pipe	Size	Rod Thread Size	(;	Design l	.oad	Approx. Wt./100
Part No.	in.	(mm)	Α	in.	(mm)	Lbs.	kN)	Lbs. (kg)
B3198R- ³ /8	3/8"	(10)	³ /8"-16	31/32"	(24.6)	180 (.80)	12 (5.4)
B3198R- ¹ /2	1/2"	(15)	³ /8"-16	1 ¹ /16"	(27.0)	180 (.80)	16 (7.2)
B3198R - ³ /4	3/4"	(20)	³ /8"-16	17/32"	(30.9)	180 (.80)	18 (8.1)
B3198R-1	1"	(25)	³ /8"-16	1 ¹¹ /32"	(34.1)	180 (.80)	24 (10.9)
B3198R-1 ¹ /4	1 ¹ /4"	(32)	³ /8"-16	1 ¹⁹ /32"	(39.7)	180 (.80)	29 (13.1)
B3198R-1 ¹ /2	1 ¹ /2"	(40)	³ /8"-16	1 ²³ /32"	(43.6)	180 (.80)	32 (14.5)
B3198R-2	2"	(50)	³ /8"-16	2"	(50.8)	180 (.80)	39 (17.7)
B3198R-2 ¹ /2	2 ¹ /2"	(65)	¹ /2"-13	2 ¹¹ /32"	(59.5)	300 (1.33)	115 (52.1)
B3198R-3	3"	(80)	¹ /2"-13	2 ²³ /32"	(69.0)	300 (1.33)	140 (63.5)
B3198R-4	4"	(100)	¹ /2"-13	3 ¹¹ /32"	(84.9)	300 (1.33)	160 (72.6)





[>]ipe Hangers



All dimensions in charts and on drawings are in inches. Dimensions shown in parentheses are in millimeters unless otherwise specified.