Project	Catalog #	Туре	
Prepared by	Notes	Date	



HALO

LT56

5" & 6" Hi-Lumen All Purpose LED Retrofit Trim 700 Lumen Series 90 CRI

Typical Applications

Residential

Interactive Menu

- Order Information page 2
- Product Specifications page 4
- Photometric Data page 3
- Energy & Performance Data page 5
- Product Warranty

Product Certification













Refer to ENERGY STAR® Certified Products List.
Can be used to comply with California Title 24 High Efficacy requirements.
Certified to California Appliance Efficiency Database under JAB.
NOTE: Due to 170 changes as of July 1* 2019 consult factory for current catalog number and availability for 120 compilant products.

Product Features



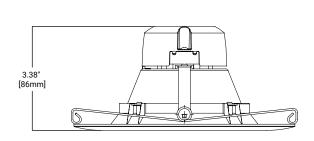


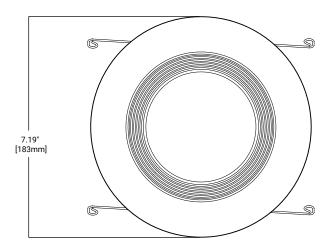


Top Product Features

- · ENERGY STAR® certified
- · 2700K, 3000K, 3500K, 4000K, 5000K, 90CRI
- · Retrofits existing 5" or 6" housings with screwbase adapter included
- · Dead Front construction
- Dimmable down to 10%

Dimensional and Mounting Details







Order Information

SAMPLE ORDER NUMBER: LT560WH6930R

A complete luminaire consists of a housing and a LED integrated trim, order separately.

Module	Finish	Lumens	CRI/CCT	Packaging	T20 Compliant
Module	Finish	Lumens	CRI/CCT	Accessories	
LT560 = 5" and 6" integrated LED trim	WH = matte white	6 = 600 lumen series (nominal)	927 = 90 CRI (minimum), 2700K CCT 930 = 90 CRI (minimum), 3000K CCT 935 = 90 CRI (minimum), 3500K CCT 940 = 90 CRI (minimum), 4000K CCT 950 = 90 CRI (minimum), 5000K CCT	R = Recyclable	-CA = California

Accessories

HE26LED = Replacement medium base (E26) screw base adapter (one included with unit)

Housing Compatibility

Compatible Halo LED Housings with LED Luminaire Connector (high-efficacy compliant – Title 24)

Halo LED

H550ICAT = 5" LED, Insulated Ceiling, Air-Tite, New Construction Housing H550RICAT = 5" LED, Insulated Ceiling, Air-Tite, Remodel Housing

H750ICAT = 6" LED, Insulated Ceiling, Air-Tite, New Construction Housing H750RICAT = 6" LED, Insulated Ceiling, Air-Tite, Remodel Housing H750T = 6" LED, Non-IC, Air-Tite, New Construction Housing

H750TCP = 6" LED, Non-IC, New Construction/Remodel Chicago Plenum Housing
H2750ICAT = 6" LED, Shallow, Insulated Ceiling, Air-Tite, New Construction (use with 691X, 694X, 696X trims only H2750RICAT = 6" LED, Shallow, Insulated Ceiling, Air-Tite, Remodel (use with 691X, 694X, 696X trims only)

Housing Compatibility

Halo LED Retrofit Enclosures
ML7BXRFK = 6" Retrofit Enclosure, Non-IC, BX Whip
ML7E26RFK = 6" Retrofit Enclosure, Non-IC, E26 Screw base Interface

Housing Compatibility

Halo LED Retrofit Enclosures
H5ICAT = 5" Insulated Ceiling, Air-Tite New Construction Housing
H5ICATNB = 5" Insulated Ceiling, Air-Tite New Construction Housing, No Socket Bracket
H5RICAT = 5" Insulated Ceiling, Air-Tite Remodel Housing

HSTT = 5" Non-IC, New Construction Housing
HSTMB = 5" Non-IC, New Construction Housing, No Socket Bracke
HSRT = 5"Non-IC, Remodel Housing
HSTM = 5" Hi-Lumen All Purpose LED Retrofit Trim

H2SICAT = 5' Shallow, Insulated Ceiling, Air-Tite New Construction
H2SICATMB = 5' Shallow, Insulated Ceiling, Air-Tite New Construction, No Socket Bracket
ESICAT = 5' Insulated Ceiling, Air-Tite New Construction Housing
ESICATMB = 5' Insulated Ceiling, Air-Tite New Construction Housing, No Socket Bracket
ESICATMB = 5' Insulated Ceiling, Air-Tite New Construction Housing, No Socket Bracket
ESICAT = 5' Insulated Ceiling, Air-Tite Remodel Housing

ESRTAT = 5" Non-IC, Remodel Housing ESTAT = 5" Non-IC, New Construction Housing

ESTATNB = 5" Non-IC, New Construction Housing, No Socket Bracket

H7ICAT = 6" Hi-Lumen All Purpose LED Retrofit Trim HH7RICAT = 6" Hi-Lumen All Purpose LED Retrofit Trim H7ICT = 6" Hi-Lumen All Purpose LED Retrofit Trim H7RICT = 6" Hi-Lumen All Purpose LED Retrofit Trim H7ICATNB = 6" HI-Lumen All Purpose LED Retrofit Trim H7ICTNB = 6" HI-Lumen All Purpose LED Retrofit Trim H7T = 6" HI-Lumen All Purpose LED Retrofit Trim H7RT = 6" HI-Lumen All Purpose LED Retrofit Trim H7RT = 6" Hi-Lumen All Purpose LED Retrofit Trim
H7TNB = 6" Hi-Lumen All Purpose LED Retrofit Trim
H7TCP = 6" Hi-Lumen All Purpose LED Retrofit Trim
H7UICT = 6" Hi-Lumen All Purpose LED Retrofit Trim
H7UICAT = 6" Hi-Lumen All Purpose LED Retrofit Trim
H27ICAT = 6" Hi-Lumen All Purpose LED Retrofit Trim
H27RICAT = 6" Hi-Lumen All Purpose LED Retrofit Trim
HH27RICT = 6" Hi-Lumen All Purpose LED Retrofit Trim
H27T = 6" Hi-Lumen All Purpose LED Retrofit Trim H27T = 6" Hi-Lumen All Purpose LED Retrofit Trim H27RT = 6" Hi-Lumen All Purpose LED Retrofit Trim EZ7ICAT = 6" Hi-Lumen All Purpose LED Retrofit Trim
EZ7RICAT = 6" Hi-Lumen All Purpose LED Retrofit Trim
EZ7RIAT = 6" Hi-Lumen All Purpose LED Retrofit Trim
EZ7TAT = 6" Hi-Lumen All Purpose LED Retrofit Trim E7ICAT = 6" Hi-Lumen All Purpose LED Retrofit Trim
E7ICATNB = 6" Hi-Lumen All Purpose LED Retrofit Trim ETRICAT = 6" Hi-Lumen All Purpose LED Retrofit Trim E7RTAT = 6" Hi-Lumen All Purpose LED Retrofit Trim E7TAT = 6" Hi-Lumen All Purpose LED Retrofit Trim E7TATNB = 6" Hi-Lumen All Purpose LED Retrofit Trim



HALO

Order Information Continued

Housing Compatibility

npatible All-Pro Incandescent E26 Screwbase Housings EI500AT = 5" All-Pro Hi-Lumen All Purpose LED Retrofit Trim
EI500RAT = 5" All-Pro Hi-Lumen All Purpose LED Retrofit Trim

ET500 = 5" All-Pro Hi-Lumen All Purpose LED Retrofit Trim ET500R = 5" All-Pro Hi-Lumen All Purpose LED Retrofit Trim

EI700AT = 6" All-Pro Hi-Lumen All Purpose LED Retrofit Trim EITOORAT = 6 'All-Pro Hi-Lumen All Purpose LED Retrofit Trim EITOO = 6' All-Pro Hi-Lumen All Purpose LED Retrofit Trim EITOOR = 6' All-Pro Hi-Lumen All Purpose LED Retrofit Trim EITOOATNB = 6' All-Pro Hi-Lumen All Purpose LED Retrofit Trim EI700NB = 6" All-Pro Hi-Lumen All Purpose LED Retrofit Trim EI700U = 6" All-Pro Hi-Lumen All Purpose LED Retrofit Trim EI700UAT = 6" All-Pro Hi-Lumen All Purpose LED Retrofit Trim ET700 = 6" All-Pro Hi-Lumen All Purpose LED Retrofit Trim ET700R = 6" All-Pro Hi-Lumen All Purpose LED Retrofit Trim EI2700AT = 6" All-Pro Hi-Lumen All Purpose LED Retrofit Trim E12700 = 6" All-Pro Hi-Lumen All Purpose LED Retrofit Trim E12700R = 6" All-Pro Hi-Lumen All Purpose LED Retrofit Trim ET2700 = 6" All-Pro Hi-Lumen All Purpose LED Retrofit Trim ET2700R = 6" All-Pro Hi-Lumen All Purpose LED Retrofit Trim

LT56 Series LED Retrofit is UL Classified for retrofit in the following 5/6" recessed housings:
The LT Series LED light module - trim combination is cULus Listed or UL Classified for use with any 5"/6" diameter recessed housing constructed of steel or aluminum with an internal volume that exceeds 107.9 in3 in addition to those noted above.

Product Specifications

LT560WH6927R - 90 CRI

PRODUCT SPECIFICATIONS 720 Lumens 9.5 Lumens Per Watt (Efficacy) 75.79 Color Accuracy (CRI) 91 **Light Color (CCT)** 2700K


LT560WH6930R - 90 CRI




LT560WH6935R - 90 CRI



LT560WH6940R - 90 CRI



LT560WH6950R - 90 CRI



Photometric Data

LT56 Photometric*

	LT560WH6930R		
Luminaire lumens		750	
Input watts		9.5	
LER (LPW)		79	
	0-180	1.21	
Spacing Criteria	90-270	1.21	
	Diagonal	1.27	
Beam angle (degrees)		93.3	
Field angle	Field angle (degrees)		
Zonal lumen	Lumens	% Lumens	
0-30	253	36.3	
0-40	405	58.0	
0-60	632	90.6	
0-90	698	100.0	
		1	

* Tested in accordance with IES LM63. Field results may vary.


HALO LT56

Product Specifications


LT560WH6927R-CA - 91 CRI



LT560WH6930R-CA - 91 CRI



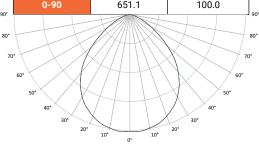
LT560WH6950R-CA - 92 CRI



Photometric Data

LT56-CA Photometric*

LT560WH6930R-CA			
Luminaire lumens		746.6	
Input watts		7.8	
LER (LPW)		95.7	
Spacing Criteria	0-180	1.21	
	90-270	1.21	
	Diagonal	1.27	
Beam angle (degrees)		93.3	
Field angle (degrees)		137.9	
Zonal lumen	Lumens	% Lumens	
0-30	241.6	37.1	
0-40	381.5	58.6	
0-60	585.3	89.9	
0-90	651.1	100.0	



^{*} Tested in accordance with IES LM63. Field results may vary.

HALO

Specification Features

- LED module consists of LED array, optical assembly, driver and baffle style self-flanged trim
- Achieving L70 at 35,000 hours in IC and non-IC applications

Gaskets

· Closed cell gasket achieves restrictive airflow requirements without additional caulking

LED Array

- A plurality of low power LEDs provide a uniform source with high efficiency and long life
- Available in 90 CRI minimum, R9 greater than 50 and color accuracy within 4 SDCM provide color accuracy and uniformity
- Available in 2700, 3000, 3500, 4000 and 5000K CCT color temperatures

Optical Assembly

- Optical assembly provides wide distribution useful for general and task lighting
- Diffuse injection molded lens with contoured profile provides uniformity and a familiar lamp like appearance
- Meets ENERGY STAR® color angular uniformity requirements

Driver

- · Integral 120V 60 Hz constant current driver provides high efficiency operation
- Continuous, flicker-free dimming from 100% to 10% with select leading or trailing edge 120V phase cut dimmers - consult dimming guide for more information
- Consult dimmer manufacturer for compatibility and conditions of use
- Inline electrical quick connect and E26 adapter (provided) provides mains connection

Retention

· Preinstalled torsion springs hold module securely to the housing

- · One-piece step baffle and self-flanged trim ring provides lens regression and reduces light leaks
- Injection molded plastic construction is impact resistant and non-corrosive
- Non-conductive construction meets most local code 'dead front' requirements

Compliance

- · cULus listed for use with Halo housings, classified for use with other's housings, see instruction sheet for conditions of acceptability
- · Wet location listed
- · Airtight per ASTM-E283
- Suitable for use in clothes closets when installed in accordance with the NEC 410.16 spacing requirements
- EMI/RFI emissions per FCC 47CFR Part 15 consumer limits
- Contains no mercury or lead and RoHS compliant
- Photometric testing in accordance with IES LM-
- Lumen maintenance projections in accordance with IES LM-80-08 and TM-21-11
- Can be used for State of California Title 24 high efficacy luminaire compliance, reference the California Energy Commission Title 20 Appliance Efficiency Database for current listings
- ENERGY STAR® listed, reference database for current listings
- · Meets State of California voluntary lamp standards

Warranty

· Five year limited warranty, consult website for www.eaton.com/lighting/legal

Energy Data

Lumens	600 Series	
Input Voltage	120V	
Input Current	0.089 (mA)	
Input Power	10.4 (W)	
Efficiency	Up to 73 (LPW)	
Inrush (A)		
THD: ≤ 24%		
PF: ≥ 0.90		
T Ambient -30 - +40°C		
Sound Rating ≤ 23dba		

www.eaton.com/lighting