John Guest[®] The Push-fit People

Fluid System Products



- **INCLUDES NEW**
 - Fittings
 - Valves
 - Service Kits

USA Catalog March 2015

JG John Guest®

World Connections 📕 🕯 🖉 🖉 🖉

The John Guest Group has a long established reputation as a world leading manufacturer of push-in fittings, tube and other fluid control products. A reputation built on producing consistently high quality products with an ongoing commitment to value engineering and product development.



Quality Manufacture

Both design and manufacture are carried out in John Guest's modern, purpose-built facilities in the United Kingdom.

Maintaining control over the entire process - from initial tool design and tool-making to final assembly and testing - ensures that only products of the highest quality are produced.

It is this commitment to quality that has resulted in the Company receiving prestigious awards from many of the world's leading testing and approvals organizations.

John Guest is a preferred supplier to many international companies.













FLUID SYSTEM PRODUCTS



John Guest's Standard line of Push-In Fittings, Shut-off Valves, and Polyethylene Tubing has been designed for use with a wide range of industrial water treatment applications involving Water Purification, Reverse Osmosis, Ice Makers, Beverage Dispensing, Vending & OCS, R.V. and Marine, Car Washing Systems and many more.

The fittings are simple to use and require no tools to make reliable, leak-free connections.

Standard Push-In Fittings, Shut-Off Valves, and Polyethylene Tubing are produced from FDA compliant materials and are listed with NSF International Standards 51 and 61.

JG John Guest[®] CONTENTS:

POLYPROPYLENE FITTINGS	р5-6	INCH ACETAL SHUT-OFF VALVES CHECK VALVES	p21
SERVICE AND REPAIR KITS	p7	ACETAL SHUT-OFF AND BY-PASS VALVES	p21
BLACK POLYPROPYLENE FITTINGS & VALVES	DE CARTE	BRASS FITTINGS/ METRIC TO INCH FITTING	p22
ACETAL FITTINGS	p9-12	LLDPE TUBE	023-24 000
WHITE ACETAL FITTINGS	p13	ACCESSORIES	_{p25}
SUPERSEAL FITTINGS	p14	PLASTIC HALF CARTRIDGES METAL HALF CARTRIDGES	p26-29
METRIC POLYPROPYLENE FITTINGS	ρ15 Γ	PI TO PP CROSS REFERENCE CHART	<i>,30</i> JC [®]
METRIC/INCH ACETAL FITTIN	NGS p16-18	TECHNICAL SPECIFICATIONS (PI, SI, SM AND PM)	
ICE MAKER/WATER SUPPLY	KIT _{p19}	WHITE CTS JG TWIST & LOCK® FIT LEAD FREE BRASS FITTINGS FEMALE SWIVEL ELBOW	TINGS p32-33
INCH POLYPROPYLENE ANC STOP ADAPTER VALVES	GLE	BLACK CTS JG TWIST & LOCK FITTINGS AND SHUT-OFF VALVES	р34
INCH POLYPROPYLENE ANC STOP ADAPTER VALVES	GLE	FLEXI HOSES	_{p35}
INCH POLYPROPYLENE SHUT-OFF VALVES	₽20	CTS TECHNICAL CHECKLIST (PEI, PSEI)	,36 JG ®
ACETAL ANGLE STOP VALVI	ES _{p21}	TERMS AND CONDITIONS	₽37-38 JG ®

How to make a Standard Connection

MAKING A GOOD CONNECTION:

To make a connection, the tube is simply pushed in by hand; the unique patented John Guest collet locking system then holds the tube firmly in place without deforming it or restricting flow.



Stainless Steel teeth grip the pipe.

CUT THE TUBE SQUARE



Cut the tube square and remove burrs and sharp edges. Ensure that the outside diameter is free from score marks. For soft or thin-walled plastic tubing we recommend the use of a tube insert.

PUSH UP TO TUBE STOP



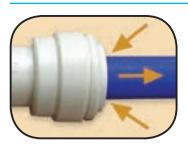
Push the tube into the fitting and up to the tube stop.

PULL TO CHECK SECURE



Pull on the tube to check that it is secure. Test the system before use.

TO DISCONNECT Push in collet and remove tube



To disconnect, ensure that the system is depressurized, push the collet square against the fitting. With the collet held in this position the tube can be removed.

JG John Guest[®]



Inch Polypropylene Fittings

The PP Range of inch-size push-in fittings is offered for tube sizes 1/4" O.D. to 1/2" O.D. The fittings are manufactured in white polypropylene with food grade EPDM O-rings. They have been developed to satisfy the filtered pure water market and wide range of applications.

The PP Range is NOT suitable for compressed air applications. For these situations we recommend the PI Range on pages 9-12.

Working Pressures and Temperatures

Water	Max.	150 psi at 70°F	(Max. 10 Bar at 20°C)
	Max.	60 psi at 140°F	(Max. 4 Bar at 60°C)
	Min.	33°F/1°C	

Detailed technical information is shown on page 30.

Prices are subject to change without notice.

MALE CONNECTOR NPTF THREAD

PART NO. TUBE THREAD BAG BOX OD NPTF OTY OTY PP010821W 1/4 - 1/8 10 500 PP010822W 1/4 - 1/4 10 400 PP010823W 1/4 - 3/8 10 400 PP011222W 3/8 - 1/4 250 10 PP011223W 3/8 -3/8 10 250 PP011224W 3/8 - 1/2 10 250 PP011623W 1/2 - 3/8 10 150 PP011624W 1/2 - 1/2 10 150

UNION TEE

	1		
PART NO.	TUBE OD	BAG QTY	BOX QTY
PP0208W PPM0208W	1/4 5/16	10 10	300 200
PP0212W PP0216W	3/8 1/2	10 10 10	100 80
Blue Collet PP0208W-B	1/4	10	300

UNION ELBOW

50		•	
PART NO.	TUBE	BAG	BOX
	OD	QTY	QTY
PP0308W	1/4	10	400
PPM0308W	5/16	10	300
PP0312W	3/8	10	200
PP0316W	1/2	10	100
Blue Collet PP0308W-B	1/4	10	400

UNION CONNECTOR



STEM AD	APTER	NP.	TF THRE	EAD
	0			
PART NO.	STEM THREAD OD NPTF			

PP050821W	1/4	x	1/8	10	500
PP050822W	1/4	х	1/4	10	500
PP051222W	3/8	х	1/4	10	300
PP051223W	3/8	х	3/8	10	200
PP051623W	1/2	х	3/8	10	250
PP051624W	1/2	х	1/2	10	200

REDUCER

	6			
PART NO.	STEM	TUBE	BAG	BOX
	OD	OD	QTY	QTY
PP061208W	3/8 -	1/4	10	400
	3/8 -	5/16	10	400
PP061612W	1/2 -		10	200
PP062008W	5/8 -		10	200
PP062012W	5/8 -		10	200
PP062016W	5/8 -		10	150



PLUG

6				
PART NO.	STEM OD	BAG QTY	BOX QTY	
PP0808W PPM0808W PP0812W PP0816W	1/4 5/16 3/8 1/2	10 10 10 10	500 500 400 300	

	NPTF THREA		
PART NO.	TUBE THREAD	BAG	BOX
	OD NPTF	QTY	QTY
PP090821W	1/4 x 1/8	10	300
PP090822W	1/4 x 1/4	10	200
PP091222W	3/8 x 1/4	10	100
PP091223W	3/8 x 3/8	10	100

SWIVEL BRANCH TEE

CENTER LEG



SWIVEL MALE RUN TEE NPTF THREAD

9		
PART NO.	TUBE THREAD B	AG BOX
	OD NPTF Q	ΤΥ ΟΤΥ
PP110821W	1/4 x 1/8 1	10 200
PP110822W	1/4 x 1/4 1	10 200
PP111222W	3/8 x 1/4 1	10 100
PP111223W	3/8 x 3/8 1	10 100

BULKHEAD UNION

C	6	6			
PART NO.	TUBE	Mounting	BAG	BOX	
	OD	Hole Dia.	QTY	QTY	
PP1208W PP1212W PP1216W	1/4 3/8 1/2	0.67 0.83 1.06	10 10 5	200 100 50	

Polypropylene Bulkhead Unions are not intended for submerged use.

REDUCING BULKHEAD UNION



not intended for submerged use.

REDUCING UNION CONNECTOR

	0			
PART NO.		BAG QTY		
PP201208W PP201612W		10 10	250 150	

REDUCING ELBOW

8				
PART NO.	TUBE TUBE OD OD	BAG QTY	BOX QTY	
PP211008W PP211208W PP211612W	5/16 - 1/4 3/8 - 1/4 1/2 - 3/8	10 10 10	300 200 150	

PLUG IN ELBOW

8			J	
PART NO.	STEM	TUBE	BAG	вох
	OD	OD	QTY	QTY
PP220808W	1/4	- 1/4	10	500
PPM220808W	5/16	- 5/16	10	400
PP221208W	3/8	- 1/4	10	300
PP221212W	3/8	- 3/8	10	200
PP221616W	1/2	- 1/2	10	150
Blue Collet				
	3/8	0/0	10	200

UNEQUAL TWO WAY DIVIDER



PART NO.	INLET		OUTLET			
PP241208W	3/8	x	1/4	10	200	

TUBE TO HOSE STEM



PPZOIZIZW	3/0 -	3/0	10	400
PP251216W	3/8 -	1/2	10	300
PP251612W	1/2 -	3/8	10	300
PP251616W	1/2 -	1/2	10	250

REDUCING TEE

Q)			
PART NO.	TUBE OD END		 UBE OI BRANCH		
PP3008081 PP3012081				10 10	150 150

PP30120812W	3/8	х	1/4	х	3/8	10 150
PP30121208W	3/8	х	3/8	х	1/4	10 150
PP301612W	1/2	X	1/2	X	3/8	10 50

FIXED TEE ADAPTER



PP641223W 3/8 x 3/8 x 3/8 10 150

FAUCET CONNECTOR UNS THREAD

11 m				
(C	0			
PART NO.	TUBE OD	THREAD UNS	BAG QTY	BOX QTY
PP3208U7W PP3212U7W		/16 - 24 /16 - 24	10 10	400 300
7/16 – 24 UN				
FEMALE	ADAP	TER	NPT	IF THREAI
(
PART NO.	TUBE OD	THREAD NPTF	BAG QTY	
PP450821W PP450822W		x 1/8 x 1/4	10 10	400 200
PP450822W PP451222W		x 1/4 x 1/4	10	200
PP451223W		x 3/8	10	150
FIXED EL	BOW		NPT	F THREAL
	0			
PART NO.	TUBE OD	THREAD NPTF	BAG QTY	BOX QTY
PP480821W PP480822W	1/4 x 1/4 x		10 10	500 400
PP480823W	1/4 x		10	300
PP481222W	3/8 x		10	200
PP481223W	3/8 x	3/8	10	200
THREE W	AY DI	VIDEF	2	
1	2			



STACKABLE TEE CONNECTOR





Service and Repair Kits

The John Guest Serivce and Repair Kit includes various configurations of our most popular fittings in 1/4", 3/8" and 1/2" PP Range. Fittings come in a sturdy and compartmentalized case for ease of storage and transportation.

The PP Range is NOT suitable for compressed air applications. For these situations we recommend the PI Range on pages 9-12.

Working Pressures and Temperatures

Water	Max.	150	psi	at	70°F	(Max.	10	Bar at 20°C)
	Max.	60	psi	at	140°F	(Max.	4	Bar at 60°C)
	Min.	33°	F/1°C	;				

Detailed technical information is shown on page 30. *Prices are subject to change without notice.*







PART NO.

KIT INCLUDES:		
PART NO.	DESCRIPTION	QTY
PP010822W	1/4 X 1/4 MALE CONNECTOR	5
PP011222W	3/8 X 1/4 MALE CONNECTOR	5
PP011223W	3/8 X 3/8 MALE CONNECTOR	5
PP0208W	1/4 TEE	5
PP0212W	3/8 TEE	5
PP0308W	1/4 ELBOW	5
PP0312W	3/8 ELBOW	5
PP0408W	1/4 UNION	5
PP0412W	3/8 UNION	5
PP061208W	3/8 - 1/4 REDUCER	5
PP201208W	3/8 - 1/4 REDUCING UNION	5
PP220808W	1/4 X 1/4 PLUG-IN ELBOW	5
PP221212W	3/8 X 3/8 PLUG-IN ELBOW	5
PP3208U7W	1/4 X 1/4 FEMALE CONNECTOR	5
PP3212U7W	3/8 X 1/4 FEMALE CONNECTOR	5
PP480822W	1/4 X 1/4 NPTF FIXED ELBOW	5
PP481223W	3/8 X 3/8 NPTF FIXED ELBOW	5
PPSV040808WP	1/4 X 1/4 SHUT-OFF VALVE	3
ASVPP1LF	3/8 X 3/8 - 1/4 ANGLE STOP VALVE	2
ASVPP5LF	1/2 X 3/8 - 1/4 ANGLE STOP VALVE	1

PART NO.

KII-ISRKE							
	KIT INCLUD	ES:					
	PART NO.	DESCRIPTION	QTY				
	PP010822E	1/4 x 1/4 NPT MALE CONNECTOR, BLK POLYPRO	5				
	PP010823E	1/4 x 3/8 NPT MALE CONNECTOR, BLK POLYPRO	5				
	PP011222E	3/8 x 1/4 NPT MALE CONNECTOR, BLK POLYPRO	5				
	PP011223E	3/8 x 3/8 NPT MALE CONNECTOR, BLK POLYPRO	5				
	PP0208E	1/4 UNION TEE, BLACK POLYPROPYLENE	5				
	PP0212E	3/8 UNION TEE, BLACK POLYPROPYLENE	5				
	PP0308E	1/4 UNION ELBOW, BLACK POLYPROPYLENE	5				
	PP0312E	3/8 UNION ELBOW, BLACK POLYPROPYLENE	5				
	PP0408E	1/4 UNION CONNECTOR, BLACK POLYPROPYLENE	5				
	PP0412E	3/8 UNION CONNECTOR, BLACK POLYPROPYLENE	5				
	PP050822E	1/4 x 1/4 NPT STEM ADAPTER, BLK POLYPRO	5				
	PP051223E	3/8 x 3/8 NPTF STEM ADAPTER, BLACK	5				
	PP201208E	3/8-1/4 REDUCING UNION CONNECTOR, BLK POLYPRO	5				
	PP201612E	1/2-3/8 REDUCING UNION CONNECTOR, BLK POLYPRO	5				
	PP220808E	1/4 - 1/4 PLUG IN ELBOW, BLACK POLYPROPYLENE	5				
	PP221212E	3/8 - 3/8 PLUG IN ELBOW, BLACK POLYPROPYLENE	5				
	PP450822E	1/4 x 1/4 NPT FEMALE ADAPTER, BLK POLYPRO	5				
	PP480822E	1/4 x 1/4 NPT FIXED ELBOW, BLK POLYPROPYLENE	5				
	PP481222E	3/8 x 1/4 NPT FIXED ELBOW, BLK POLYPROPYLENE	5				
	PP481223E	3/8 x 3/8 NPT FIXED ELBOW, BLK POLYPROPYLENE	5				
	TSNIP	TUBE CUTTER	1				

Inch Polypropylene Fittings

The PP Range of Black Polypropylene Fittings has been developed to satisfy the needs of the Water Purification and Beverage Dispensing Markets. Black Polypropylene Fittings are U.V. stabilized and are ideal for use in Agricultural Spraying, Car Wash Chemical Dispense, Farm Machinery and Dairy Equipment applications.

NPTF THREAD

Detailed technical information is shown on page 31.

Not suitable for compressed air applications.

Prices are subject to change without notice.

MALE CONNECTOR



and the second se					
PART NO.	TUBE OD	THREAD NPTF	BAG QTY	BOX QTY	
PP010821E PP010822E PP010823E	1/4 - 1/4 -	1/4 3/8	10 10 10	500 400 400	
PP011222E PP011223E PP011224E	3/8 -	3/8	10	250 250 250	

UNION TEE

2				
PART NO.	TUBE OD	BAG QTY	BOX QTY	
PP0208E PPM0208E PP0212E	1/4 5/16 3/8	10 10 10	300 200 100	

UNION ELBOW

PART NO.	TUBE	BAG	вох	
	OD	QTY	QTY	
PP0308E PP0312E	1/4 3/8	10 10	400 200	

UNION CONNECTOR

PART NO.	TUBE OD	BAG QTY	BOX QTY	
PP0408E	1/4	10	400	
PPM0408E	5/16	10	300	
PP0412E	3/8	10	200	



NEW

NPTF THREAD

ead ree

PART NO.	STEM OD	THREAD NPTF	BAG QTY	BOX QTY
PP050821E	1/4 •	- 1/8	10	500
PP050822E	1/4 ·	- 1/4	10	500
PP051223E	3/8 ·	- 3/8	10	200

BULKHEAD UNION



PART NO.	TUBE	MOUNTING HOLE	BOX	BOX	
	OD	DIA.	QTY	QTY	
PP1208E	1/4	0.67	10	200	
PP1212E	3/8	0.83	10	100	

REDUCING UNION CONNECTOR



	OD	OD	QTY	QTY	
PP201208E	3/8	- 1/4	10	250	
PP201612E	1/2	- 3/8	10	150	

BOX

PLUG IN ELBOW



T AUTO NOT	OTEM	TODE	DAG	DOA	
	OD	OD	QTY	QTY	
PP220808E	1/4	- 1/4	10	500	
PP221212E	3/8	- 3/8	10	200	

TURE

BAG

POV

TWO WAY DIVIDER



) El	RC

W

NPTF THREAD





STRAIGHT SHUT-OFF VALVE SPEEDFIT TO SPEEDFIT

PART NO.	TUBE	BAG	вох	
	OD	QTY	QTY	
PPSV040808E	1/4	10	200	
PPSV041212E	3/8	10	80	
SHUT-OFF VA	LVE	SP	EEDFIT TO F	EMA



PART NO. COIL BAG BOX OD LENGTH QTY QTY PE-08-BI-025F-E 1/4" 25' 20 1 PE-08-BI-0500F-E 1/4" 500' 2 PE-08-BI-1000F-E 1/4" 1000' -1

John Guest[®] Inch Acetal Fittings



The PI Range of inch-size push-in fittings is offered for tube sizes 5/32" O.D. to 5/8" O.D. The fittings are manufactured in gray acetal copolymer with food grade nitrile O-ring, making them especially suitable for applications involving foodstuff and potable liquids. They are also suitable for air and inert gases and can therefore be used on CO_2 lines, pneumatic applications and vacuum.

Detailed technical information is shown on page 31.

Prices are subject to change without notice.

MALE CONNECTOR NPTF THREAD

9	1				
PART NO.	TUBE OD	Т	HREAD NPTF	BAG QTY	BOX QTY
PM010421S	5/32	x	1/8	10	500
PM010422S	5/32			10	500
PI010621S	3/16	x	1/8	10	500
PI010821S	1/4	х	1/8	10	500
PI010822S	1/4	х	1/4	10	400
PI010823S	1/4	x	3/8	10	300
PM010821S	5/16	x	1/8	10	400
PM010822S	5/16	x	1/4	10	400
PM010823S	5/16	X	3/8	10	300
PI011221S	3/8	X	1/8	10	250
PI011222S	3/8	X	1/4	10	250
PI011223S	3/8	X	3/8	10	250
PI011224S	3/8	X	1/2	10	200
PI011623S	1/2	X	3/8	10	150
PI011624S	1/2	X	1/2	10	150
PI012026S	5/8	X	3/4	10	100

MALE CONNECTOR BSPT THREAD

9	1		
PART NO.	TUBE OD	THREAD BSPT	

PM010401S	5/32	х	1/8	10	500	
PM010402S	5/32	х	1/4	10	500	
PI010601S	3/16	х	1/8	10	500	
PI010602S	3/16	X	1/4	10	500	
PI010801S	1/4	X	1/8	10	500	
PI010802S	1/4	X	1/4	10	400	
PM010801S	5/16	X	1/8	10	400	
PM010802S	5/16	X	1/4	10	400	
PM010803S	5/16	X	3/8	10	300	
PI011202S	3/8	X	1/4	10	250	
PI011203S	3/8	X	3/8	10	250	
PI011603S	1/2	X	3/8	10	150	
PI011604S	1/2	X	1/2	10	150	

MALE CONNECTOR BSPP THREAD

(
PART NO.	TUBE THREAD OD BSPP	BAG QTY	BOX QTY
PI010812S	1/4 x 1/4	10	250
PI011212S	3/8 x 1/4	10	250
PI011213S	3/8 x 3/8	10	250

OD	THREAL BSPP		вох		
OD			BOX		
0/0		QTY	QTY		
	1/8	10	200		
3/8 x	1/4	10	250		
- C.	· · ·				
on 3/8	" x 1/8	".			
	ON	JECT			
	45° F	LARE			
TUBE	TH	IREAD	BAG	BOX	
OD		MFL	QTY	QTY	
1/4	v	1/4			
			10	300	
			10 10	300 500	
5/16	x	5/16	10	500	
5/16 3/8	x x				
5/16 3/8	x x	5/16 1/4	10 10	500 250	
5/16 3/8 3/8	x x x	5/16 1/4 5/16	10 10 10	500 250 250	
5/16 3/8 3/8 3/8	X X X X	5/16 1/4 5/16 3/8	10 10 10 10	500 250 250 300 200	
5/16 3/8 3/8 3/8 3/8 3/8 1/2	X X X X X X	5/16 1/4 5/16 3/8 1/2	10 10 10 10 10 10	500 250 250 300 200	
	specia amfere on 3/8 LE C	special large imfered face on 3/8" x 1/8 LE CONN 45" FI 45" FI	special large seal imfered face ports. on 3/8" x 1/8". LE CONNECT 45" FLARE 45" FLARE TUBE THREAD MFL	special large seal umfered face ports. on 3/8" x 1/8". LE CONNECTOR M 45" FLARE TUBE THREAD BAG	special large seal umfered face ports. on 3/8" x 1/8". LE CONNECTOR MFL THF 45" FLARE TUBE THREAD BAG BOX

MALE CONNECTOR BSPP THREAD

 1/4" (MFL) corresponds to a 7/16-20 UNF

 5/16" (MFL) corresponds to a 1/2-20 UNF

 3/8" (MFL) corresponds to a 5/8-18 UNF

 1/2" (MFL) corresponds to a 3/4-16 UNF

OUTLET ADAPTER BSPP THREAD

BAG BOX

QTY QTY



NC128/I12 3/8 x 1/4 10 200

UNION TEE

9	0			
PART NO.	TUBE	BAG	BOX	
	OD	QTY	QTY	
PM0204S	5/32	10	400	
PM0204S PI0206S	5/32 3/16	10 10	400 400	
PI0206S	3/16	10	400	
PI0206S PI0208S	3/16 1/4	10 10	400 300	



UNION ELBOW

30			
PART NO.	TUBE OD	BAG QTY	BOX QTY
PM0304S	5/32	10	500
PI0306S	3/16	10	500
PI0308S	1/4	10	400
PM0308S	5/16	10	300
PI0312S	3/8	10	200
PI0316S	1/2	10	100
Blue Collet			

UNION CONNECTOR

	0		
PART NO.	TUBE	BAG	BOX
	OD	QTY	QTY
PM0404S	5/32	10	500
PI0406S	3/16	10	500
PI0408S	1/4	10	400
PM0408S	5/16	10	300
PI0412S	3/8	10	200
PI0416S	1/2	10	100

STEM ADAPTER

NPTF THREAD



STEM THREAD BAG BOX OD NPTF QTY QTY

PM050421S	5/32 x	1/8	10	500	
PM050422S	5/32 x	1/4	10	500	
PI050621S	3/16 x	1/8	10	500	
PI050821S	1/4 x	1/8	10	500	
PI050822S	1/4 x	1/4	10	500	
PI050823S	1/4 x	3/8	10	300	
PM050821S	5/16 x	1/8	10	500	
PM050822S	5/16 x	1/4	10	500	
PM050823S	5/16 x	3/8	10	300	
PI051222S	3/8 x	1/4	10	300	
PI051223S	3/8 x	3/8	10	300	
PI051623S	1/2 x	3/8	10	150	
PI051624S	1/2 x	1/2	10	150	

STEM ADAPTER

BSPT THREAD

BSPP THREAD

=				
PART NO.		HREAD	BAG	BOX
	OD	BSPT	QTY	QTY
PI050601S	3/16 x	1/8	10	500
PI050801S	1/4 x	1/8	10	500
PI050802S	1/4 x	1/4	10	500
PM050801S	5/16 x	1/8	10	500
PM050802S	5/16 x	1/4	10	500
PM050803S	5/16 x	3/8	10	300
PI051202S	3/8 x	1/4	10	300
PI051203S	3/8 x	3/8	10	300
PI051603S	1/2 x	3/8	10	200
PI051604S	1/2 x	1/2	10	150

|--|

-(D			
PART NO.	STEM	THREAD	BAG	BOX
	OD	BSPP	QTY	QTY
PM050812S	5/16	x 1/4	10	500
PI051212S	3/8	x 1/4	10	300
PI051213S	3/8	x 3/8	10	300

REDUCER

PART NO. STEM TUBE BAG BOX					
PART NO.	STEM OD	TUBE OD	BAG QTY	BOX QTY	
PI060605S	3/16 -	5/32	10	500	
PI061006S	5/16 -	3/16	10	500	
PI061008S	5/16 -	1/4	10	500	
PI061206S	3/8 -	3/16	10	500	
PI061208S	3/8 -	1/4	10	400	
PI061210S	3/8 -	5/16	10	400	
PI061610S	1/2 -	5/16	10	300	
PI061612S	1/2 -	3/8	10	250	

PLUG

(Como					
PART NO.	STEM	BAG	BOX		
	OD	QTY	QTY		
PM0804S	5/32	10	1000		
PI0806S	3/16	10	1000		
PI0808S	1/4	10	500		
PM0808S	5/16	10	500		
PI0812S	3/8	10	400		
PI0816S	1/2	10	300		

SWIVEL	ELBOW

TUBE

5/32 x 1/4

3/16 x 1/8

1/4 x 1/8

1/4 x 1/4

3/8 x 1/8

3/8 x 1/4

3/8 x 3/8

1/2 x 1/4

1/2 x 3/8

1/2 x 1/2

TUBE THREAD

3/16 x 1/8

1/4 x 1/8

1/4 x 1/4

5/16 x 1/8

5/16 x 1/4

5/16 x 3/8

3/8 x 1/4

3/8 x 3/8

1/2 x 3/8

1/2 x 1/2

SWIVEL BRANCH TEE CENTER LEG

TUBE THREAD BAG BOX

QTY QTY

10 200

10 200

10 200

10 200

10 200

10 100

10 100

10 100

10 100

10 100

10 50

10 50

OD NPTF

5/32 x 1/8

5/32 x 1/4

3/16 x 1/8

1/4 x 1/8

1/4 x 1/4

5/16 x 1/8

5/16 x 1/4

5/16 x 3/8

3/8 x 1/4

3/8 x 3/8

1/2 x 3/8

1/2 x 1/2

John Guest Adaptability Standard Super Speedfit products can be coupled together to form integral

OD

BSPT

OD

PM090421S 5/32 x 1/8

PM090821S 5/16 x 1/8

PM090822S 5/16 x 1/4

PM090823S 5/16 x 3/8

SWIVEL ELBOW

PART NO.

PM090422S

PI090621S

PI090821S

PI090822S

PI091221S

PI091222S

PI091223S

PI091622S

PI091623S

PI091624S

PART NO.

PI090601S

PI090801S

PI090802S

PM090801S

PM090802S

PM090803S

PI091202S

PI091203S

PI091603S

PI091604S

PART NO.

PM100421S

PM100422S

PI100621S

PI100821S

PI100822S

PM100821S

PM100822S

PM100823S

PI101222S

PI101223S

PI101623S

PI101624S

new fittings.

NPTF THREAD

THREAD BAG BOX

10 400

10 300

10 200

10

10 200

10 200

10 200

10 100

10 100

10 50

10 50

BAG BOX

QTY

10 200

10 200

10 200

10 200

10 200

10 100

10 100

10 50

QTY

10 200

10 50

NPTF THREAD

200

10 200

10 200

10 100

BSPT THREAD

OTY OTY

NPTF

IREAD

SWIVEL BRANCH TEE CENTER LEG BSPT THREAD




PART NO.	TUBE TH	READ BAG	BOX	
	OD B	SPT QTY	QTY	
PI100601S	3/16 x	1/8 10	200	
PI100801S	1/4 x	1/8 10	200	
PI100802S	1/4 x	1/4 10	200	
PM100801S	5/16 x	1/8 10	100	
PM100802S	5/16 x	1/4 10	100	
PM100803S	5/16 x 3	3/8 10	100	
PI101202S	3/8 x	1/4 10	100	
PI101203S	3/8 x 3	3/8 10	100	
PI101603S	1/2 x 3	3/8 5	50	
PI101604S	1/2 x	1/2 5	50	

SWIVEL MALE RUN TEE NPTF THREAD

6	(Alant)		
PART NO.	TUBE THREAD	BAG	BOX
	OD NPTF	QTY	QTY
PM110421S	5/32 x 1/8	10	400
PM110422S	5/32 x 1/4	10	400
PI110621S	3/16 x 1/8	10	200
PI110821S	1/4 x 1/8	10	200
PI110822S	1/4 x 1/4	10	200
PM110821S	5/16 x 1/8	10	100
PM110822S	5/16 x 1/4	10	100
PM110823S	5/16 x 3/8	10	100
PI111222S	3/8 x 1/4	10	100
PI111223S	3/8 x 3/8	10	100
PI111623S	1/2 x 3/8	10	50
PI111624S	1/2 x 1/2	10	50

SWIVEL MALE RUN TEE BSPT THREAD

6					
PART NO.	TUBE OD	THREAD BSPT	BAG QTY	BOX QTY	
PI110601S	3/16	x 1/8	10	200	
PI110801S	1/4	x 1/8	10	200	
PI110802S	1/4	x 1/4	10	200	
PM110801S	5/16	x 1/8	10	100	
PM110802S	5/16	x 1/4	10	100	
PM110803S	5/16	x 3/8	10	100	
PI111202S	3/8	x 1/4	10	100	
PI111203S	3/8	x 3/8	10	100	
PI111603S	1/2	x 3/8	5	50	
PI111604S	1/2	x 1/2	5	50	



jgusa.orders@johnguest.com



BULKHEAD UNION

C	I				
PART NO.		MOUNTING HOLE	BAG	BOX	
	OD	DIA. (INCH)	QTY	QTY	
PM1204S	5/32	0.67	10	200	
PM1204S PI1206S	5/32 3/16	0.67 0.67	10 10	200 200	
PI1206S	3/16	0.67	10	200	
PI1206S PI1208S	3/16 1/4	0.67 0.67	10 10	200 200	

REDUCING BULKHEAD UNION

C	0	MOUNTING	
PART NO.	TUBE TUBE	HOLE DIA. BA	G BOX
	OD OD	(INCH) QT	Υ QTY
NC392-02			00 5,000
PI121208S	3/8 - 1/4	0.83 10	0 200
Bulk Pace	ked		

ENLARGER



REDUCING UNION CONNECTOR

	((0		
	PART NO.	TUBE	TUBE	BAG	BOX
		OD	OD	QTY	QTY
	PI200806S	1/4 -	3/16	10	200
	PM200804S	5/16 -	5/32	10	300
	PI201006S	5/16 -	3/16	10	200
	PI201008S	5/16 -	1/4	10	200
	PI201206S	3/8 -	3/16	10	200
	PI201208S	3/8 -	1/4	10	200
	PI201210S	3/8 -	5/16	10	200
W	PI201608S	1/2 -	1/4	10	200
	PI201610S	1/2 -	5/16	10	100
	PI201612S	1/2 -	3/8	10	100

REDUCING ELBOW

PART NO. TUBE TUBE BAG BOX OD OD QTY QTY
PM210804S 5/16 - 5/32 10 300 Pl211006S 5/16 - 3/16 10 200 Pl211008S 5/16 - 1/4 10 200
PI211206S3/8- 3/1610200PI211208S3/8- 1/410200
PI211210S 3/8 - 5/16 10 200 PI211610S 1/2 - 5/16 10 100 PI211612S 1/2 - 3/8 10 100

PLUG IN ELBOW

5				
PART NO.	STEM TUBE	BAG	BOX	
	OD OD	QTY	QTY	
PM220404S	5/32 - 5/32	10	500	
PI220606S	3/16 - 3/16	10	500	
PI220808S	1/4 - 1/4	10	500	
PM220808S	5/16 - 5/16	10	400	
PI221206S	3/8 - 3/16	10	300	
PI221208S	3/8 - 1/4	10	300	
PI221210S	3/8 - 5/16	10	200	
PI221212S	3/8 - 3/8	10	200	
PI221616S	1/2 - 1/2	10	100	

TWO-WAY DIVIDER



UNEQUAL TWO-WAY DIVIDER



TUBE TO HOSE STEM

PART NO.	STEM HOSE	BAG	BOX
	OD ID	QTY	QTY
PI250806S	1/4 - 3/16	10	500
PI250808S	1/4 - 1/4	10	500
PI250810S	1/4 - 5/16	10	500
PI251006S	5/16 - 3/16	10	500
PI251008S	5/16 - 1/4	10	500
PM250808S	5/16 - 5/16	10	500
PI251012S	5/16 - 3/8	10	400
PI251208S	3/8 - 1/4	10	400
PI251210S	3/8 - 5/16	10	400
PI251212S	3/8 - 3/8	10	400
PI251216S	3/8 - 1/2	10	300
PI251612S	1/2 - 3/8	10	300
PI251616S	1/2 - 1/2	10	200

TUBE TO HOSE STEM LONG VERSION

	6				
PART NO.	STEM	HOSE	BAG	BOX	
	OD	ID	QTY	QTY	
PI251012SL				400	
PI251212SL	3/8	- 3/8	10	400	

TUBE TO HOSE ELBOW

PART NO.	STEM	HOSE	BAG	BOX	
	OD	ID	QTY	QTY	
PI290808S	1/4 -	1/4	10	500	
PI290810S	1/4 -	5/16	10	500	
PI291008S	5/16 -	1/4	10	500	
PM290808S	5/16 -	5/16	10	500	
PI291208S	2/0	1/4	10	400	
	J/O •	1/4	10	400	

REDUCING TEE

	6				
PART NO.	TUBE O	D TUBE OD	BAG	BOX	
	ENDS	BRANCH	QTY	QTY	
PI301208 PI301612			10 10	150 50	



FAUCET CONNECTOR BSPP THREAD

				K	
PART NO.	TUBE OD		THREAD BSPP	BAG QTY	BOX QTY
CI320814S	1/4	x	1/2	10	150
CI320816S	1/4	x	3/4	10	150
CI321214S	3/8	x	1/2	10	100
CI321216S	3/8	x	3/4	10	100
Not suitable	e for ai	r			

FEMALE	CON	N	ECTO	R в	SP THR	EAC
PART NO.	TUBE	x	THREAD BSP	BAG QTY		
CI320816FS	1/4	x	3/4	150	150	
CI321216FS	3/8	x	3/4	100	100	

Not suitable for air

FAUCET CONNECTOR UNS THREAD

0	0		
PART NO.	TUBE OD	BAG BOX QTY QTY	

CI3208U7S 1/4 x 7/16 - 24 10 250 CI3210U7S 5/16 x 7/16 - 24 10 300 CI3212U7S 3/8 x 7/16 - 24 10 200 Not suitable for air

7/16 - 24 UNS = 1/4 Compression Threads

FEMALE CONNECTOR NPTF THREAD

(r I	·' ''		•
PART NO.	TUBE OD	THREAD NPTF			
PI450822S PI451222S		x 1/4 x 1/4	10 10	400 250	

FEMALE CONNECTOR UN THREAD

50		i. L		• •
PART NO.	TUBE	THREAD	BAG	BOX
	OD	UN	QTY	QTY
PM4508C5S	5/16 x	1/2 - 16	10	200
DIACTOOCO	0/0	1/0 10	40	000

FINI4506055	J/10 X	1/2 - 10	10 200	
PI4512C5S	3/8 x	1/2 - 16	10 200	
PI4516C5S	1/2 x	1/2 - 16	10 200	

FEMALE FLARE CONNECTOR FFL THREAD



FINI4300F43	5/10	×	1/4	10	300	
PI4512F4S	3/8	х	1/4	10	250	
PI4512F6S	3/8	X	3/8	10	200	

1/4 (FFL) corresponds to a 7/16 - 20 UNF 3/8 (FFL) corresponds to a 5/8 - 18 UNF

FEMALE CONNECTOR	BSPP THREAD - CONE END



PI451014CS	5/16	Х	1/2	10	150	
PI451015CS	5/16	х	5/8	10	150	
PI451214CS	3/8	х	1/2	10	150	
PI451215CS	3/8	х	5/8	10	100	
PI451614CS	1/2	х	1/2	10	150	
PI451616CS	1/2	х	3/4	10	100	

FEMALE CONNECTOR BSPP THREAD -FLAT END



END STOP

PI451613S

PI451615FS

PART NO.	TUBE	BAG	BOX	
	OD	QTY	QTY	
PI4608S	1/4	10	500	
PI4612S	3/8	10	500	

1/2 x 3/8

1/2 x 5/8

10 150

10 150

CROSS



FIXED ELBOW NPTF THREAD

TUBE THREAD	BAG	BOX
OD NPTF	QTY	QTY
1/4 x 1/8	10	500
1/4 x 1/4	10	400
1/4 x 3/8	10	300
5/16 x 1/4	10	300
5/16 x 3/8	10	300
3/8 x 1/4	10	200
3/8 x 3/8	10	200
5/8 x 1/2	10	100
	OD NPTF 1/4 x 1/8 1/4 x 1/4 1/4 x 3/8 5/16 x 1/4 5/16 x 3/8 3/8 x 1/4 3/8 x 1/4	OD NPTF QTY 1/4 x 1/8 10 1/4 x 1/4 10 1/4 x 3/8 10 5/16 x 1/4 10 5/16 x 1/4 10 5/16 x 3/8 10 3/8 x 1/4 10 3/8 x 1/4 10 3/8 x 3/8 10

THREE WAY DIVIDER



DIS	PE	INS	ING	VAL	VE	EL	BO	W

10 40

PI491616S 1/2 - 1/2

9	0			
PART NO.	TUBE	STEM	BAG	вох
	OD	OD	QTY	QTY
NC356-02	3/8	- 3/8	10	250

DISPENSING VALVE STEM

	((
PART NO.	STEM OD	BAG QTY		
NC730-02	3/8	10	500	

OFFSET CONNECTOR

1					
PART NO.	TUBE OD		BAG QTY		
NC641	1/2 -	5/16	10	200	
U-BEND					



The U-Bend is offered for 1/2 inch OD tube sizes. Existing 1/2 inch ID lines can be accommodated by using a standard Tube to Hose Stem.

J John Guest®



Inch Acetal Fittings (White)

The CI Range of inch-size fittings is offered for tube sizes 1/4" O.D. and 3/8" O.D. The fittings are manufactured in white acetal, with a food grade EPDM O-ring. They have been developed for the water industry but are equally suitable for other potable liquids. They are also recommended for intermittent hot water applications.

Selected items are available with red or blue collets.

The CI Range is NOT suitable for compressed air applications. For these situations we recommend the PI Range on pages 9 - 12.

MALE CONNECTOR NPTF THREAD

PART NO.	TUBE THREAD	BAG	вох
	OD NPTF	QTY	QTY
CI010821W	1/4 x 1/8	10	500
CI010822W	1/4 x 1/4	10	400
010823W	1/4 x 3/8	10	300
011222W	3/8 x 1/4	10	250

			0
PART NO.	TUBE OD	BAG QTY	BOX QTY
CI0208W CI0212W	1/4 3/8	10 10	300 100
Blue Collet CI0208WB	1/4	10	300
UNION E	LBOW	/	

9			•	~
PART NO.	TUBE OD	BAG QTY	BOX QTY	
CI0308W CI0312W Blue Collet	1/4 3/8	10 10	400 200	

10

10

200

200

UNION CONNECTOR

3/8

CI0312WB

Red Collet CI0312WR 3/8



-(0		
PART NO.	STEM THREAD	BAG	BOX
	OD NPTF	QTY	QTY
CI050821W	1/4 x 1/8	10	500
CI050822W	1/4 x 1/4	10	500
CI051222W	3/8 x 1/4	10	300
CI051223W	3/8 x 3/8	10	300

Working Pressures and Temperatures

Water Max. 150 psi at 70°F (Max. 10 bar at 20°C) Max. 100 psi at 150°F (Max. 7 bar at 65°C) Min. 33°F/1°C

Detailed technical information is shown on page 31.

Prices are subject to change without notice.

REDUCER

	(
PART NO.	STEM	TUBE	BAG	вох
	OD	OD	QTY	QTY
CI061208W	3/8 -	1/4	10	400

BULKHEAD UNION




REDUCING ELBOW

CI211206W	3/8 -	3/16	10	200	
PART NO.	TUBE OD	TUBE OD	BAG QTY	BOX QTY	
100					

FEMALE ADAPTER NPTF THREAD



PLUG IN ELBOW



BARB CONNECTOR SUPERSEAL X BARB

6					
PART NO.	SUPERSEAL OD	HOSE ID	BAG QTY	BOX QTY	
CI270808W	/ 1/4 -	1/4	10	300	

TUBE TO HOSE ELBOW

	1					
PART NO.	STEM OD		HOSE ID	BAG QTY	BOX QTY	
CI291208W	3/8	-	1/4	10	400	
FIXED EL	BOW			NPTF 1	HREAD	

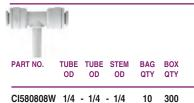
KED ELBOW

PART NO.	TUBE THREAD OD NPTF	BAG QTY	BOX QTY	
CI480821W	1/4 x 1/8	10	500	
CI480822W	1/4 x 1/4	10	400	
CI480823W	1/4 x 3/8	10	300	
CI481222W	3/8 x 1/4	10	200	
Blue Collet CI480821WB	1/4 x 1/8	10	500	

STACKABLE TEE CONNECTOR

1	-					
PART NO.	TUBE OD	STEM OD	TUBE OD	BAG QTY	BOX QTY	
CI530808W	1/4	- 1/4	- 1/4	10	300	

BRANCH STEM TEE



Inch Superseal Fittings



For use with Stainless Steel Tubing

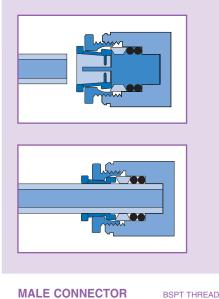
The SI Range of inch-size push-in fittings is offered for tube sizes 1/4" O.D. to 3/8" O.D. Superseal is a special fitting designed to provide extra grip on stainless steel tubes.

The Superseal design features a collet with integrally molded stainless steel teeth similar to the standard Super Speedfit design, but incorporating an additional hand-operated nut and wedge shaped plastic washer to apply extra pressure to the collet and the double O-ring seals. This ensures that the collet teeth bite thoroughly into the tube to provide grip, while at the same time compressing the o-rings to further enhance sealing.

Like other John Guest Fittings, Superseal is suitable for potable liquids and other food quality applications.

Detailed technical information is shown on page 31.

Prices are subject to change without notice.







BSPP THREAD

(
PART NO.	SUPERSEAL OD	THREAD BSPP			
SM010812S	5/16 x	1/4	10	200	

FLARE MALE CONNECTOR MFL THREAD

()				
PART NO.	SUPERSEAL	THREAD	BAG	BOX
	OD	MFL	QTY	QTY
SM0108F4S	5/16 x	1/4	10	200

UNION ELBOW			SUPERSEAL – SPEEDF				
PART NO. S	UPERSE/ OD	AL S	OD	BAG QTY	BOX QTY		
SI030812S	1/4		3/8	10	150		
SM030808S	5/16	-	5/16	10	200		
SI031012S	5/16	-	3/8	10	150		
SI031210S	3/8	-	5/16	10	150		
SI031212S	3/8	-	3/8	10	150		

UNION C	ONNEC	т	OR SUPERSEA SPEEDFIT			
()	0					
PART NO.	SUPERSEA	LS	PEEDFIT	BAG	BOX	
	OD		OD	QTY	QTY	
SM040808S SI041012S	5/16 5/16	-	5/16 3/8	10 10	200 200	

SIVIU408085	5/10		5/10	10	200	
SI041012S	5/16	-	3/8	10	200	
SI041016S	5/16	-	1/2	10	200	
SI041210S	3/8	-	5/16	10	200	
SI041212S	3/8	-	3/8	10	150	

BARB CONNECTOR



PART NO.	SUPERSEA OD	L	HOSE ID	BAG QTY	BOX QTY	
SI270808S	1/4	-	1/4	10	300	
SI271008S	5/16	-	1/4	10	250	
SI321308S	2/2	_	1//	10	200	



UNION EL	BOW	SUPERS	EAL – S	UPERSE
3"				
PART NO. SU	IPERSEAL OD	SUPERSEA OD	L BAG QTY	BOX QTY
SM400808S SI401210S SI401212S	5/16 - 3/8 - 3/8 -	5/16 5/16 3/8	10 10 10	150 150 150
UNION CO	ONNEC	FOR		UPERSE/
PART NO.	SUPERSEA OD	AL BAG QTY	BOX QTY	
SM410808E	5/16	10	200	
FLOW BE	ND COI	NNECT		UPERSE/ PEEDFIT
C	Ĵ			
PART NO.	SUPERSEA OD	L SPEEDF OD	TT BAG QTY	BOX QTY
SM420808S	5/16	- 5/16	10	100

SPANNER

SI421012S

SI421210S

SI421212S



5/16 -

3/8 -

3/8

3/8

3/8

- 5/16

10 100

10 100

10 100

JG John Guest[®]

Metric Polypropylene Fittings



The PPM Range of metric size push-in fittings is offered for our tube sizes 8mm O.D. to 15mm O.D. The fittings are manufactured in white polypropylene with EPDM o-rings. They have been developed to satisfy the compatibility needs for a wide range of applications.

The PPM Range is NOT suitable for compressed air applications. For these situations we recommend the PM Range on pages 16-18.

Working Pressures and Temperatures

Water Max. 150 psi at 70°F (Max. 10 bar at 20°C) Max. 60 psi at 140°F (Max. 4 bar at 60°C) Min. 33°F/1°C

Detailed technical information is shown on page 31.

Prices are subject to change without notice.

UNION CONNECTOR

	0			
PART NO.	TUBE OD	BAG QTY	BOX QTY	
PPM0408W PPM0412W	8 12	10 10	300 100	

REDUCING UNION CONNECTOR

0	0				
PART NO.	TUBE	TUBE OD	BAG QTY	BOX	
PPM201512W		- 12		100	

PLUG-IN ELBOW

TUBE BAG

OD QTY

8 10

12 10

BOX QTY

300

100


UNION ELBOW

PART NO.


PPM0308W

PPM0312W





DIVIDER





UNION TEE

PART NO.	TUBE OD	BAG QTY	BOX QTY	
PPM0208W PPM0212W	8 12	10 10	200 80	

REDUCER

	9			
PART NO.	STEM	TUBE	BAG	`BOX
	OD	OD	QTY	QTY
PPM061512W	15 -	12	10	150



Metric Acetal Fittings



The PM Range of metric-size push-in fittings is offered for tube sizes 4mm O.D. to 28mm O.D. The fittings are manufactured in black acetal copolymer with food grade nitrile O-rings. Especially produced for foodstuff and potable liquids, they are equally suitable for air and inert gases and can therefore be used on \mbox{CO}_2 lines, pneumatics applications and vacuum.

UNION TEE

Detailed technical information is shown on page 31.

Prices are subject to change without notice.

MALE CONNECTOR

BSPT THREAD



PART NO.	TUBE		THREAD	BAG	BOX	
	OD		BSPT	QTY	QTY	
	(MM)		(IN)			
PM010401E	4	х	1/8	10	500	
PM010402E	4	Х	1/4	10	500	
PM010501E	5	Х	1/8	10	500	
PM010502E	5	Х	1/4	10	500	
PM010601E	6	X	1/8	10	500	
PM010602E	6	X	1/4	10	500	
PM010801E	8	X	1/8	10	400	
PM010802E	8	X	1/4	10	400	
PM010803E	8	X	3/8	10	300	
PM011002E	10	X	1/4	10	250	
PM011003E	10	X	3/8	10	250	
PM011004E	10	X	1/2	10	200	
PM011203E	12	X	3/8	10	150	
PM011204E	12	Х	1/2	10	150	

MALE CONNECTOR

BSPP THREAD

E	0					
PART NO.	TUBE		THREAD	BAG	BOX	
	OD (MM)		BSPP (IN)	QTY	QTY	
PM010411E	4	х	1/8	10	500	
PM010412E	4	х	1/4	10	500	
PM010511E	5	х	1/8	10	500	
PM010512E	5	х	1/4	10	500	
PM010611E	6	х	1/8	10	500	
PM010612E	6	х	1/4	10	500	
PM010811E	8	х	1/8	10	400	
PM010812E	8	х	1/4	10	400	
PM010813E	8	х	3/8	10	300	
PM011012E	10	х	1/4	10	250	
PM011013E	10	х	3/8	10	250	
PM011014E	10	х	1/2	10	200	
PM011213E	12	х	3/8	10	150	
PM011214E	12	х	1/2	10	150	
PM011514E	15	х	1/2	10	150	
PM011814E	18	х	1/2	10	70	
PM012216E	22	X	3/4	10	50	
PART NO.	TUBE		THREAD	BAG	BOX	
	OD (MN	NPTF I)	QTY (IN)	QTY	
PM010622E	6	x	1/4	10	500	

9						
PART NO.	TUBE	BAG	BOX			
	OD	QTY	QTY			
	(MM)					
PM0204E	4	10	400			
PM0205E	5	10	400			
PM0206E	6	10	300			
PM0208E	8	10	200			
PM0210E	10	10	100			
PM0212E	12	10	50			
PM0215E	15	5	50			
PM0218E	18	5	30			
PM0222E	22	5	20			
PM0228E	28	1	10			
UNION EL BOW						

UNION ELBOW



PART NO.	TUBE OD (MM)	BAG QTY	BOX QTY	
PM0304E	4	10	500	
PM0305E	5	10	500	
PM0306E	6	10	400	
PM0308E	8	10	300	
PM0310E	10	10	200	
PM0312E	12	10	100	
PM0315E	15	10	50	
PM0318E	18	5	50	
PM0322E	22	5	30	
PM0328E	28	10	20	

UNION CONNECTOR



PART NO.	TUBE OD (MM)	BAG QTY	BOX QTY	
PM0404E	4	10	500	
PM0405E	5	10	500	
PM0406E	6	10	400	
PM0408E	8	10	300	
PM0410E	10	10	200	
PM0412E	12	10	100	
PM0415E	15	10	100	
PM0418E	18	10	50	
PM0422E	22	10	50	
PM0428E	28	10	25	



STEM ADAPTER BSPT THREAD



PART NO.	STEM		THREAD	BAG	BOX
	OD		BSPT	QTY	QTY
	(MM)		(IN)		
PM050401E	4	х	1/8	10	500
PM050402E	4	X	1/4	10	500
PM050501E	5	X	1/8	10	500
PM050502E	5	X	1/4	10	500
PM050601E	6	X	1/8	10	500
PM050602E	6	X	1/4	10	500
PM050801E	8	X	1/8	10	500
PM050802E	8	X	1/4	10	500
PM050803E	8	X	3/8	10	300
PM051002E	10	X	1/4	10	300
PM051003E	10	X	3/8	10	300
PM051004E	10	X	1/2	10	200
PM051203E	12	X	3/8	10	200
PM051204E	12	X	1/2	10	150

STEM ADAPTER

BSPP THREAD

PART NO.	STEM		THREAD	BAG	BOX
	OD		BSPP	QTY	QTY
	(MM)		(IN)		
PM050411E	4	х	1/8	10	500
PM050412E	4	x	1/4	10	500
PM050511E	5	X	1/8	10	500
PM050512E	5	X	1/4	10	500
PM050611E	6	X	1/8	10	500
PM050612E	6	X	1/4	10	500
PM050811E	8	X	1/8	10	500
PM050812E	8	X	1/4	10	500
PM050813E	8	X	3/8	10	300
PM051012E	10	X	1/4	10	300
PM051013E	10	X	3/8	10	300
PM051014E	10	X	1/2	10	200
PM051213E	12	X	3/8	10	200
PM051214E	12	X	1/2	10	150
PM051513E	15	X	3/8	10	150
PM051514E	15	X	1/2	10	100
PM051814E	18	X	1/2	10	100
PM052214E	22	X	1/2	10	100
PM052216E	22	X	3/4	10	50



REDUCER

CF-			
PART NO.	STEM TUBE OD OD (MM) (MM)	BAG QTY	BOX QTY
PM060504E	5 - 4	10	500
PM060604E	6 - 4	10	500
PM060605E	6 - 5	10	500
PM060804E	8 - 4	10	500
PM060805E	8 - 5	10	500
PM060806E	8 - 6	10	500
PM061006E	10 - 6	10	400
PM061008E	10 - 8	10	400
PM061208E	12 - 8	10	300
PM061210E	12 - 10	10	250
PM061510E	15 - 10	10	200
PM061512E	15 - 12	10	100
PM061815E	18 - 15	10	100
PM062215E	22 - 15	10	50
PM062218E	22 - 18	10	50
PM062815E	28 - 15	10	50
PM062822E	28 - 22	10	50

PLUG

PART NO.	STEM OD	BAG QTY	BOX QTY
	(MM)		
PM0804R	4	10	1000
PM0805R	5	10	1000
PM0806R	6	10	500
PM0808R	8	10	500
PM0810R	10	10	400
PM0812R	12	10	300
		-	

BSPT THREAD

BOX

PM101004E

PM101203E

PM101204E

R-Denotes Red Color Plug.

SWIVEL ELBOW



	OD (MM)		BSPT (IN)	QTY	QTY
PM090401E	4	х	1/8	10	400
PM090402E	4	х	1/4	10	300
PM090501E	5	х	1/8	10	400
PM090502E	5	х	1/4	10	300
PM090601E	6	х	1/8	10	200
PM090602E	6	х	1/4	10	200
PM090801E	8	х	1/8	10	200
PM090802E	8	х	1/4	10	200
PM090803E	8	х	3/8	10	200
PM091002E	10	х	1/4	10	100
PM091003E	10	х	3/8	10	100
PM091004E	10	х	1/2	10	100
PM091203E	12	х	3/8	10	50
PM091204E	12	x	1/2	10	50

SWI\	/EL	ELB	OW	
------	-----	------------	----	--

BSPP THREAD

BSPT THREAD

SWIVEL MALE RUN TEE BSPT THREAD



ART NO. TUBE THREAD BAG BOX OD BSPT QTY QTY (MM) (IN)
PM110401E 4 x 1/8 10 200
PM110402E 4 x 1/4 10 200
PM110501E 5 x 1/8 10 200
PM110502E 5 x 1/4 10 200
PM110601E 6 x 1/8 10 200
PM110602E 6 x 1/4 10 200
PM110801E 8 x 1/8 10 100
PM110802E 8 x 1/4 10 100
PM110803E 8 x 3/8 10 100
PM111002E 10 x 1/4 10 100
PM111003E 10 x 3/8 10 100
PM111004E 10 x 1/2 10 100
PM111203E 12 x 3/8 10 50
PM111204E 12 x 1/2 5 50


SWIVEL MALE RUN TEE BSPP THREAD



PART NO.	TUBE OD (MM)		THREAD BSPP (IN)	BAG QTY	BOX QTY
PM110411E	4	х	1/8	10	200
PM110412E	4	X	1/4	10	200
PM110511E	5	X	1/8	10	200
PM110512E	5	X	1/4	10	200
PM110611E	6	X	1/8	10	200
PM110612E	6	X	1/4	10	200
PM110811E	8	X	1/8	10	100
PM110812E	8	X	1/4	10	100
PM110813E	8	X	3/8	10	100
PM111012E	10	X	1/4	10	100
PM111013E	10	X	3/8	10	100
PM111014E	10	x	1/2	10	50
PM111213E	12	X	3/8	5	50
PM111214E	12	x	1/2	10	50

John Guest Adaptability

Standard Super Speedfit products can be coupled together to form integral new fittings.



SWI	/EL	ELB	OW	

50	

PART NO.	TUBE OD (MM)		THREAD BSPP (IN)	BAG QTY	BOX QTY	
PM090411E	4	х	1/8	10	400	
PM090412E	4	Х	1/4	10	200	
PM090511E	5	Х	1/8	10	400	
PM090512E	5	X	1/4	10	200	
PM090611E	6	Х	1/8	10	200	
PM090612E	6	Х	1/4	10	200	
PM090811E	8	X	1/8	10	200	
PM090812E	8	Х	1/4	10	200	
PM090813E	8	Х	3/8	10	200	
PM091012E	10	Х	1/4	10	100	
PM091013E	10	Х	3/8	10	100	
PM091014E	10	Х	1/2	10	100	
PM091213E	12	Х	3/8	10	50	
PM091214E	12	x	1/2	10	50	

SWIVEL BRANCH TEE

Р PI Ρ Ρ P P P Ρ

PART NO.	TUBE OD (MM)		THREAD BSPT (IN)	BAG QTY	BOX QTY
PM100401E	4	х	1/8	10	200
PM100402E	4	x	1/4	10	200
PM100501E	5	х	1/8	10	200
PM100502E	5	х	1/4	10	200
PM100601E	6	x	1/8	10	200
PM100602E	6	х	1/4	10	200
PM100801E	8	х	1/8	10	100
PM100802E	8	x	1/4	10	100
PM100803E	8	х	3/8	10	100
PM101002E	10	х	1/4	10	100
PM101003E	10	X	3/8	10	100

10 x 1/2

12 x 3/8

12 x 1/2

10 100

10 50

50 5

SWIVEL BRANCH TEE **BSPP THREAD**

1)				
PART NO.	TUBE OD		THREAD	BAG	BOX	
	(MM)		(IN)	QTY	QTY	
	(IVIIVI)		(114)			
PM100411E	4	x	1/8	10	200	
PM100412E	4	X	1/4	10	200	
PM100511E	5	X	1/8	10	200	
PM100512E	5	X	1/4	10	200	
PM100611E	6	X	1/8	10	200	
PM100612E	6	X	1/4	10	200	
PM100811E	8	X	1/8	10	100	
PM100812E	8	X	1/4	10	100	
PM100813E	8	X	3/8	10	100	
PM101012E	10	X	1/4	10	100	
PM101013E	10	X	3/8	10	100	
PM101014E	10	X	1/2	10	50	
PM101213E	12	X	3/8	5	50	
PM101214E	12	X	1/2	5	50	

BULKHEAD UNION



PART NO.	TUBE OD (MM)	MOUNTING HOLE DIA. (MM)	BOX QTY	BOX QTY
PM1204E	4	16.5	10	200
PM1205E	5	16.5	10	200
PM1206E	6	16.5	10	200
PM1208E	8	21.0	10	100
PM1210E	10	21.0	10	100
PM1212E	12	26.5	5	50

PLUG IN ELBOW



PART NO.	STEM OD (MM)		TUBE OD (MM)	BAG QTY	BOX QTY	
PM220404E	4	-	4	10	500	
PM220505E	5	-	5	10	500	
PM220606E	6	-	6	10	500	
PM220808E	8	-	8	10	400	
PM221010E	10	-	10	10	200	
PM221212E	12	-	12	10	100	
PM221515E	15	-	15	10	100	
PM221818E	18	-	18	5	50	
PM222222E	22	-	22	10	50	

ENLARGER

PART NO.	STEM OD (MM)	TUBE OD (MM)	BAG QTY	BOX QTY	
PM130405E	4 -	5	10	500	

REDUCING UNION



PART NO.	TUBE OD (MM)	TUBE OD (MM)	QTY	BOX QTY	
PM200604E	6	- 4	10	400	
PM200804E	8	- 4	10	300	
PM200806E	8	- 6	10	200	
PM201004E	10	- 4	10	200	
PM201006E	10	- 6	10	200	
PM201008E	10	- 8	10	200	
PM201208E	12	- 8	10	100	
PM201210E	12	- 10	10	100	

REDUCING ELBOW



PART NO.	TUBE OD (MM)		TUBE OD (MM)	BAG QTY	BOX QTY	
PM210604E	6	-	4	10	400	
PM210804E	8	-	4	10	300	
PM210806E	8	-	6	10	200	
PM211004E	10	-	4	10	200	
PM211006E	10	-	6	10	200	
PM211008E	10	-	8	10	200	
PM211208E	12	-	8	10	100	
PM211210E	12	-	10	10	100	

TWO-WAY DIVIDER



REDUCING TEE

PART NO.	TUBE OD	TUBE OD	BAG	BOX	
	ENDS	BRANCH	QTY	QTY	
	(MM)	(MM)			
PM3018AE	18	- 15	5	30	
PM3022AE	22	- 15	5	20	

FEMALE CONNECTOR

	C				
PART NO.	TUBE		THREAD	BAG	BOX
	OD (MM)		(IN)	QTY	QTY
PM450411E	4	х	1/8 BSPP	10	500
PM450611E	6	х	1/8 BSPP	10	500
PM450612E	6	х	1/4 BSPP	10	300
PM450812E	8	х	1/4 BSPP	10	300
PM450813E	8	х	3/8 BSPP	10	200
PM4508F4S	8	х	1/4 FFL	10	300
PM4508C5S	8	х	1/2-16UN	10	200
PM451015FE	10	х	5/8 BSPP	10	100
PM451215FE	12	х	5/8 BSPP	10	150

TUBE TO HOSE STEM

	m)		
PART NO.	STEM OD (MM)		HOSE ID (MM)	BAG QTY	BOX QTY
PM250604E	6	-	4	10	500
PM250806E	8	-	6	10	500
PM251008E	10	-	8	10	300

END STOP

	0			
PART NO.	TUBE	BAG	BOX	
	OD	QTY	QTY	
	(MM)			
PM4612E	12	10	250	
PM4615E	15	10	200	
PM4618E	18	10	150	
PM4622E	22	5	80	
FIXED ELB	WO			



PART NO.	TUBE OD (MM)	Т	THREAD NPTF (IN)	BAG QTY	BOX QTY	
PM480621E	6	х	1/8	10	500	
PM480622E	6	х	1/4	10	400	
PM480623E	6	х	3/8	10	300	

OFFSET CONNECTOR



U-BEND



🕂 John Guest Inch Polypropylene Angle **Stop Adapter Valves**



The ASVPP Range of inch-size Angle Stop Adapter Valves is offered in white polypropylene with food grade EPDM o-rings. Our Angle Stop Adapter Valve connects between your valve and riser, to the main water supply line, for applications in Reverse Osmosis, Filtration Systems, Automatic Coffee Brewers, Ice-makers, and many more. Please refer to our Technical Support Department for guidance on use with other potable liquids.

The valves are not to be used with compressed air, explosive gases, petroleum spirits and other fuels, or for heating systems.

FOR COLD WATER SUPPLY ONLY.

Working Pressures and Temperatures

(Max. 10 bar at 20°C) Water Max. 150 psi at 70°F Min. 33°F/1°C

Detailed technical information is shown on page 31. Prices are subject to change without notice.

ANGLE STOP ADAPTER VALVE •

PART NO.	THREAD MALE					BAG QTY	
ASVPP1L	F 3/8"	х	3/8"	x	1/4"	1	
ASVPP2I	F 3/8"	х	3/8"	х	3/8"	1	

ANGLE STOP ADAPTER VALVE (CONVERSION THREAD) •

PART NO.	THREAD MAL	THREAD		TUBE OD	BAG QTY	B(Q
ASVPP5LF ASVPP6LF		3/8" 3/8"	x x	1/4" 3/8"	1 1	4

Suffix LF = Contains less than 0.25% lead.

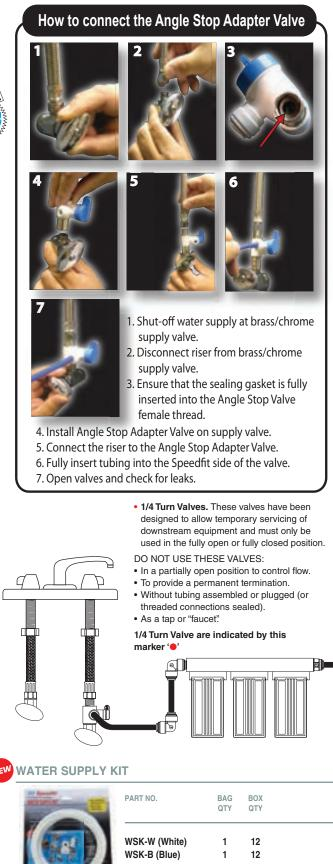
*Conversion Adapter can be threaded to either side of the valve to make configurations of 1/2"x1/2" NPS or 3/8"x3/8" Compression.





SUPPLY KIT			
PART NO.	BAG QTY	BOX QTY	
ICE MAKER KIT	1	12	

Includes: 25 feet 1/4"LLDPE Tubing, (1) 1/4" Supply Valve, (1) 1/4" Connector



Includes: 25 feet 1/4" LLDPE Tubing, (1) 1/4" Supply Valve, (1) 1/4" Connector.





Inch Polypropylene Angle **Stop Adapter Valves**

The PASV Range of all plastic inch size Angle Stop Valves is offered in Polypropylene with Polysulphone NPSM Male Threads. The valve is also available with a Female Conversion adapter.

Please refer to our Technical Support Department for guidance on use with other potable liquids.

The valves are not to be used with compressed air, explosive gases, petroleum spirits and other fuels, or for heating systems.

FEMALE

3/8"

3/8'

х

COMPRESSION COMPRESSION

х

TUBE

OD

1/4"

3/8'

BAG BOX

OTY

1

1 25

QTY

25

FOR COLD WATER SUPPLY USE ONLY.

THREAD MALE

3/8"

3/8'

ANGLE STOP ADAPTER VALVE •

PASVPP1

PASVPP2

resistant than acetal.

for guidance.

PART NO.



Working Pressures and Temperatures

Water Max. 145 psi at 68°F (Max. 10 bar at 20°C) Max. 58 psi at 140°F (Max. 4 bar at 60°C) Min. 34°F/1°C

Detailed technical information is shown on page 31.

Prices are subject to change without notice.

ANGLE STOP ADAPTER VALVE (CONVERSION THREAD) •

PART NO.	THREAD MAL				TUBE OD	BAG QTY	
PASVPP5	1/2"	х	3/8"	х	1/4"	1	25
PASVPP6	1/2"	х	3/8"	х	3/8"	1	25

*Conversion Adapter can be threaded to either side of the valve to make configurations of 1/2"x1/2" NPS or 3/8"x3/8" Compression.



Working Pressures and Temperatures

Water Min.

Max. 150 psi at 70°F (Max. 10 bar at 20°C) Max. 60 psi at 140°F (Max. 4 bar at 60°C) 33°F/1°C

Detailed technical information is shown on page 31. Prices are subject to change without notice.

SPEEDFIT TO FEMALE • NPTF THREAD SPEEDFIT TO MALE • NPTF THREAD

Inch Polypropylene Shut-Off Valve

The PPSV Range of Shut-Off Valve is offered for tube sizes 1/4" O.D. and 3/8" O.D., produced in polypropylene and fitted with EPDM O-rings. Polypropylene has the advantage of being more chemically

The valves are for use with potable water. For use with other

potable liquids please contact our Technical Support Department

The valves are not to be used with compressed air, explosive gases,

F		
Q	R	
PART NO.	TUBE THREAD BAG BOX OD NPTF QTY QTY	PART NO.
	3W 3/8 x 3/8 10 - le in black. Use suffix E.	PPSV010822 PPSV011223

petroleum spirits and other fuels or for heating systems.

1000
Parties
114
1819

PART NO.	TUBE OD	THREAD NPTF			
PPSV010822W PPSV011223W			10 10	200 100	



All and a second se		

SPEEDFIT TO FEMALE • NPTF THREAD

ART NO.	TUBE OD	THREAD NPTF		

PPSV500822W 1/4 x 1/4 10 200 PPSV501222W 3/8 x 1/4 10 100

jgusa.orders@johnguest.com





Inch Acetal Shut-Off Valves

The PISV Range of Inch-size Shut-Off Valves is available in 3/8" and 1/2" tube O.D. size. The Valve is manufactured in gray acetal copolymer with a nitrile o-ring.

The valves are available with long and short handles to operate a 1/4 turn off action.

Specifically designed for compressed air and potable liquids, the valves are ideal for CO_2 lines in beverage dispensing and for pneumatic applications.

Working Pressures and Temperatures

Air 150 psi at -4°F (10 bar at -20°C) Air/Potable Liquids Max. 150 psi at 33°F (10 bar at 1°C) Max. 150 psi at 73°F (10 bar at 23°C) Max. 100 psi at 150°F (7 bar at 65°C)

Detailed technical information is shown on page 31. *Prices are subject to change without notice.*

SHUT-OFF	VALVI	E •	SHORT HANDLE	
	0			
PART NO.	TUBE OD	BAG QTY	BOX QTY	
PISV0412CS	3/8	10	100	-

ACETAL ANGLE STOP VALVE •

SHUT-OFF VALVE •			LONG HAND	LE
	0			
PART NO.	TUBE OD	BAG QTYT	BOX QTY	
PISV0412S PISV0416S	3/8 1/2	10 10	100 50	

MOUNTING CLIP



The mounting clip is designed to give a very firm grip. A twisting action is needed to remove the valve. The clip can be used with either shut-off valve. When used with the short handle version, valves can be banked together. Available for 3/8" O.D. valves.

• 1/4 Turn Valves. These valves have been designed to allow temporary servicing of downstream equipment and must only be used in the fully open or fully closed position.

DO NOT USE THESE VALVES:

- In a partially open position to control flow.
- To provide a permanent termination.
- Without tubing assembled or plugged (or threaded connections sealed).
- As a tap or "faucet".

1/4 Turn Valve are indicated by this marker 'e'

Acetal Shut-Off and By-Pass Valves

TUBE

OD

3/8

BAG

QTY

25

Features double O rings in every Speedfit port.

BOX

QTY

25

Working Pressures and Temperatures

PART NO.

NC2555

Water Max. 150 psi at 70°F (Max. 10 bar at 20°C) Max. 60 psi at 140°F (Max. 4 bar at 60°C) Min. 34°F/1°C

Specifically manufactured in white acetal with EPDM 'O'-rings, these valves have been developed to satisfy the requirements of the US Recreational Vehicle (RV) and Mobile Home (MH) markets. The valves are for hot and cold water only.

Not IAPMO Listed

STRAIGHT SHUT-OFF VALVE •				
C.	1			
PART NO.	SIZE CTS	BAG QTY	BOX QTY	
NC2390	1/2	1	25	

BY-PASS VALVES •



CHECK VALVE

	Super Speedfit Single Check Valves allow flow in one direction. For liquids only				ow flow
	8 (B)				NSF 51 NSF 61
PART NO.	CRACK PRESSURE PSI	TUBE OD	BAG QTY	BOX QTY	
1/4SCV 1/4SCV-R 5/16SCV 3/8SCV	0.3 0.3 0.3 0.3	1/4 1/4 5/16 3/8	10 10 10 1	300 300 300 80	
3/85CV NC2718 NC2718E	0.3 5 5	3/8 1/4 1/4	10 10	300 300	



It is the customer's responsibility to ensure that the installation of John Guest fittings in CO_2 applications is performed in accordance with the relevant industry and government safety guidelines.

Inch Brass Fittings

Designed for use in coffee brewing equipment, beverage dispensing and vending machine applications. The fittings are manufactured in brass with a polypropylene collet and a food grade EPDM o-ring. NOT suitable for compressed air applications.

EEL

THREAD

Working Pressures and Temperatures

(Max. 10 bar at 20°C) Water Max. 150 psi at 70°F Max. 60 psi at 140°F (Max. 4 bar at 60°C) Min. 33°F/1°C



NH

Detailed technical information is shown on page 31.

Prices are subject to change without notice.

BRASS FLARE FEMA	LE
CONNECTOR	



PART NO.	TUBE OD	THREAD FFL	BAG QTY	BOX QTY	
MI4508F4SLF MI4512F4SLF		x 1/4 x 1/4	10 10	200 200	

MI4512F6SLF 3/8 x 3/8 10 100 1/4 (FFL) corresponds to a 7/16 - 20 UNF 3/8 (FFL) corresponds to a 5/8 - 18 UNF

FEMALE CONNECTOR

PART NO.	SIZE O.D. X UNEF	BAG QTY	BOX QTY	

PSEI6012U9 3/8" x 9/16"-24 10 200 9/16 - 24 UNEF = 3/8 Compression Threads

BRASS FEMALI		IECTO	R NH THREAD (National Hose)
			rass ring d surface.
PART NO. TUBE	THREAD N.H.	BAG	BOX

	-					
NC2258	3/8	х	3/4 - 11.5 NH	10	100	

BRASS POLYPROPYLENE BSPP THREAD **FEMALE CONNECTOR**



NC2145LF	1/4	x 3/4	10	150	
PART NO.	TUBE OD	THREAD BSPP			

Suffix LF = Contains less than 0.25% lead.



BRASS FEMALE CONNE (GARDEN HOSE)							THREA National Hos
T	20						
PART NO.	TUBE	THREAD N.H.	BAG QTY	BOX			

NC2098LF 1/4 x 3/4 - 11.5 NH 10 100

A plug in elbow shown on page 5 will provide a neat 90° installation. The tube can be oriented in any direction.

Metric to Inch Fittings

UNION CONNECTOR

		1			
PART NO.	TUBE OD	TUBE OD			
NC462	15mm	- 1/2"	10	400	

STEM TO TUBE ADAPTER

	-					
PART NO.	STEM OD		TUBE OD	BAG QTY	BOX QTY	
NC2164 NC2173 NC908		-	3/8" 15mm 18mm	10 10 10	200 100 100	

TUBE TO HOSE STEM PART NO. STEM HOSE BAG BOX ID QTY OTY OD

NC932 15mm - 1/2" 10 150

BARB CONNECTOR

NC448	15mm ·	· 1/2"	10	1000	
	OD	ID	QTY	QTY	
PART NO.	STEM	HOSE	BAG	вох	
mn3					

TEE ADAPTER BAG PART NO. TUBE OD TUBE OD QTY BOX ENDS BRANCH BULK OTY NC869 15mm - 3/8" 400 400 **STEM TO STEM ADAPTER** PART NO. STEM STEM BAG BOX OTY OD OD OTY NC478 15mm - 3/8" 10 150

UNION CONNECTOR SUPERSEAL X SPEEDFIT





LLDPE Tubing

The John Guest PE Range of plastic tubing is produced in Linear Low Density Polyethylene for cold and intermittent hot water applications.

Our tubing provides the benefits of a wide range of temperature and pressure suitability, broad chemical compatibility and is made from non contaminating materials. Common applications are in water purification, water conditioners, ice makers and misting systems. LLDPE is more robust than traditional low or medium density polyethylene and is recommended for use with cold and intermittent hot water. Our tubing is made from FDA compliant materials and is NSF International certified. John Guest LLDPE Tubing provides excellent resistance to environmental stress cracking as measured by ASTM D-1693 (10% IGEPAL).

John Guest Polyethylene tubing is designed for use with John Guest Super Speedfit push-fit fittings, John Guest Shut-Off Valves and virtually all standard tubing connectors.

Prices subject to change without notice.

Sizes Available

PART NO.	OD	ID	COIL LENGTH	MINI BEND RADII	
PE-08-BI-0500F-N	1/4"(0.250")	0.170"	500 FT	1.00"	_
PE-08-BI-1000F-N	1/4"(0.250")	0.170"	1000 FT	1.00"	
PE-10-CI-0500F-N	5/16"(0.312")	0.187"	500 FT	1.13"	
PE-12-EI-0500F-N	3/8"(0.375")	0.250"	500 FT	1.25"	
PE-16-GI-0250F-N	1/2"(0.500")	0.375"	250 FT	2.50"	
PE-08-BI-3000F-E	1/4"(0.250")	0.170"	3000 FT	1.00"	
PE-04025-0100M-N	4mm	2.5mm	100m	25mm	
PE-0604-0100M-N	6mm	4mm	100m	25mm	
PE-0806-0100M-N	8mm	6mm	100m	30mm	
PE-1007-100M-N	10mm	7mm	100m	32mm	_
PE-1209-100M-N	12mm	9mm	100m	63mm	
PE-15115-0100M	15mm	11.5mm	100m	100mm	
PE-0604-0300M-E	6mm	4mm	300m	25mm	

N denotes natural color. To request other colors please refer to adjacent table. Popular items are now generally in stock and are available in minimum quantities of 2 coils. Other items may be subject to longer lead times and are available in minimum quantities of 50 coils.



Smaller Coils Part No.

	0.D.	Length	Qty.	Qty.
PE-08-BI-025F-B	1/4"	25'	1	20
PE-08-BI-025F-N	1/4"	25'	1	20
PE-08-BI-025F-E	1/4"	25"	1	20
PE-08-BI-050F-B	1/4"	50'	1	12
PE-08-BI-050F-N	1/4"	50'	1	12
PE-08-BI-100F-B	1/4"	100'	1	8
PE-08-BI-100F-N	1/4"	100'	1	8
Suffix B = Blue N = Natural				

Coil

Bag Box

10 9 Col Strong

Standard Colors Available

SUFFIX	Sec. 1
N	В
NATURAL	BLUE
7/7/20	



E BLACK





WHITE

Other special colours available on request:-

Orange	(0)
Green	(G
Violet	(V)
Yellow	(Y)

15mm size only available in Blue, Red, Green and Violet.

8mm size only available in Natural, Blue, Black, Red and White. For other colors we suggest you use 5/6".

Black tubing is UV stabilized.

Tube Tolerances

Sizes

ors yet flexible

WRAS

NSF 51

NSF 61

1/4" to 1/2"	+0.001/-0.004"
4mm	+0.05/-0.07mm
6mm to 12mm	+0.05/-0.10mm
15mm	+0.10/-0.10mm

Working Temperatures and Pressures - LLDPE

TUBE OD		TUBE ID	
1/4" 5/16" 3/8" 4mm 6mm 10mm	x x x x x x	0.170" 0.187" 0.25" 2.5mm 4mm 7mm	230 psi @70°F 120 psi @150°F
1/2" 8mm 12mm 15mm	x x x x	0.375" 6mm 9mm 11.5mm	150 psi @70°F 90 psi @150°F

Burst pressures are approximately 3 times the maximum working pressure.

Maximum Working Temperature 150°F at pressures shown in chart above.

For temperatures above 150°F customers should refer to our Technical Help Desk.

The above maximum temperatures and pressures do not take chlorine content into account. This could reduce service life.

Please note maximum pressure rating for a 'system' depends on the lowest rated component, eg. most John Guest fittings have a different rating from the tube ratings shown above.

Burst Pressures are approximately 3 times the maximum working pressure.

Pneumatics Applications

John Guest LLDPE tube is suitable for pneumatic applications providing pressure is maximum 150psi @ 70°F (10 bar @ 20°C). At elevated temperatures 120°F+ (50°C+) mineral oil will degrade LLPDE tube and therefore, LLDPE tube used in pneumatic circuits should be periodically checked and replaced if necessary.

Tube Inserts

If the tube is used in a warm water system a tube insert is necessary.

Exposure to Ultraviolet Light

John Guest Black LLDPE tubing is UV stabilized and can be exposed to direct ultraviolet light (e.g. direct sunlight); other colors of John Guest LLDPE tubing are not UV stabilized and cannot be exposed to direct ultraviolet light.

Chemical Resistance

For use of LLDPE with chemicals or potentially aggressive liquids, please refer to our Technical Service Department.

NOTE: When using cleaning agents or other potentially aggressive liquids, please ensure compatibility with tubing and fittings. LLDPE is not recommended for mineral oils, gases and fuels or high pressure compressed air / pneumatic systems.

Potable Water Applications

John Guest LLDPE tubing is suitable for potable cold water applications with a maximum chlorine content of 4 parts per million (4 ppm). Heating water above 70°F (20°C) and or pressures above the maximum will significantly reduce service life. Direct exposure to sunlight will also significantly reduce its useful service. As part of good practice tubing should be inspected regularly. If there is any evidence of damage, hardening or cracking it should be replaced immediately.

JG John Guest[®]

Inch/Metric Accessories

COLLET COVER



The slip-on Collet Cover shown in the illustration prevents accidental removal or tampering with tubing. Tubing can be inserted with the Collet Cover already attached to the fittings or the cover can slide into position afterwards. The cover is easily removed when required and comes in a variety of colors for color coding.

Colors available - Suffix indicates colors

 $E = Black \qquad Y = Yellow \qquad B = Blue$ $R = Red \qquad S = Gray \qquad G = Green$

Prices are subject to change					
without notice.					

INCH SIZE

PART NO.	TUBE OD	BAG QTY	BOX QTY	
PM1904S	5/32	10	1000	
PI1906S	3/16	10	1000	
PI1908S	1/4	10	1000	
PM1908S	5/16	10	1000	
PI1912S	3/8	10	500	
PI1916S	1/2	10	1000	

Please indicate by suffix, color required or gray will be supplied.

METRIC SIZE

PART NO.	TUBE OD	BAG QTY	BOX QTY	
PM1904E	4	10	1000	
PM1905E	5	10	1000	
PM1906E	6	10	1000	
PM1908E	8	10	1000	
PM1910E	10	10	500	
PM1912E	12	10	500	
PM1915E	15	100	400	
PM1918E	18	10	200	
PM1922E	22	50	200	

 $15 \mathrm{mm}$ to $22 \mathrm{mm}$ sizes are only available in black as standard, white, red or blue.

Please indicate by suffix, color required or black will be supplied.

FLOW BEND CLIP



Designed to support tube and eliminate kinking.

TUBE INSERT

PART NO.	TUBE ID	TUBE OD	BAG QTY	BOX QTY	
TSI250S TSI312S TSI375S TSM10N TSM15N TSM22N	1/4 5/16 3/8	5/16 3/8 1/2 10 15 22	10 100 10 50 50 25	1000 2500 500 1000 500 250	

COLLET LOCKING/RELEASE TOOL



PART NO.	SIZE	BAG QTY	BOX QTY	
ICLT/2	3/16 to 1/2	10	50	
TSPITOOL	1/4, 3/8	10	50	

TUBE CUTTER



PART NO.		BAG QTY	BOX QTY	
TSNIP Blades	BLADES ONLY	1 10	50 300	

Suitable for up to 12mm tube.

PIPE CUTTER

		5	
PART NO.	BAG	вох	
	QTY	QTY	
JG-TS	1	30	
Suitable fo	or up to 2	2mm nino	

Suitable for up to 22mm pipe.

LOCKING CLIP

(~				
	PART NO.	TUBE OD	BAG QTY	BOX QTY	
Inch	PIC1808R PIC1812R PIC1816R	1/4 3/8 1/2	100 100 100	5000 1000 2000	
Metric	PMC1808R	8mm	100	8000	



Secures the collet in its position to prevent an accidental disconnection of the tube.

Locking clips should be connected only after full insertion to prevent scraping of the tube. Locking Clips are not designed for use with John Guest Stem Adapters in Swivel Combinations.

Plastic Half Cartridges

• For Filtration and Food Grade Applications • Inch and Metric Sizes

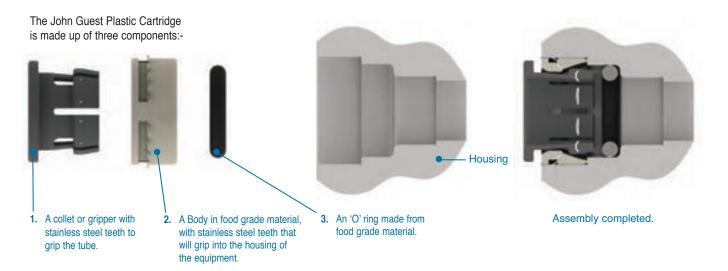
Og

- For a wide range of plastic and soft metal housing materials
- Low assembly effort high retention

The John Guest Plastic Half Cartridge provides a quick, efficient and easy way of securing a Speedfit push-in connection into a wide variety of original equipment. As the cartridge requires low insertion loads it is suitable for many different housing materials.

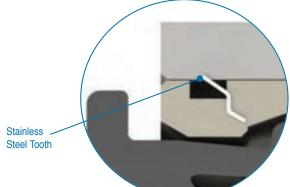
The Half Cartridge is made up of three components; a collet or gripper, an 'O' ring of food grade material, and a plastic body with stainless steel teeth. With the body of the cartridge inserted, the stainless steel teeth grip the sides of the housing. As the system comes under pressure the teeth grip more. As with all Speedfit products, the push-in connection can be used with plastic or soft metal tubes in both inch and metric sizes. The cartridges are suitable for a very wide selection of original equipment including manifolds and multi-interconnection points, and, because they are produced in food grade materials, Drinks Dispense and Water Purification Equipment.

As Plastic Half Cartridges are intended for use by Original Equipment Manufacturers they are only supplied in bulk quantities.



With the cartridge in its normal position the stainless steel teeth sink into the housing to a depth dependent upon the hardness of the housing material used.

When the system is under pressure the cartridge is held firmly in the body by the stainless steel teeth. These will sink in further as more pressure is applied.





Tube OD Size Plastic Half Cartridges

Plastic Half Cartridges have been designed to provide a simple, cost-effective method of integrating the *Super Speedfit*[®] technology into a wide variety of original equipment. The cartridge requires low insert loads, making it suitable for many different housing materials.

Plastic Half Cartridges consist of three components: a collet gripper, an O-ring of food grade materials and a plastic body with stainless steel teeth molded into the circumference.

Customers should ensure cartridges are suitable for their applications, materials and operating conditions.

For additional information consult our Technical Support Department.

GRAY ACETAL COLLET GRAY ACETAL BODY

NITRILE O-ring

PART NO

PP2808W

PP2812W

Prices are subject to change without notice.





HALF CARTRIDGE KIT

66 (()		GRAY ACETAL COLLET GRAY ACETAL BODY
PART NO.	TUBE OD	BOX QTY	
NC2007-02S NC2007-03S NC2007-04S	1/4" 5/16" 3/8"	1000 1000 1000	

METRIC SERIES



Also available with double o-rings, please use suffix 2 (Ex. PM2806E2).

INCH SE	RIES	

PART NO.	TUBE OD	BOX QTY	
PM2804S	5/32"	1000	
PI2806S	3/16"	1000	
PI2808S	1/4"	1000	
PM2808S	5/16"	1000	
PI2812S	3/8"	1000	
PI2816S	1/2"	500	

Most sizes available with Blue, Red or White Collet, suffix B,R or W (Ex. PI2808S-B) Also available with double O-rings, please use suffix 2 (Ex. PI2808S2).



PART NO.	TUBE OD	BOX QTY	
PCI2808S	1/4"	1000	
PCM2808S	5/16"	1000	
PCI2812S	3/8"	1000	
PCI2816S	1/2"	500	

WHITE ACETAL BODY NITRILE O-ring PART NO. TUBE вох QTY OD PI2808W 1/4" 1000 PM2808W 5/16" 1000 PI2812W 3/8" 1000 Also available with Blue or Red Collet, suffix B or R (Ex. PI2808W-B). Also available with double o-rings, please use suffix 2 (Ex. PI2808W2).

TUBE

OD

1/4"

3/8"

BOX

OTY

1000


1000

WHITE POLYPROPYLENE COLLET

WHITE POLYPROPYLENE BODY

WHITE ACETAL COLLET

EPDM O-ring



CTS Size Plastic Half Cartridges

John Guest Copper Tube Size Plastic Half Cartridges have been designed for use in Plumbing, Recreational Vehicle and Marine Applications.

Half Cartridge bodies and collets are produced from high quality Engineered Thermoplastic materials with EPDM O-rings.



CTS Cartridge incorporate a spacer and an o-ring.

Tube OD Size Metal Half Cartridges

Metal Half Cartridges are designed with the same Super Speedfit® technology as our Plastic Half Cartridges. As with Plastic Half Cartridges, Metal Half Cartridges are designed to provide a simple, cost-effective method of securing tubing into taps, manifolds, flow direction splitters and many other types of components, which can be produced in a wide variety of metals.

Metal Half Cartridges consist of three components: a collet gripper, an O-ring of food grade materials, and a metal body.

Customers should ensure cartridges are suitable for their applications, materials and operating conditions.

For additional information consult our Technical Support Department.

Prices are subject to change without notice.

INCH SERIES

	0 🚱		GRAY ACETAL COLLET BRASS BODY NITRILE O-ring
PART NO.	TUBE OD	BOX QTY	
MM2804N	5/32"	1000	
MI2806N	3/16"	1000	
MI2808N	1/4"	1000	
MM2808N	5/16"	1000	
MI2812N	3/8"	1000	
MI2816N	1/2"	500	

Also available with double O-rings, please use suffix 2 (Ex. MM2804N2)

600 6	0	WHITE ACETAL COLLET ON BLACK ACETAL COLLET ON GRAY ACETAL COLLET ON 3/8" ANI BRASS E	5/32" D 5/8"
PART NO.	TUBE	EPDM ()-ring
CM2804N	5/32"	оту 1000	
CI2808W	1/4"	1000	
CI2812N	3/8"	1000	
CI2820N	5/8"	1000	

00)	GRAY ACETAL COLLET STAINLESS STEEL BODY NITRILE O-ring
PART NO.	TUBE	BOX	
	OD	QTY	
MI2806ST MI2808ST	3/16" 1/4"	1000 1000	

5/16"

3/8"

METRIC SERIES

MM2808ST

MI2812ST



1000

1000

Also available with double O-rings, please use suffix 2 (Ex. MM2804N2)

CTS Size Metal Half Cartridges

CTS size Metal Half Cartridges have also been designed for use in Plumbing, Recreational Vehicle and Marine Applications.

Bodies are produced from brass, Collets from high quality Engineered Thermoplastic materials with EPDM O-rings.

INCH SERIES



CTS Cartridge incorporate a spacer and an o-ring.





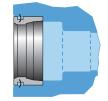
	GRA		ACETAL COLLET ON 8MM
	Att (BRASS BODY EPDM O-ring
PART NO.	TUBE	BOX	
	OD	QTY	
CM2808N	8mm	1000	
CM2815N	15mm	300	
CM2822N	22mm	100	

JG John Guest® Half Cartridges

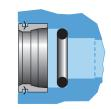
CARTRIDGE ASSEMBLY



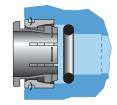
1. Ensure that the cavity is clean and free from debris, burrs, score marks, etc.



2. Insert the cartridge down into the housing; ensure the cartridge is flush with the housing.



3. Insert the O-ring.



4. Insert Collet to complete assembly.

Inch F±0.010 E±0.005 +0.00 D-0.010 0.010<u>±</u>0.004 x 45° R 0.030 MAX CARTRIDGE TUBE STOP ØG MAX ØA±0.002 ØB±0.002 ØC±0.002 O-RING 32∕ R 0.030

Cavity Dimensional Detail (Inch)

Tube OD	ØA	ØB	ØC	D	E1	E2	F1	F2	ØG	н
5/32" *	0.492	0.327	0.163	0.193	0.350	0.445	0.504	0.598	0.13	0.59
5/32" **	0.472	0.327	0.163	0.193	0.350	0.445	0.504	0.598	0.13	0.59
3/16"	0.472	0.348	0.193	0.193	0.340	0.440	0.490	0.590	0.16	0.59
1/4"	0.528	0.424	0.255	0.181	0.386	0.480	0.555	0.650	0.23	0.67
5/16"	0.544	0.470	0.320	0.215	0.400	0.500	0.590	0.690	0.29	0.67
3/8"	0.632	0.547	0.380	0.270	0.465	0.565	0.720	0.815	0.35	0.79
1/2"	0.777	0.671	0.506	0.304	0.561	0.659	0.797	0.896	0.48	0.93
5/8"	0.935	0.836	0.638	0.335	0.703	-	1.093	-	0.50	1.06

All dimensions in inches

* - Metal Half Cartridges.

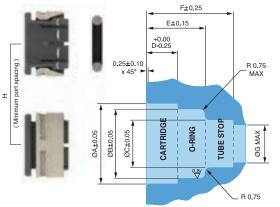
** - Plastic Half Cartridges.

E1 and F1 relate to one o-ring. E2 and F2 relate to two o-rings.

Cavity Dimensional Detail (CTS)

Tube OD	ØA	ØB	ØC	D	E1	E2	F1	F2	ØG	н
1/2" CTS*	0.935	0.836	0.638	0.335	0.693		1.057	-	0.546	1.060
1/2" CTS**	0.967	0.836	0.638	0.392	0.693	-	1.057	-	0.546	1.060
3/4" CTS*	1.222	1.102	0.886	0.427	0.831	-	1.362	-	0.776	1.358
3/4" CTS** 1" CTS*	1.222 1.480	1.102 1.398	0.886 1.141	0.447 0.429	0.831 0.791	1	1.362 1.386	2	0.776 1.003	1.358 1.628

Metric



Cavity Dimensional Detail (Metric)

Tube OD	ØA	ØB	ØC	D	E1	E2	F1	F2	ØG	Н
4mm *	12.50	8.30	4.14	4.90	8.90	11.30	12.80	15.20	3.30	15.0
4mm **	11.98	8.30	4.14	4.90	8.90	11.30	12.80	15.20	3.30	15.0
5mm	11.98	9.06	5.13	4.90	8.63	11.17	12.44	14.98	4.30	15.0
6mm	13.41	10.00	6.12	4.60	9.80	12.20	14.00	16.50	5.30	16.5
8mm	13.82	11.94	8.13	5.46	10.15	12.70	15.00	17.50	7.40	17.0
10mm	16.05	14.00	10.15	6.86	11.81	14.35	18.17	20.71	9.20	19.0
12mm*	19.10	16.54	12.15	8.65	15.50	19.00	23.50	27.00	11.20	22.0
12mm**	19.74	16.54	12.15	7.72	15.90	-	23.90	-	11.20	24.0
15mm	22.86	20.32	15.19	9.50	17.50	21.00	26.90	30.40	14.20	27.0
22mm	31.05	27.80	22.20	10.85	21.10	24.70	31.60	35.20	21.20	34.5

All dimensions in mm

* - Metal Half Cartridges.

** - Plastic Half Cartridges.

E1 and F1 relate to one o-ring. E2 and F2 relate to two o-rings.

PI to PP Cross Reference Chart

HITE

DESCRIPTION	PI: ACETAL-GRAY	PP: POLYPRO-WH
MALE CONNEC	TOR NPTF THREAD	
1/4 - 1/8	PI010821S	PP010821W
1/4 - 1/4	PI010822S	PP010822W
1/4 - 3/8	PI010823S	PP010823W
3/8 - 1/4	PI011222S	PP011222W
3/8 - 3/8	PI011223S	PP011223W
3/8 - 1/2	PI011224S	PP011224W
1/2 - 3/8	PI011623S	PP011623W
1/2 - 1/2	PI011624S	PP011624W
UNION TEE		
1/4	PI0808S	PP0208W
5/16	PM00208S	PPM0208W
3/8	PI0212S	PP0212W
1/2	PP0216S	PP0216W
UNION ELBOW		
UNION ELBOW		
1/4	PI0308S	PP0308W
5/16	PM0308S	PPM0308W
3/8	PI0312S	PP0312W
1/2	PI0316S	PP0316W
1/4	PI0308S-B	PP0308W-B
STEM ADAPTER	NPTF THREAD	
1/4 x 1/8	PI050821S	PP050821W
1/4 x 1/4	PI050822S	PP050822W
3/8 x 1/4	PI051222S	PP051222W
3/8 x 3/8	PI051223S	PP051223W
1/2 x 3/8	PI051623S	PP051623W
1/2 x 1/2	PI051624S	PP051624W
1/2 x 1/2	F10310243	FF031024W
REDUCER		
3/8 - 1/4	PI061208S	PP061208W
1/2 - 3/8	PI061612S	PP061612W
1/2 - 5/6	P10010123	FF001012W
PLUG		
1/4	P10808S	PP0808W
5/16	PM0808S	PPM0808W
3/8	PI0812S	PP0812W
1/2	PI0816S	PP0816W
1/2	1100100	1100101
SWIVEL ELBOW	NPTF THREAD	
1/4 x 1/8	PI090821S	PP090821W
1/4 x 1/4	PI090822S	PP090822W
3/8 x 1/4	PI091222S	PP091222W
3/8 x 3/8	PI091223S	PP091223W
LINIONI CONINEC	חסדי	

UNION CONNECTOR

1/4	PI0408S	PP0408W
5/16	PM0408S	PPM0408W
3/8	PI0412S	PP0412W
1/2	PI0416S	PP0416W

SWIVEL BRANCH TEE CENTER LEG

1/4 x 1/8	PI100821S	PP100821W
1/4 x 1/4	PI100822S	PP100822W
3/8 x 1/4	PI101222S	PP101222W
3/8 x 3/8	PI101223S	PP101223W

DESCRIPTION PI: ACETAL-GRAY PP: POLYPRO-WHITE

DESCRIPTION	PI: ACETAL-GRAY	PP: PULYPRU-WH
SWIVEL MALE	RUN TEE NPTF THR	EAD
1/4 x 1/8	PI110821S	PP110821W
1/4 x 1/4	PI110822S	PP110822W
3/8 x 1/4	PI111222S	PP111222W
3/8 x 3/8	PI111223S	PP111223W
BULKHEAD UN	ION	
1/4 0.67	PI1208S	PP1208W
3/8 0.83	PI1212S	PP1212W
1/2 1.06	PI1216S	PP1216W
REDUCING BUL	KHEAD UNION	
3/8 - 1/4 0.83	PI121208S	PP121208W
REDUCING UNI	ON CONNECTOR	
3/8 - 1/4	PI201208S	PP201208W
1/2 - 3/8	PI201612S	PP201612W
REDUCING ELB	WO	
5/16 - 1/4	PI211008S	PP211008W
3/8 - 1/4	PI211208S	PP211208W
1/2 - 3/8	PI211612S	PP211612W
PLUG IN ELBO	N	
1/4 - 1/4	PI220808S	PP220808W
5/16 - 5/16	PM220808S	PPM220808W
3/8 - 1/4	PI221208S	PP221208W
3/8 - 3/8	PI221212S	PP221212W
1/2 - 1/2	PI221616S	PP221616W
3/8 - 3/8	PI221212S-B	PP221212W-B
TWO WAY DIVI	DER	
3/8	PI2312S	PP2312W
TUBE TO HOSE	STEM	
3/8 - 3/8	PI251212S	PP251212W
3/8 - 1/2	PI251216S	PP251216W
1/2 - 3/8	PI251612S	PP251612W
1/2 - 1/2	PI251616S	PP251616W
REDUCING TEE		
3/8 x 3/8 x 1/4	PI30121208S	PP30121208W
1/2 x 1/2 x 3/8	PI301612S	PP301612W
FAUCET CONN	ECTOR UNS THREAD)
1/4 x 7/16 - 24	PI3208U7S	PP3208U7W
3/8 x 7/16 - 24	PI3212U7S	PP3212U7W
FEMALE ADAP	TER NPTF THREAD	
1/4 x 1/4	PI450822S	PP450822W
3/8 x 1/4	PI451222S	PP451222W
FIXED ELBOW	NPTF THREAD	
1/4 x 1/8	PI480821S	PP480821W
1/4 x 1/4	PI480822S	PP480822W
1/4 x 3/8	PI480823S	PP480823W
3/8 x 1/4	PI481222S	PP481222W
0/0 0/0	DIA040000	DD404000W

PP481223W

PI481223S

3/8 x 3/8

JOhn Guest[®] Technical Specifications

Working Pressure and Temperature Range for Acetal Fittings (PI, SI, SM and PM Range).

Super Speedfit[®] fittings are suitable for the following pressures and temperatures.

Temp.	Pressure					
	5/32" - 5/16"	3/8" -1/2"				
	4mm - 8mm	10mm - 22mm				
Air						
- 4°F	230 psi	150 psi				
Potable Liquids	and Air					
+33°F	230 psi	150 psi				
+68°F	230 psi	150 psi				
+150°F	150 psi	100 psi				

Also suitable for vacuum

For Polypropylene Working Pressure and Temperature Range, please refer to page 5.

Depending on the tube used, under certain conditions fittings may be used at higher pressures and temperatures. Please refer to our Technical Support Department for guidance. Note 1 Bar = 14.5 PSIG.

Tube Types

Plastic Tube - Polyethylene, nylon and polyurethane conforming to the tolerances shown below. For soft tubing or thin wall tube we recommend the use of tube inserts. Braided Tube - Use of Tube to Hose Stems listed on page

9 is essential when using braided tube or hose. The use of clamps to retain braided tube on barbs is recommended.

Metal Tube (soft) - Brass, copper or mild steel conforming to the tolerances below.

Metal Tube (hard) - We do not recommend Super Speedfit fittings for hard metal or chrome plated tubes.

For stainless steel and other polished metal tubes we recommend the use of Superseal fittings. These are shown on page 14 of this catalog.

It is essential that outside diameters be free from score marks and that the tube be deburred before inserting the fitting.

Tube Tolerances

Super Speedfit[®] fittings are offered for tubes with outside diameters to the following tolerances.

Size (inches)	5/32 - 3/16	1/4 - 1/2
Tolerance (inches)	+0.001 / -0.003	+0.001 / -0.004
Size (mm)	4mm - 5mm	6mm - 22mm
Tolerance (mm)	+0.05 / -0.07	+0.05 / -0.10

Installation and System Testing

Fittings and tube should be kept clean and undamaged before use.

All tube and fittings installations must be pressure tested after installation to ensure system integrity before handing over to the final user. Refer to "How to make a connection".

Chemicals

For use with chemicals or other potentially aggressive

liquids, please contact our Technical Support Department. *Super Speedfit* fittings are not recommended for use with explosive gases, petroleum spirits, and other fuels or for central heating systems.

Collet Covers

Are available as additional security against removal of the tube or to provide a simple means of color coding. The cover is offered in a range of six colors. Please see page 23 of this catalog.



All the fittings in this catalog are produced in Food and Drug Administration (FDA) approved materials and are therefore recommended for food quality applications. The wetted surfaces of John Guest PI, PM, SI, SM, CI,

CM and NC plastic fittings, PPSV and ASV Valves, and PE Tubing are in compliance with FDA requirements for direct contact with food as detailed in 21CFR part 177.2470 for the body and 177.2600 for the 0-ring.

NSF International Standard 51 and 61.

Maximum Torque Values for Plastic Threads BSP, BSPT & NPT.

Do not overtighten plastic threaded fittings as this could cause undue stress and eventual failure. Maximum recommended torque figures are shown below.

	Threads				
	1/8" - 1/4"	3/8" - 1/2"	3/4"		
Maximum Torque	1.0ft lbs	2ft lbs	3ft lbs		
	1.5Nm	3.0Nm	4.0Nm		

John Guest recommends that OEM customers consider replacing threaded ports with the more modern Cartridge Systems.

It is recommended that all installations are checked prior to use to determine that a seal has been made.

The maximum torque figures quoted for use with Speedfit fittings are dependent on the mating thread conforming to the relevent U.S., British or International thread standard.

Maintenance and Replacement Intervals

John Guest products generally require little maintenance but as a minimum we recommend routine visual inspection. Frequency of visual inspection will depend on severity of application and risk of failure. If after visual inspection John Guest products appear damaged, cracked, charred, discolored, heat distorted or corroded, they should be replaced. Any product that is or appears to be leaking should be replaced.

Product life is affected by the severity of the application, the hostility of the working environment and contact with aggressive chemicals or liquids. It is therefore important that specific replacement intervals be considered by specifiers/users/customers based on previous service life or when failure could result in unacceptable downtime, damage or injury risk.

Cleaners and Sanitizing of Fittings

The external surfaces of John Guest products must not come into contact with oxidizing or acidic cleaners and sanitizing agents, for example (but not limited to) those below pH 4, high in sodium hypochlorite level (bleach) or containing hydrogen peroxide. Our plastic material suppliers recommend ECOLAB Oasis 133 as a suitable cleaner for the external surfaces of products manufactured by John Guest. Several different methods exist for sanitizing the internal surfaces of fluid systems, including sodium hypochlorite, hydrogen peroxide, chlorine dioxide or ozone. It is entirely the responsibility of the end user to determine if the chosen method is suitable for use with John Guest products over the planned working life of the system. However, to avoid unnecessary early failure. John Guest requires that the disinfection solution must be immediately flushed out at all draw off points with fresh, wholesome water at the end of the disinfection period. The solution must not be left in the system. Disinfection solutions must only come into contact with the internal (fluid carrying) surfaces of the system. If any other surfaces of a fitting come into contact with disinfection solution the whole fitting must be replaced immediately. Polypropylene fittings offer greater resistance to aggressive chemicals but does not have the same mechanical properties as other materials. John Guest polypropylene fittings are generally designated by the part number prefix PP or PPM.

Our material suppliers recommend ECOLAB Oasis 133 as a suitable external cleaner for products manufactured by John Guest.

Responsibility of Use

While we give a warranty against defects in manufacture or materials, it is the responsibility of the user/installer to ensure that fittings and related products are suitable for their application. The installation must be carried out correctly in accordance with our recommendations, complying with recognized codes of practice and relevant national standards, and be properly maintained. Please refer to our terms and conditions of sale.

Side Load

Fittings should not be subject to excessive side loads and they should not be used as support brackets. Tubing and fittings should be adequately supported to prevent excessive side loading.

Product Selection and Installation

John Guest fittings and related products are specifically designed and manufactured by John Guest to the Technical Specifications set out in the John Guest Product Catalog. All John Guest fittings and related products should be selected, installed, used and maintained in accordance with these Technical Specifications. It is the customer's/user's responsibility to ensure that John Guest fittings and related products are suitable for their intended applications, and are properly installed and maintained and are used in accordance with the Technical Specifications. It is also the customer's/user's responsibility to provide its customers with any relevant technical information about John Guest products it supplies them.

The company has a policy of continuous research and development and reserves the right to amend without notice the specification and design of all products illustrated in this catalog. John Guest reserves the right to change the color and shape of products. Photographs are for illustration purposes only.

Subject to our Terms and Conditions of Sale shown on page 36-37.

John Guest USA, Inc. is not responsible for misprints or typographical errors.

J Speedfit[®]



The PEI Range of JG Twist & Lock® Fittings is offered in 1/2", 3/4" and 1" CTS sizes. The fittings are manufactured from high quality engineered plastic with EPDM O-Rings. Speedfit Push-in System is suitable for hot and cold water plumbing applications.

Detailed Technical Information shown on page 36.

Prices subject to change without notice.

TEE



BAG BOX QTY QTY 25 2 10 5

ELBOW

	PART NO.	SIZE CTS	BAG QTY	BOX QTY	
and the	PEI0320 PEI0328 PEI0336	1/2" 3/4" 1"	5 5 1	40 20 10	

REDUCING ELBOW



COUPLER



PART NO.	SIZE CTS	BAG QTY	BOX QTY	
PEI0420	1/2"	5	40	
PEI0428 PEI0436	3/4" 1"	5 1	25 15	

REDUCER



PART NO.	SIZE	BAG	BOX
	STEM x CTS	QTY	QTY
PEI062820	3/4" x 1/2"	10	50
PEI063628	1" x 3/4"	5	30

REDUCING COUPLER

	0	2
6	J.	P

PART NO.	SIZE CTS	BAG QTY	BOX QTY
PEI202820	3/4" x 1/2"	5	30
PEI203628	1" > 0/4"	5	15

STEM ELBOW

1	PART NO.	SIZE STEM x CTS	BAG QTY	BOX QTY
1		4/011 4/011	40	60
2	PEI222020	1/2" x 1/2"	10	60

REDUCING TEE



BOX QTY	BAG QTY	SIZE CTS	PART NO.
15	5	3/4" x 3/4" x 1/2"	PEI3028A
20	5	3/4" x 1/2" x 1/2"	PEI3028B
20	5	1/2" x 1/2" x 3/4"	PEI3028C
15	5	3/4" x 1/2" x 3/4"	PEI3028D
10	1	1" x 1" x 3/4"	PEI3036A
20 20 15	5 5	3/4" x 1/2" x 1/2" 1/2" x 1/2" x 3/4" 3/4" x 1/2" x 3/4"	PEI3028B PEI3028C PEI3028D

Sizes are listed in the following



FEMALE CONNECTOR

1	Ch Harry	PART
	1	PSEI4 PEI45

RT NO.	SIZE CTS X NPS	BAG QTY	BOX QTY	
SEI452826	3/4" x 3/4"	5	40	
EI452034	1/2" x 1/2"	5	50	

STACKABLE TEE

1	PART NO.	SIZE CTS	BAG QTY	BOX QTY
1	PEI532020	1/2" x 1/2" x 1/2"	5	30
13	PEI532820	3/4" x 3/4" x 1/2"	5	20
	PEI532828	3/4" x 3/4" x 3/4"	1	15





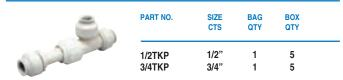
SLIP CONNECTOR/BURST PIPE REPAIR FITTING

PART NO.	SIZE CTS	BAG QTY	BOX QTY	
1/2SCP 3/4SCP	1/2" 3/4"	1 1	5 5	

A quick and easy method of replacing burst or damaged pipe without the need to alter existing pipe work.

J Speedfit

TEE INSTALLATION KIT



Note Tee Installation Kits do not have IAPMO or ICC approval.

Provides a simple method of breaking into and branching off a rigid run without altering existing pipe work.

END CAP

PART NO.	SIZE	BAG QTY	BOX QTY
PSEI4620	1/2"	10	150
PSEI4628	3/4"	5	80
PEI4636	1"	5	30
PSEI4620B (Blue)	1/2"	10	150
PSEI4620R (Red)	1/2"	10	150
PSEI4628B (Blue)	3/4"	5	80
PSEI4628R (Red)	3/4"	5	80

FEMALE CONNECTOR



PART NO.	SIZE O.D. X UNEF	BAG QTY	BOX QTY	
PSEI6012U9	3/8" x 9/16"-24	10	200	
9/16 – 24 UNEF	= 3/8 Compressi	on Thre	eads	

SIZE

CTS x NPS

1/2" x 1/2"

BAG

OTY

10

BOX

ΟΤΥ

50

FEMALE SWIVEL CONNECTOR

	PART NO.	SIZE CTS x NPS	BAG QTY	BOX QTY	
	PEISTC2034	1/2" x 1/2"	10	50	

Hand tighten only, no spanner required

FEMALE SWIVEL ELBOW




Hand tighten only, no spanner required

FEMALE BALLCOCK CONNECTOR

-	PART NO.	SIZE CTS x UNS	BAG QTY	BOX QTY	
0	PEISTC20C75	1/2" x 7/8" - 15/16"	10	50	

Connects to toilet fill valve. Hand tighten only, no spanner required

FEMALE SWIVEL ELBOW (GARDEN HOSE THREAD)



FEMALE BALLCOCK ELBOW

PA



ART NO.	SIZE CTS x UNS	BAG QTY	BOX QTY		
EIBTC20C75	1/2" x 7/8" - 15/16"	10	50		
ts to toilet fill valve	9.				

CTS SIZES

Hand tighten only, no spanner required

MALE CONNECTOR



PART NO.	SIZE CTS x NPT	BAG QTY	BOX QTY	
PSEI012024	1/2" x 1/2"	10	80	
PSEI012026	1/2" x 3/4"	5	60	
PSEI012826	3/4" x 3/4"	5	50	
PSEI013626	1" x 3/4"	2	30	
PSEI013628	1" x 1"	2	20	

MALE FIXED ELBOW



PART NO.	SIZE CTS	BAG QTY	BOX QTY	
PSEI482024	1/2" x 1/2"	5	60	

SHUT OFF VALVE •



NEW

Firm 1/4 turn handle, prevents unwanted movement. Includes indicator arrow showing off position and 2 interchangeable buttons for color coding hot & cold water.





ESR-1931 PMG-1033 Dezincification Resistant

BRASS MALE CONNECTOR



PART NSF 61	SIZE CTS x NPT	BAG QTY	BOX QTY	
MWI012024LF MWI012026LF	1/2" x 1/2" 1/2" x 3/4"	5 5	100 100	
MWI012026LF	3/4" x 3/4"	5	50	

BRASS MALE STEM ADAPTER

	PART NO.	SIZE CTS x NPT	BAG QTY	BOX QTY	
	MWI052024LF MWI052826LF		10 1	100 40	

STANDARD BRASS

WING BACK ELB	OW)
	PART NO.	SIZE CTS x NPT	BAG QTY	BOX QTY	
(10)	WBI2024	1/2" x 1/2"	1	20	_
E.	Not for potable	water application	ıs.		J

BLACK CTS JG TWIST & LOCK® FITTINGS



The Black PEI Range of Twist & Lock Fittings is offered in ³/₄" and 1" CTS sizes. They have been specifically designed for Water Filtration/Softener Installs; however, they are also suitable for Marine and R.V. applications. The fittings are manufactured from high quality engineered plastic with EPDM O-rings. Speedfit Push-in system is suitable for hot and cold water plumbing applications.

Detailed Technical Information shown on page 36. Prices subject to change without notice. Not Suitable for gas.

CONNECTOR

PART NO.	SIZE CTS	BAG QTY	BOX QTY	
PEI0428E PEI0436E	3/4" 1"	5 1	25 15	

PART NO.

PEI0328E

PEI0336E

ELBOW



TEE



PART NO.	SIZE CTS	BAG QTY	BOX QTY	
PEI0228E	3/4"	2	10	
PEI0236E	1"	5	5	

SIZE

CTS

3/4"

1"

BAG

QTY

5

1

вох

QTY

20

10

PLUG IN ELBOW



PART NO.	SIZE CTS x STEM	BAG QTY	BOX QTY	
PEI222828E	3/4" x 3/4"	5	25	
PEI223636E	1" x 1"	10	25	

MALE CONNECTOR



PART NO.	SIZE CTS x NPT	BAG QTY	BOX QTY
PSEI012024E	1/2" x 1/2"	10	80
PSEI012026E	1/2" x 3/4"	5	60
PSEI012826E	3/4" x 3/4"	5	50
PSEI013626E	1" x 3/4"	2	30
PSEI013628E	1" x 1"	2	20
Only to be us	od with motiv		stic thro

Only to be used with mating plastic threads.

MALE STEM ADAPTER

PART NO.	SIZE CTS x NPT	BAG QTY	BOX QTY	
PSEI052826E PSEI053628E	3/4" x 3/4" 1" x 1"	10 10	60 40	

Only to be used with mating plastic threads.

EW SHUT-OFF VALVE



Firm ¹/₄ turn handle, prevents unwanted movement. Includes indicator arrow showing off position and 2 interchangeable buttons for color coding hot and cold water.



MALE FIXED ELBOW



PART NO.	SIZE CTS x NPT	BAG QTY	BOX QTY	
PSEI482024E	1/2" x 1/2"	5	60	
Only to be use	ed with mati	ng pla	stic thre	ads.

FEMALE CONNECTOR



PART NO.	SIZE	BAG	вох	
AIT NO.				
	CTS x NPS	QTY	QTY	
PSEI622838E	3/4" x 1"	TBA	TBA	
PSEI62363AE	1" x 1 1/4"	TBA	TBA	
Hand tighten o	nly for plas	tic mat	ing thre	ads.

FEMALE ELBOW CONNECTOR

NPS THREADS

NPS THREADS



PART NO.	SIZE CTS x NPS	BAG QTY	BOX QTY	
PSEI632838E	3/4" x 1"	TBA	TBA	
PSEI63283AE	3/4 x 1 1/4"	TBA	TBA	
PSEI63363AE	1 x 1 1/4"	TBA	TBA	
Hand tighton (only for place	tic mat	ing throe	ade

Hand tighten only for plastic mating threads.

STEM ELBOW



STEM CONNECTOR

PART NO.	SIZE CTS x STEM	
*	1" x 1 1/4"	

*Available through Clack Distributors.

REDUCER COUPLER



J Speedfit[®]



Flexi Hoses

The PSFC Range of push-fit flexi hose have been designed for the connection of plastic and copper pipe, for use in a variety of applications including water softener and water heater installations. Hoses are offered in 3/4" and 1/2" CTS x 3/4" NPSM male threads x 18" long. Hoses are double crimped for greater reliability.

Flexi hoses provide fast and easy installations, they are corrosion resistant, lead-free complaint.

Working Pressures and Temperatures

Water

Max. 125 psi, Min. 20 psi Max. 60°F, Min 40°F

Prices are subject to change without notice.



ASSE A.112.18.6-2009 CSA B125.6-2009







BRASS FLARE FEMALE CONNECTOR



PSFC28C2818E	3/4 x	3/4	x 18"	1	100
PART NO.	CTS	CTS	LENGTH	QTY	QTY
				BAG	BOX
PSFC20N3618E	1/2 x	3/4	x 18"	1	200
PSFC28N3618E	3/4 x	3/4	x 18"	1	200
PART NO.	CTS	NPSM	LENGTH	QTY	QTY
				BAG	BOX

JG Speedfit [®] Technical Checklist

CTS - SPEEDFIT TWIST & LOCK® (PEI AND PSEI RANGE) FOR PRODUCTS LISTED ON PAGES 32-34.

Fittings and pipe should be kept clean and undamaged before use.

- Sizes: 1/2" to 1" CTS.
- **Pipes:** Speedfit fittings can be used with: PEX, Copper and CPVC Pipes conforming to ASTM Standards.
- Speedfit fittings cannot be used on stainless steel pipe.
- Standards: Speedfit products are designed and manufactured under a fully integrated system assessed by B.S.I. to BS EN ISO9001. Speedfit PEI and PSEI Fittings and Speedfit PEX Pipe are also NSF-14 and NSF-61, IAPMO and ICC listed.
- Do not use for gas, fuel oil or compressed air applications.
- Working pressures and temperatures:

Application	Max. Pressure	Max. Temperature
Water	160 psi	73° F
Water	100 psi	180° F
Water	80 psi	200° F

- Burst Pressure (fittings): Speedfit fittings used with copper or Speedfit PEX Pipe will withstand pressures well in excess of normal service conditions.
- Insulation: Comply with code requirements.
- Minimum bend radius (PEX):

	_
<i>Min radius</i> 7" 9"	

 Clip spacing (in inches): For surface mounted pipes.

	Clip Spacing				
Pipe Diameter	Horizontal Run	Vertical Run			
1/2" CTS	16"	20"			
3/4" CTS	20"	30"			
1" CTS	30"	36"			

- Expansion (PEX Pipe): 1% on length between 68°F and 180°F.
- Flow rates: Comparable with metal systems.
- Cleaners, inhibitors and descalents: For advice on the use of additives such as corrosion inhibitors, the additive manufacturers should be consulted.
- Paint and Chemicals. Only use water or oil based paint. DO NOT ALLOW CONTACT WITH cellulose based paints, paint thinners or strippers, solder flux or acid based descalents or aggressive household cleaning products.
- **Solder Flux:** No fluxes of any type should come into contact with Speedfit products. Extreme care should be taken to ensure that no such contact takes place.
- Chlorine. Speedfit[®] is suitable for use with water supplies containing up to 4ppm of chlorine.
- Exposure to light: Speedfit products, when used indoors, are not affected by sunlight. When used outdoors, protect from ultraviolet light by lagging or painting.
- Pipe clips: Pipe clips should not be fitted any closer than 2.5 inches from the end of the fitting. Pipe should be adequately supported by pipe clips to prevent undue stress (side load) on fittings.
- **Pipe inserts: Plumbing:** John Guest recommends the use of pipe inserts for PEX pipe connections with John Guest Speedfit products in Standard Residential Plumbing (hot and cold water) installations.

Pipe inserts: Heating: John Guest requires the use of pipe inserts for PEX pipe connections with John Guest Speedfit products in all Heating installations.

- Metal joists: When 'cabling' plastic pipe through metal joists, ensure rubber grommets are in place to prevent damage to the pipe.
- **Connection to boilers:** A minimum 36 inches run of copper pipe must be installed between the hot water heater and the Speedfit system.
- Connection to Hot Water Heater: A minimum 18 inches run of copper pipe must be installed between the hot water heater and the Speedfit System.
- Connection to copper pipe: 18 inches is the minimum distance to make a solder connection on copper pipe inserted into a Speedfit fitting. Ensure that no solder flux comes into contact with the fitting.
- Concrete and masonry: Speedfit pipe and fittings can be laid in concrete and masonry providing they are installed in conduit pipe with access boxes for the fittings. This is to enable the pipe to expand and provide accessibility for both pipe and fittings. Fittings and pipe should be removable for possible replacement. Insulation is also recommended to protect against heat loss and the effects of frost. Fittings not to be used underground.
- Electrical continuity: If Speedfit is used in an existing metal system, electrical continuity must be reinstated.
- Disinfection of Hot and Cold Water Systems. Speedfit[®] can be disinfected after installation or as part of a routine maintenance program. The disinfection procedure must comply with code requirements. Only disinfection solutions specifically recommended as suitable for contact with plastic plumbing systems and, where necessary, employing specialist contractors may be used with Speedfit[®].
- System testing: To ensure the pipework and fittings have been installed correctly, whether it be on a new or extended system, it is essential that the system be checked and hydraulically wet tested. Testing should be at 30 psi for 10 minutes and 150 psi for 10 minutes. This testing, combined with other relevant checks, should reveal installation problems and is regarded as good plumbing practice. However, system testing should not be regarded as a substitute for correct installation (see also "Making a Good Connection").
- **System flushing:** As is usual practice for any plumbing installation, flushing of the system prior to the use of Speedfit is recommended to remove any contaminants/chemical residue from elsewhere in the system.
- Vermin: Speedfit products will need special protection in vermin infested areas.

• Tube insertion depths:

	1/2" CTS	3/4" CTS	1" CTS
Twist and Lock Fittings	1 1/4"	1 5/8"	1 5/8"
Test Caps	1 1/8"	1 1/2"	1 1/2"
Brass Fittings	1 1/8"	1 1/2"	1 1/2"

• Side Loads: Fittings should not be subject to excessive side loads and they should not be used as support brackets. Tubing should be adequately supported to prevent excessive side loading.

· Maximum torque values of threads: in Ft Ilbs

		1/2" NPT	3/4" NPT	1" NPT
Plastic	NPT	2	3	3
Metal	NPT	3	4	4

It is recommended that all installations are checked prior to use to determine that a seal has been made.

John Guest USA, Inc. is not responsible for misprints or typographical errors.

TERMS AND CONDITIONS

The products described in this document are hereby offered for sale to be established by John Guest (USA) Inc., its subsidiaries and its authorized distributors. This offer and its acceptance by any customer (the "Buyer") shall be governed by all of the following Terms and Conditions. Buyer's order for any item described in this document, when communicated to John Guest (USA) Inc., its subsidiaries or an authorized distributor (the "Seller") verbally or in writing, shall constitute acceptance of this offer.

1. Terms and Conditions of Sale. All descriptions, quotations, proposals, offers, acknowledgments, acceptances and sales of the Seller's products are subject to and shall be governed exclusively by the terms and conditions stated herein (the "Agreement"). The Buyer's acceptance of any offer to sell is limited to the terms and conditions in the Agreement. Any terms or conditions in addition to, or inconsistent with those stated in the Agreement, proposed by the Buyer in any acceptance of an offer by the Seller, are hereby objected to. No such additional, different or inconsistent terms and conditions shall become part of the agreement between the Buyer and the Seller unless expressly accepted in writing by the Seller. The Seller's acceptance of any offer to purchase by the Buyer is expressly conditioned upon the Buyer's assent to all the terms and conditions in this Agreement, irrespective of any terms in addition to, or inconsistent with those contained in the Buyer's offer. Acceptance of the Seller's products shall in all events constitute such assent.

2. Documents. Unless provided otherwise in the Agreement, all catalog descriptions, illustrations, drawings and literature or independently submitted estimates of performance, weights and measurements or other specifications provided by the Seller are mere approximations and the Seller reserves the right to alter or amend the same at any time. The Seller reserves the right to correct clerical or technical errors in the contract documents. The Buyer shall furnish with his order all necessary specifications and information. The Seller takes no responsibility for goods manufactured, priced or delivered not in accordance with the order or the specifications unless the Buyer's order and specifications are clear and correct.

3. Prices. Unless otherwise provided, all prices contained in our quotations and written acceptances are ex works and do not include the cost of packing. All orders are accepted on the condition that all such prices are subject to revision by the Seller at any time before the goods are dispatched to take account of any price change. In the event that the Buyer does not place the entire order quoted by the Seller for the Buyer, the Seller reserves the right to revise its prices. The Seller also reserves the right to revise its prices if the Buyer modifies the specification or quantity of the goods, or the delivery requirements after the order has been accepted by the Seller.

4. Advice. All advice given in connection with the Seller's goods is provided without charge to the Buyer. Any advice and assistance given by the Seller to the Buyer is given at the Buyer's risk and the Seller shall not be liable for any loss, damage or claim arising therefrom.

5. Payment. (a) Unless otherwise provided in the Agreement, or explicitly agreed upon in writing by the Seller, payment is due in full 30 days from date of shipment of the items purchased herein under. (b) In the case of an installment contract, deliveries or parts, payment for each installment delivery or part shall be made under sub-clause (a) as if the same constituted a separate agreement. (c) Amounts not timely paid shall bear interest at the rate of 2-1/2% above the Seller's bank's prime rate from time to time in force. (d) A bank fee shall apply to all payments received via wire transfer. (e) Payments made with a credit card shall incur a 2% bank fee. (f) In the event that the Buyer fails within one calendar month of the date for payment to effect any payment which may be due under the Agreement, or if the Buyer becomes insolvent or commits any act of bankruptcy or contemplation of liquidation, the Seller will be entitled, without prejudice to the Seller's other rights, to terminate the Agreement or any unfulfilled part thereof, or at the Seller's option to make partial deliveries.

6. Modifications and Cancellations. This Agreement is not subject to oral modification or cancellation. A Buyer's request for modification or cancellation will not be incorporated into the Agreement unless the request is accepted by the Seller in a writing that amends the Agreement. Acceptance of any such requested modification or cancellation shall be at the Seller's discretion and shall be upon such terms and conditions as the Seller may require.

7. Handling Charge. Goods supplied in accordance with the Buyer's order may later be returned to the Seller at the Seller's discretion provided the return is

pre-authorized, in writing and the merchandise is unused, in original packages, unaltered, clean and no older than 60 days from the date of shipment by the Seller. The Buyer shall pay to the Seller a handling charge of 25% of the purchase price of the returned goods. A copy of the original invoice for the merchandise must accompany all returns.

8. Delivery. (a) Any delivery dates quoted are approximate only and the Seller shall have no liability for any delays in delivery. (b) Unless provided otherwise, delivery of the goods shall be made when the Seller has notified the Buyer that the goods are ready for dispatch. Regardless of the method of delivery, delivery shall be made F.O.B. Seller's plant, where the risk of loss shall thereupon pass to the Buyer upon the Seller's delivery to a carrier. Notwithstanding that the Seller's prices are exworks, the Seller is prepared by special contract to procure carriage or freight and insurance on behalf of the Buyer and at Buyer's cost in which event the Seller shall be under no liability for damage in transit or loss or damage to the goods beyond the point at which the Seller contracts to deliver the same. (c) Seller will not make drop shipments.

9. Inspection and Rejection. (a) The following provisions shall apply in relation to all deliveries of goods: the Seller shall not be held liable for any claims of damage in transit, shortage of delivery or loss of goods, unless in the case of shortage of delivery, a separate notice in writing is given to the carrier concerned and to the Seller within three (3) days of the receipt of the goods, followed by a complete claim in writing within five (5) days of receipt of the goods and in the case of loss of goods, a separate notice in writing is given to the carrier concerned and to the Seller and a complete claim in writing made within thirty (30) days of the date of consignment. The Buyer must inspect the goods on arrival from the carrier, however, where goods are accepted from the carrier concerned without being inspected, the delivery book of the carrier concerned must be signed "not examined". The Seller shall have the right to inspect the goods at the Buyer's premises in respect to any such claims made by the Buyer and the Buyer shall retain such goods until the Seller has inspected such goods or until the Seller has notified the Buyer that the Seller does not wish to inspect such goods. Any breach of these conditions in this provision shall serve as a waiver to any claim brought by the buyer. (b) Without prejudice to the Seller's other rights, should the Buyer fail for any reason to send the Seller forwarding instructions within ninety (90) days after the date of the Seller's notification that the goods are ready for dispatch or to accept delivery of the goods, the Seller shall be entitled at the Buyer's risk and expense to store the goods and/or to procure or effect storage of the goods elsewhere. Goods so stored shall be paid for as if they had been dispatched and/or accepted.

10. Special Tooling. Where it is necessary for the Seller to manufacture or to purchase special tooling, including without limitation tools, dies, jigs, mandrills, fixtures, molds, and patterns in order to execute a contract, the Buyer will be charged with a proportion of the cost of such special tools. Such special tooling shall be and remain the Seller's property notwithstanding payment of any charges made by the Buyer. In no event will the Buyer acquire any interest in apparatus belonging to the Seller which is utilized in the manufacture of the items sold hereunder, even if such apparatus has been specially converted or adopted for such manufacture and notwithstanding any charges paid by the Buyer therefore. Unless otherwise agreed, the Seller shall have the right to alter, discard or otherwise dispose of any special tooling or other property in its sole discretion at any time.

11. Test and Performance. (a) The Seller's goods are, where practicable, submitted to the Seller's standard test before delivery. If special tests are required, these shall be made at the Seller's premises unless otherwise agreed, and will be subject to an extra charge. (b) The Seller accepts no liability for failure to attain any performance figures quoted by the Seller unless the Seller specifically has guaranteed them with an agreed sum as liquidation damages and the Buyer has suffered actual loss by reason of the failure to attain the figures quoted. (c) Any particulars of weights and measurements, power and consumption, power output or performance relating to the goods and like matters furnished by the Seller to the Buyer in the Seller's catalogs, literature or otherwise, are approximate and are intended only to present a general idea of the goods to be supplied and unless previously agreed specifically in writing shall not form part of the Agreement.

12. Buyer's Property. Any designs, tools, patterns, materials, drawings, confidential information or equipment furnished to the Seller by the Buyer, or any other items which become the Buyer's property, may be considered obsolete and may be destroyed by the Seller after two (2) consecutive years have elapsed without the Buyer placing an order for the items which are manufactured using such property. The Seller shall not be responsible for any loss or damage to such property while it is in the Seller's possession or control.

13. Taxes. Unless otherwise indicated, all prices and charges are exclusive of excise, sales, use, property, occupational or like taxes which may be imposed by any taxing authority upon the manufacture, sale or delivery of the items sold hereunder. If any such taxes must be paid by the Seller, or if the Seller is liable for the collection of such tax, the amount thereof shall be in addition to the amounts for the item sold. The Buyer agrees to pay all such taxes or to reimburse the Seller therefore upon receipt of its invoice. If the Buyer claims exemption from any sales, use or other tax imposed by any taxing authority, the Buyer shall promptly indemnify and hold the Seller harmless from and against any such tax, as well as any interest or penalties thereon which may be assessed if the items are held to be taxable.

14. Warranty. (a) The Seller warrants that the items sold hereunder shall be free from defects in material or workmanship at the time of shipment by the Seller. The Seller warrants that if within 12 months of delivery of the goods to the Buyer the Buyer returns immediately to the Seller's premises any of the said goods which the Buyer believes to be defective, carrier paid, properly packed and clearly marked with the Buyer's full name and address and any other information such as serial numbers which may be necessary to enable the goods to be identified, together with a complete description of the respects in which it is alleged that the goods are defective, they will be repaired or new goods will be supplied in exchange and the goods so repaired or such new goods will be delivered to the Buyer free of charge at the Seller's premises provided that the foregoing warranty shall only be applicable if upon demand by the Seller, the Buyer proves to the Seller's satisfaction: (i) that the defect was due solely to defective workmanship; (ii) that no alterations or repairs have been made to the goods except with the Seller's written consent; (iii) that the defect was not caused by any act of the Buyer or its agents; and (iv) that the defect was not caused by any matter beyond the reasonable control of the Seller, including, without limitation, accident or normal wear and tear. (b) For John Guest PEI, MWI and PSEI Series Plumbing products and Speedfit PEX Pipe only, the warranty period contained in sub-paragraph (a) may be extended to 300 months (25 years) from date of delivery of the goods to the Buyer provided that, in addition to all other requirements, Seller's products are: (i) used in domestic plumbing applications; (ii) Installed by a Licensed Contractor, Plumber or qualified equipment installation professional; and (iii) Installed and operated in accordance with published John Guest technical specifications. (c) All costs and expenses, including freight charges, customs duties, and insurance incurred in returning the goods to the Seller's premises in accordance with this provision shall be paid by the Buyer. The benefit of this warranty shall not be assignable by the Buyer. (d) The warranty contained in sub-paragraphs (a) and (b) above does not extend to any goods not manufactured by the Seller even though supplied by the Seller nor does it extend to any second-hand or reconditioned goods nor does it extend to components manufactured by the Seller but installed, attached or welded by the Buyer or his customer on equipment not manufactured by the Seller. Goods not manufactured by the Seller carry only the warranty (if any) of their makers and the Buyer is entitled to the benefit thereof only so far as the Seller has the power to transfer it. (e) This warranty comprises the sole and entire warranty pertaining to items provided hereunder; the Seller makes no other warranty, guarantee, or representation of any kind whatsoever. All other warranties, including but not limited to, merchantability and fitness for purpose, whether expressed or implied, or arising by operation of law, trade usage, or course of dealing are hereby disclaimed. (f) Notwithstanding the foregoing, there are no warranties whatsoever on items built or acquired wholly or partially to the Buyer's designs or specifications.

15. Limited Remedy. The Seller's liability arising from or in any way connected with the items sold or this Agreement shall be limited exclusively to repair or replacement of the items sold. In no event shall the Seller be liable to the Buyer or any 3rd party for any incidental, consequential or special damages of any kind or nature whatsoever, including but not limited to lost profits arising from or in any way connected with this agreement or items sold hereunder, whether alleged to arise from breach of contract, express or implied warranty, or in tort, including without limitation, negligence, failure to warn or strict liability.

16. Indemnity for Infringement of Intellectual Property Rights. (a) The Buyer shall defend and indemnify the Seller against all actions, claims, demands, penalties and costs by 3rd parties in tort, or for infringement, or alleged infringement, of patents, trademarks, copyrights, trade dress, trade secret or other rights of any 3rd party resulting from the goods manufactured in accordance with the Buyer's specifications or based on any information provided by the Buyer. The Buyer will defend any action against the Seller for title, patent, trademark, copyright infringement, or other claimed by a 3rd party at the Buyer's sole cost and expense. (b) The Seller shall have no liability for infringement of any patents, trademarks,

copyrights, trade dress, trade secrets or similar rights except as provided in this provision. The Seller will defend and indemnify the Buyer against allegations of infringement of US patents, US trademarks, copyrights, trade dress and trade secrets ("Intellectual Property Rights"). The Seller will defend at its expense and will pay the cost of any settlement or damages awarded in an action brought against the Buyer based on an allegation that an item sold pursuant to this contract infringes the Intellectual Property Rights of a 3rd party. The Seller's obligation to defend and indemnify the Buyer is contingent on the Buyer notifying the Seller within 10 days after sole control over the defense of any allegations or actions, including all negotiations for settlement or compromise. If an item sold hereunder is subject to a claim that it infringes the Intellectual Property Rights of a 3rd party, the Seller may, at its sole expense and option, procure for the Buyer the right to continue using said item, replace or modify said item so as to make it non-infringing, or offer to accept return of said item and return the purchase price less a reasonable allowance for depreciation. Notwithstanding the foregoing, the Seller shall have no liability for claims of infringement based on information provided by Buyer, or directed to items delivered hereunder for which the designs are specified in combination or use in a system of any item sold hereunder. The foregoing in this provision shall constitute the Seller's sole and exclusive liability and the Buyer's sole and exclusive remedy for infringement of Intellectual Property Rights.

17. Lien. In addition to any right of lien to which the Seller may by law be entitled, the Seller shall have a general lien on all goods of the Buyer in the Seller's possession (although such goods or some of them may have been paid for) for the unpaid price of any other goods sold and delivered to the Buyer by the Seller under the same or other contracts.

18. Waiver. The Seller's rights shall not be affected or restricted by any indulgence or forbearance granted to the Buyer. No waiver by the Seller of any breach shall operate as a waiver of any later breach.

19. Force Majeure. The Seller shall be excused from performing any of its obligations under this Agreement which are prevented or delayed by any occurrence not within the reasonable control of the Seller, including but not limited to, accidents, acts of God, destruction or damage to the goods or the Seller's manufacturing plant, delays or failures in delivery of carriers or suppliers, shortages of materials, strikes or other labor matters, floods, earthquakes, fire, riots, explosions, or any regulations, rules, ordinances or orders of any governmental authority, federal, state or local, whether such cause exists at the date of the order or not.

20. Buyer's Representation of Solvency. The Buyer hereby represents that as of the signing of this Agreement it was not insolvent within the meaning of the Uniform Commercial Code or the Bankruptcy Laws of the United States.

21. Assignment and Delegation. The rights and obligations of the parties under this Agreement may not be assigned or delegated, except on the express written consent of the other party to the assignment or delegation.

22. Integration. The rights and obligations of the parties and the terms and conditions set forth herein, together with any amendments, modifications and any different terms and conditions expressly accepted by the Seller in writing, shall constitute a complete and exclusive statement of the terms of this Agreement. This Agreement supersedes not only all prior agreements, but also oral agreements made contemporaneously with the execution of this Agreement. All such materials may not be used to supplement, explain, or contradict the terms of this Agreement.

23. Severability. If any of these conditions or any part thereof purports to exclude or restrict or limit any liability and such exclusion or restriction or limitation is prohibited or rendered void or unenforceable by any legislation to which it is subject, or is itself prohibited or rendered void or unenforceable by any legislation to which it is subject, then the exclusion restriction or limitation on the condition or part thereof in question shall be so prohibited or rendered void or unenforceable and the validity or enforceability of any other part of these provisions shall not thereby be affected.

24. Governing Law/Limitation on Actions. The terms, conditions, rights, and obligations under this Agreement shall be construed under the laws of the State of New York, without regard to principles of conflicts of laws. No actions arising out of the sale of the items sold hereunder or this Agreement may be brought by the Buyer more than two (2) years after such cause of action accrues.

John Guest Companies



John Guest USA, a world-leading supplier of Fluid System Products, located in Northern New Jersey, is part of a progressive and professional organization with multiple locations worldwide. For over 30 years the John Guest organization has built its reputation by providing high quality products and high levels of customer service.

Through a strong commitment to growth and innovation, John Guest USA will continue to serve its community and customers well into the future.

John Guest USA, Inc. distributes its products across North, Central, and South America, the Caribbean, and the US Virgin Islands.



John Guest USA Inc.

180 Passaic Avenue Fairfield, NJ 07004 Web: www.johnguest.com Email: info@johnguest.com Email Orders: jgusa.orders@johnguest.com Toll Free: 800.945.4872 Tel.: 973.808.5600 Fax: 973.808.5036



📉 💋 John Guest Ltd.

Horton Road, West Drayton, Middlesex, UB7 8JL, England. Tel: (44) (1) (895) 449233 Fax: (44) (1) (895) 420321



John Guest France S.A.

143-147 Avenue Charles Floquet, Parc Gustave Eiffel, 93593 Le Blanc Mesnil. Cedex. FRANCE. Tel: (33) (1) 48 65 52 29 Fax: (33) (1) 48 65 43 40



John Guest GmbH

Ludwig-Erhard-Allee 30, D-33719 Bielefeld, GERMANY Tel: (49) (521) 972 560 Fax: (49) (521) 972 5680



John Guest Czech s.r.o. Vrbenska 2290, CZ - 37001 Ceske Budejovice, CZECH REPUBLIC.

Tel: (420) (387) 002 040 Fax: (420) (387) 002 048



John Guest Polska Sp. z.o.o.

Ul. Starolecka 7, 61-361, Poznan, POLAND. Tel: (48) (61) 87 80 408 Fax: (48) (61) 87 80 285



John Guest s.r.l.

Via Vicenzo Lancia 13, 10038 Casabianca-Verolengo (Torino), ITALY. Tel: (39) (011) 957 5880 Fax: (39) (011) 957 6144



John Guest s.l.

C/ de La Electronica No.7, Poligono Industrial La Ferreria, Montcada i Reixac, 08110 Barcelona, SPAIN. Tel: (34) (93) 575 0027 Fax: (34) (93) 575 0178



John Guest Korea Ltd

Unit 552-27 Kajwa Dong, Seo Ku, Incheon City, 404-812 Korea. Tel: (82) (32) 584 3370 Fax: (82) (32) 584 3372



John Guest Pacific Ltd P.O. Box 19553. 606 Rosebank Road. Avondale. Auckland, NEW ZEALAND. Tel: (64) (9) 8281353 Fax: (64) (9) 828 5927

John Guest Pacific Ltd

