Arrow Hart color coded industrial grade L5-20 locking devices

F	Project Name:	Prepared By:		
F	Project Number:	Date:		
	Catalog Number:	Type:		



Photography is for reference only.

Description

20A, 125V/AC, 2-Pole, 3-Wire NEMA L5-20 = Yellow indicates 125 V/AC





Design features for plug & connector

- All nylon construction
- EPDM gasket seals cord hole from dust and debris
- · Back wire terminal clamps for easy secure wiring
- Individual wiring compartments with tapered channel for easy insertion of wires
- Clear cover over wiring compartments allows easy inspection of wiring terminations
- Rating printed on side of device
- Double dovetail cord clamps with reversible inserts provide secure cord retention over a full range of cord diameters

Design features for receptacle

- · Rugged glass filled nylon body
- Clearly marked rating, NEMA configuration and approval listings on receptacle face
- One piece brass contacts offer superior performance and minimal heat rise
- · Back and side wiring terminal clamps for easy, secure wiring

Design features for flanged inlet & outlet

- All nylon construction
- Mounting holes interchangeable with competitive units
- · Back wire terminal clamps for easy, secure wiring
- Individual wiring compartments with tapered channel for easy insertion of wires

Table 1. NEMA L5-20 Color Coded Industrial Grade Locking Devices

	Catalog No. Description		Amps	Volts	Color
☐ AHCL520P C		Color coded ultra grip plug	20	125	Yellow & Black
AHCL520C Color coded ultra grip connector		20	125	Yellow & Black	
	☐ AHCL520R	Color coded single receptacle	20	125	Yellow & Black
□ AHCL520FO (Color coded flanged outlet	20	125	Yellow & Black
	☐ AHCL520FI	Color coded flanged inlet	20	125	Yellow & Black

Compliances, specifications and availability are subject to change without notice.



Project Name:	Prepared By:
Project Number:	Date:
Catalog Number:	Type:

Applications

The new Eaton Arrow Hart color coded locking devices are designed specifically to improve safety and increase labor savings on the job site. Eaton's color coded locking devices are an industry-first solution that uses the six voltage rating color codes consistent with IEC 60309 standards for plugs, connectors, inlets/outlets and receptacles. Color coded locking devices are available in standard NEMA configurations for 20A and 30A applications. Plugs and connectors are built with a durable nylon shell and body to provide long lasting, dependable service in commercial and industrial environments—their ergonomic design has a comfortable feel, and the double dovetail cord clamps with reversible inserts provide secure cord retention over a full range of cord diameters.

Table 2. Specifications

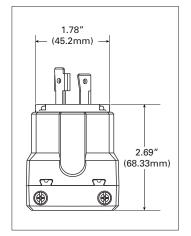
Catalog No.	AHCL520 Series		
Device Type	Plug & Connector	Color Coded Single Receptacles	Flanged Inlet & Outlet
NEMA Config	NEMA L5-20	NEMA L5-20	NEMA L5-20
Wiring Type	Back wire	Back & side wire	Back wire
Environmental Specifications	Flammability: Meets UL94 requirements; V2 rated -40°C to 60°C (-40°F to 140°F) Temperature Rating: -40°C (w/o impact) to 60°C (-40°F to 140°F) -25°C (w/impact) to 60°C (-40°F to 130°F)	Flammability: Meets UL94 requirements; V0 rated Temperature Rating: -40°C to 70°C (-40°F to 158°F)	Flammability: Meets UL94 requirements; V2 rated Temperature Rating: -40°C (w/o impact) to 60°C (-40°F to 140°F) -25°C (w/impact) to 60°C (-13°F to 140°F)
Electrical Specifications	Dielectric Voltage: Twice the device rating + 1000V per UL498 Current Interrupting: Yes, at full-rated current Temperature Rise: Max. 30°C (86°F) after 50 cycles of overload at 150% of rated current (DC)	Dielectric Voltage: ≤300V: 2000V, 301-600V: 3000V per UL498 Current Interrupting: Yes, at full-rated current Temperature Rise: Max. 30°C (86°F) after 250 cycles of overload @ 200% of rated current (DC)	Dielectric Voltage: ≤300V: 2000V, 301-600V: 3000V per UL498 Current Interrupting: Yes, at full-rated current Temperature Rise: Flanged outlets: max. 30°C (86°F) after 50 cycles of overload @ 150% of rated current (DC); flanged inlets; max. 30°C (86°F) @ maximum rated current (DC)
Mechanical Specifications	Terminal Accommodation: #14 - #8 AWG Voltage Ratings: Permanently marked on device	Terminal Accommodation: #14 - #8 AWG Voltage Ratings: Permanently marked on device	Terminal Accommodation: #14 - #8 AWG Voltage Ratings: Permanently marked on device

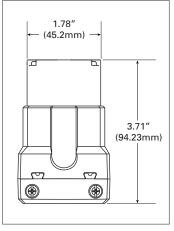
Table 3. Materials

Catalog No.	AHCL520 Series		
Device Type	Plug & Connector	Color Coded Single Receptacles	Flanged Inlet & Outlet
NEMA Config	NEMA L5-20	NEMA L5-20	NEMA L5-20
Outer Shell	Nylon	Glass-filled nylon	Nylon
Interior Body	Nylon	Glass-filled nylon	Nylon
Terminal Retainer	Polycarbonate	0.050" thick steel, zinc plated	Polycarbonate
Blades	Brass	N/A	0.062" thick brass
Line Contacts	Bronze, tin plated	0.041" thick brass	0.031" thick bronze, tin plated
Terminal Clamps/Plates	Steel, tin plated	0.041" thick brass	Steel, tin plated
Terminal Screws	#10-32 brass, zinc plated (neutral screw)	#10-32 brass, nickel plated (neutral screw)	#10-32 brass, nickel plated (neutral screw)
Ground Screw	#10-32 brass (green)	#10-32 brass (green)	#10-32 brass (green)
Assembly Screws	Steel, nickel plated	N/A	Steel, nickel plated
Mounting Screws	N/A	Steel, zinc plated	Steel, zinc plated
Gasket/Dust Shield	EPDM	N/A	N/A
Cord Clamp Screws	Steel, nickel plated	N/A	N/A
Cord Clamp	Nylon	N/A	N/A
Ground Contacts	N/A	0.041" thick brass	N/A
Mounting Screws	N/A	Steel, zinc plated	N/A

Project Name:	Prepared By:		
Project Number:	Date:		
Catalog Number:	Type:		

Product Dimensions





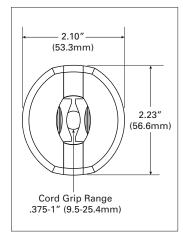


Figure 1. AHCL520P

Figure 2. AHCL520C

Figure 3. Bottom View

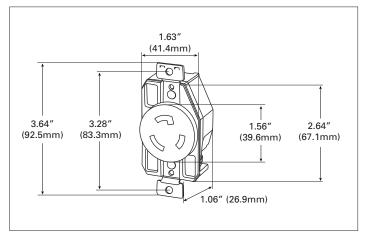


Figure 4. AHCL520R

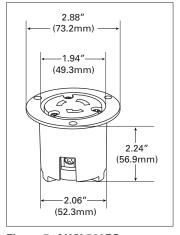


Figure 5. AHCL520FO

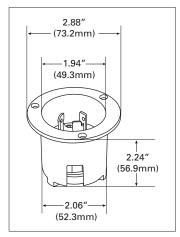


Figure 6. AHCL520FI

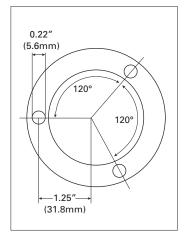


Figure 7. Top View

Arrow Hart color coded industrial grade L5-20 locking devices

Project Name:	Prepared By:		
Project Number:	Date:		
Catalog Number:	Type:		

Certifications & Compliances

¢(ŲL)⊌s	(H)	●	F (ll) S	HOM 426	#	(
•				•	•	•
•				•	•	•
	•	•	•	•		•
•				•	•	•
•				•	•	•
	•	•	•	• • • •	* * * * * * * * * * * * * * * * * * *	

KEY: cULus cULus (N) UL CSA F®s Fed Spec NOM NOM NAFTA Parts are manufactured and designed in accordance with article 4 of the European Union's RoHS2 directive 2011/65/EU

Compliances, specifications and availability are subject to change without notice.

Electrical Sector 203 Cooper Circle Peachtree City, GA 30269 United States Eaton.com Eaton.com/wiringdevices

Electrical Sector Canada Operations 5925 McLaughlin Road Mississauga, Ontario, L5R 1B8 Canada EatonCanada.ca Eaton.com/wiringdevices

© 2018 Eaton All Rights Reserved Printed in USA
Publication No. TD630026EN (rev 1)
December 2018

ROHS

Eaton is a registered trademark.

Electrical Sector

Mexico Operations

Col. Villa Jardin esq.

Eaton.mx

Carr. Tlalnepantla -Cuautitlan Km 17.8 s/n

Cerrada 8 de Mayo Cuautitlan, Mexico CP 54800

Eaton.com/wiringdevices

All other trademarks are property of their respective owners.



Eaton 1000 Eaton Boulevard Cleveland, OH 44122 United States Eaton.com