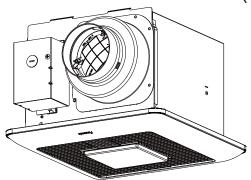
Service Manual

Ventilating Fan (North America Market)



FV-0511VQL1

MARNING

This service information is designed for experienced repair technicians only and is not designed for use by the general public. It does not contain warnings or cautions to advise non-technical individuals of potential dangers in attempting to service a product. Products powered by electricity should be serviced or repaired only by experienced professional technicians. Any attempt to service or repair the product or products dealt with in this service information by anyone else could result in serious injury or death.

IMPORTANT SAFETY NOTICE

There are special components used in this equipment which are important for safety. These parts are marked by in the Schematic Diagrams, Exploded Views and Replacement Parts List. It is essential that these critical parts should be replaced with manufacturer's specified parts to prevent shock, fire or other hazards. Do not modify the original design without the manufacturer's approval.

Please have a static electricity depletion process in place before handling these components..

Please use gloves when handling PCB parts during the repair process..

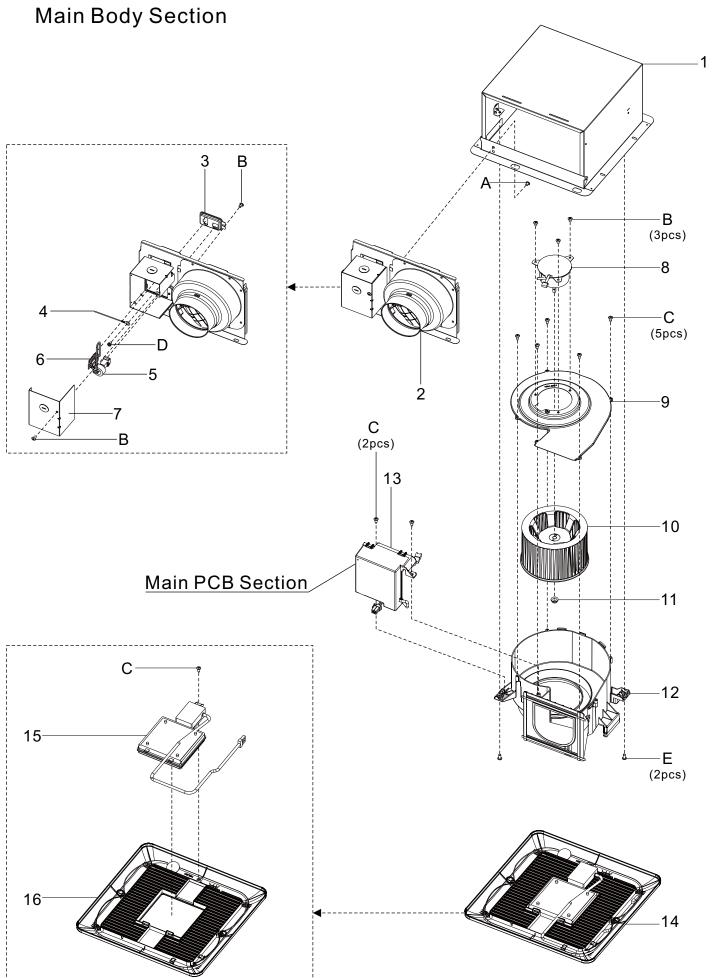
CONTENTS	PAGE
1.Specifiaction	1
2.Parts Identification	2~4
3.Wiring Diagram	5
4.Parts List	6~7

Panasonic®

1. Specification

Model No.	Air direction	Voltage (V)	Frequency (Hz)	Duct diameter (Inches)	Air volume at 0.1"WG (CFM)	Noise (sones)	Speed (rpm)	Power (W)	Weight lb. (kg)
					50	< 0.3	768	4.0	
FV-0511VQL1	Exhaust	120	60	4 or 6	80	< 0.3	867	6.1	9.9 (4.5)
					110	0.4	1016	11.0	

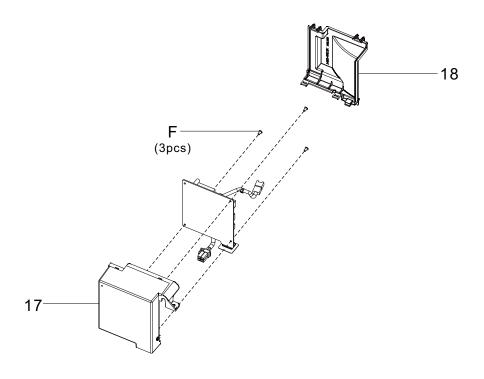
HVI Certified performance based on HVI Procedures 915, 916, and 920.



2. Parts Identification

FV-0511VQL1 —

Main PCB Section



Main Label





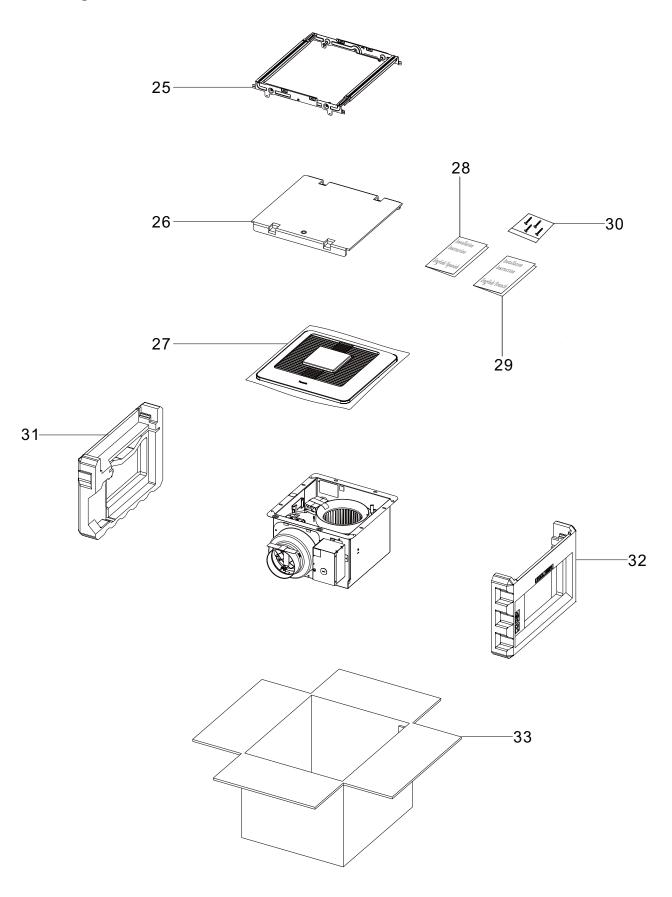




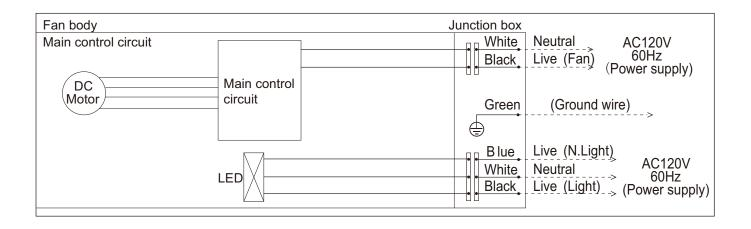


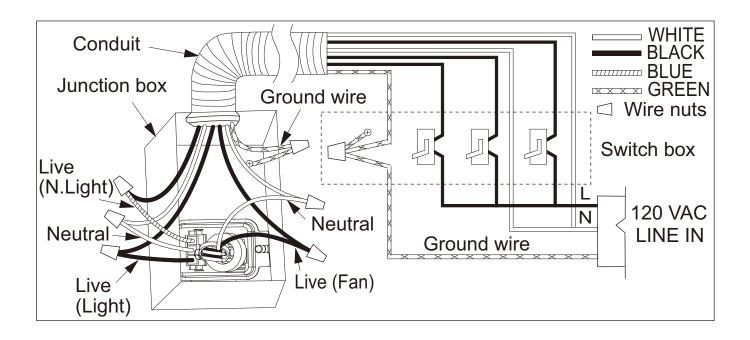


Packing Section



3. Wiring Diagram





Main Body Section

No.	Part No.	Part Name	Q'ty	Remark
1	FFV11QCL1900A	Frame Assembly	1	
2	FFV11QCL1910	Adapter Assembly	1	
3	FFV11QCL1913	Connector Plate	1	
4	FFV11QCL1331	Ground Wire	1	
5	FFV11QCL1301A	Connector Assy	1	
6	FFV11QCL1341A	Connector Assy (L)	1	
7	FFV11QCL1912A	Junction Cover	1	
8	FFV11QCL1M20A	Motor	1	
9	FFV11QCL1904C	Motor Support	1	
10	FFVM11KSL1802B	Blade	1	
11	FFV25RG50810A	Nut	1	
12	FFVS11QCL1906B	Casing	1	
13	FFV0511VQL1UPCB	Main PCB section	1	
14	FFV0511VQL1A	Grill Assembly	1	
15	FFV510SCL070A	Led Unit	1	
16	FFV0511VQL1S	Grill Section	1	
Α	FFVXYM4-E8FJ	Screw (M4-8)	1	
В	FFVXTT4-8FFJ	Screw (ST4-8)	5	
С	FFVXTT4-12GFJ	Screw (ST4-12)	8	
D	FFVXYM4DC8BN	Screw (M4-8)w/washer	1	
Е	FFVXSB4-12FJ	Screw (M4-12)	2	

Main PCB Section

No.	Part No.	Part Name	Q'ty	Remark
17	FFV15VQ10991D	Main PCB Box	1	
18	FFV11QCL1992C	Main PCB Cover	1	
F	FFVXTN3-8GFJ	Screw (M3-8)	3	

Main Label

No.	Part No.	Part Name	Q'ty	Remark
19	FFV11QCL1012A	CFM Label	1	
20	FFV11VQL1050	Name Plate	1	
21	FFV08VSL3M082A	Caution Label 1	1	
22	FFV08VQ3M0082A	Caution Label	1	
23	FFV08VQL5M051A	Warning Label	1	
24	FFV11KSL1M020	Holograph Label	1	

Packing Section

<u> </u>							
No.	Part No.	Part Name	Q'ty	Remark			
25	FFV11QCL1920	Hanger Assy	1				
26	FFV08VQ3M0137A	Grill Pad Assy	1				
27	FFV11VK1M0010	Poly Cover	1				
28	FFV11QCL1420A	Installation Inst	1	English / Spanish For USA Market			
29	FFV11QCL1421	Installation Inst	1	English / French For CANADA Market			
30	FFV11KSL1M031A	Accessory A	1				
31	FFV11QCL1891	Left Pad	1				
32	FFV11QCL1892	Right Pad	1				
33	FFV11VQL1400A	Packing Case Assy	1				