JASMINE II – EVERYDAY BATHS

72 × 36 1/8 × 21

SOAKER MODEL #1572420 WHIRLPOOL MODEL #1572421



AQUATIC ADVANTAGE

- National distribution
- 7 manufacturing facilities
- Private fleet
- Centralized customer service
- Field support

COLOR OPTIONS

Stock	Upgraded	Premium
White	Almond Biscuit/Linen Bone	Black Mexican Sand Sand Bar Sterling Silver

FEATURES

- Island bath
- Integral arm rest
- Ergonomic backrest
- Molded toiletry shelves
- Slip-resistant textured bottom
- Universal drain
- AcrylX[™] applied acrylic surface
- Lifetime limited warranty

Whirlpool Features:

- 4 directional hydrotherapy jets
- Available in White and Biscuit/Linen only
- Color matched trim
- Pneumatic on/off control
- Advanced safety suction system

OPTIONS

 Designer drain, waste & overflow



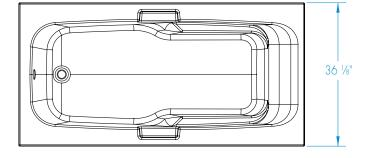


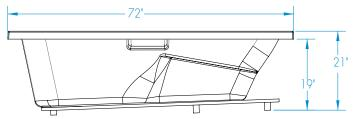


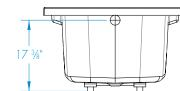
JASMINE II

72 x 36 1/8 x 21 inches









FEATURES Ibs Dimensional Tolerance ± %". Dimensions needed for site preparation should be measured from the unit. Aquatic assumes no responsibility for preparatory work.

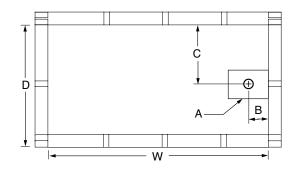
Model #	Material	Jets	Motor	Controls	Drain	Net Wt.	Pkg. Wt.
Soaker #1572420	AcrylX ^{тм}	0	-	-	Universal	68	73
Whirlpool #1572421	AcrylX ^{тм}	4	63 GPM	Pneumatic	Universal	118	123

DIMENSIONS

Specifications	inches
Width: Overall / Net	72
Depth: Overall / Net	36 1⁄8 / 36 1⁄8
Height: Overall / Net	21
Enclosure Opening	_
Skirt Height	_
Drain Rough-In (from Back Wall)	18 ¹ /16
Drain Rough-In (from Side Wall)	2 ½
Drain: Diameter / Clearance	2 / 3/8

FRAMING DIMENSIONS inches

Туре	D Depth	W Width	H Height	А	В	С
Island	34	70	19	Box Out	2 1⁄2	18 1⁄16



SUMP DATA

Top of Drain to Bottom of Overflow	Capacity to Overflow	Min. Operating Capacity gal	WIDTH @ centerline		DEPTH @ centerline	
	gal		Тор	Bottom	Тор	Bottom
15	80	60	65	49	26 ½	22