## BUILDERS' CHOICE

AQUATIC

The bath people

60 x 33 1/4 x 20 1/4 inches



<sup>\*</sup> Note: Availability of individual models varies by Regional Servicing Plant. Please consult your price list and/or A/B model list for availability in your area.

#### **COLOR OPTIONS**

Stock	Upgraded
White	Biscuit

# **AVAILABLE SYSTEMS**

## WHIRLPOOL 🔄

- Pneumatic on/off control
- 8 hydrotherapy jets
  - High-flow directional jets
  - Low-profile spinning micro-jets
- Whirlpool pump
- Safety suction system

# AIR BATH

- Pneumatic on/off control
- Perimeter air system
- Single speed heated-air blower with purge and dry cycle

# FEATURES ~

- Ergonomic bathing well
- Integral skirt
- Removable access panels (whirlpool / air bath models)
- Pre-leveled wood base
- Slip resistant floor
- Premium cast acrylic surface
- Limited 10-year warranty







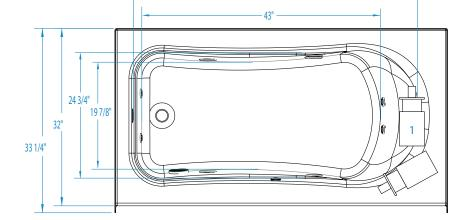
Builders' Choice Series

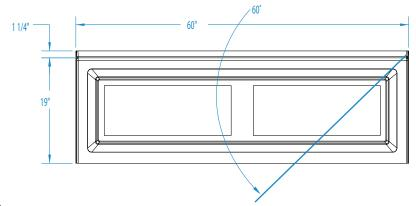
# DOSSI 32

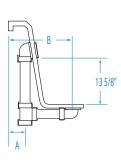
60 x 33 1/4 x 20 1/4 inches











#### **FEATURES**

Dimensional Tolerance  $\pm$  3/8". Dimensions needed for site preparation should be measured from the unit. Aquatic assumes no responsibility for preparatory work.

Type and Model #	Material	Jets	Pump	Heater	Controls	Drain	Pkg. Wt. Ibs
Soaker #7460620	Cast Acrylic	0	_	_	-	LH or RH	112
Whirlpool #7460621	Cast Acrylic	8	63 GPM	1.5kW inline (optional)	Pneumatic	LH or RH	162
Air Bath #7460620A	Cast Acrylic	0	_	Inline	Pneumatic	LH or RH	142

#### **DIMENSIONS** inches

Width	<b>Depth</b>	Height	Skirt
Overall / Net	Overall / Net	Overall / Net	Height
60	33 ¼ / 32	20 1/4 / 19	19

### SUMP DATA inches

Capacity to Overflow			centerline	DEPTH @	DEPTH @ centerline	
gal	ing Capacity	Тор	Bottom	Тор	Bottom	
53	53	51 <b>¾</b>	43	24 <b>¾</b>	19 7/8	

#### PLUMBING DIMENSIONS inches

А	В	Drain to Overflow	Drain Diameter / Clearance
2 1/4	9 3/8	13 5/8	2 / 1 1/4

#### NOTES:

1) Where applicable, utilize cut-out templates packed with unit for deck cutouts.

2) 16 x 16 minimum access required at pump/blower location(s).

#### **ELECTRICAL DATA**

Component	Specification	Requirement
Pump	5 AMP; 120 V	15 AMP; 120V, separate circuit; Class A GFCI
Optional Heater (whirlpool model)	1.5KW; 12 AMP; 120 V	15 AMP; 120V, separate circuit; Class A GFCI
Heated Blower 5 AMP; 120 V		15 AMP; 120V, separate circuit; Class A GFCI

Each air bath is equipped with an air heating system to raise the temperature of the air entering the bath. This air temperature will be lower than the bathing temperature of the water, but will help reduce rapid decrease in water temperature. In addition, the air coming from the air jets will feel cool against the skin. This system does not heat the water.