Albeo[™] LED Luminaire

LED High Bay Lighting (ABV2 - Series)



Project name _____ Date _____ Type _____

Product Description:

The Albeo™ ABV2 LED luminaire is an exceptional mixture of value and performance. Ideal for high bay and low bay applications in industrial and commercial buildings. Designed to replace 250W-1500W HID and four-to eight-lamp T5/T8 HIF fixtures with unmatched reliability and quality.

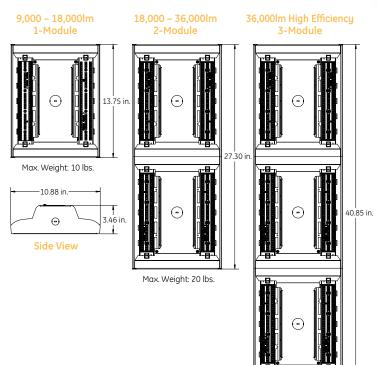
Performance Highlights:

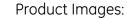
Light Output Range: 9,000 – 36,000 lumens CRI: 70 & 80 CRI (90CRI Refer to factory for lead-time) CCT: 3000K, 3500K, 4000K, 5000K Distributions: 120°, 90°, 55° no lens, diffused & clear lens options Input Voltage: 120V-277V, 347V, & 480V Efficiency: Up to 172 LPW Fixture Rated: L70 @ 100,000 hours minimum Limited Warranty: 5 Years Temperature Rating: Temperature Rated at –30°C to +55°C (-22°F to 131° F).

*E output temperature rated at -30°C to +40°C (-22°F to +104°F) for 120-277V with a maximum temperature rating reduced by 2° C for 347/480V.

Controls & Sensors: 0-10V standard, Motion & daylight sensor options. Wireless ZigBee Daintree compliant options. **DaintreeNetworks**

Product Dimensions:







Certifications:













Ordering Number Logic Industrial High Bay & Low Bay Lighting

<u>A B V 2</u>

_



Project name _____

_

(ABV2-Series)

_

_

w

Туре _____

PRODUCT V	/OLTAGE	MODULE	LUMEN OUTPUT	LED COLOR TEMP	OPTICS/ LENS	MOTION/DAYLIGHT SENSOR	CONTROI WIRING		CORD		OPTIONS
Highbay ABV 2nd Gen Generation 5 5 0 0 8 8 8 8 8 9 8 9 8 9 8 9 8 9 8 9 9 9 9	= 120* = 208*	, ess	E = Elevated Output		No Lens $1 = 120^{\circ}$ Open Optic (no lens) $5 = 55^{\circ}$ Open Optic (no lens) $9 = 90^{\circ}$ Open Optic (no lens) Diffused Lens $D = 120^{\circ}$ with Diffused lens $F = 90^{\circ}$ with Diffused lens $F = 90^{\circ}$ with Diffused lens $F = 30^{\circ}$ with Clear lens $B = 55^{\circ}$ with Clear lens $C = 90^{\circ}$ with Clear lens	N = None 2 = Motion Sensor FSP211 w/daylight Up to 40ft height[requires remote sold separately to modify settings] 4 = Wireless ZigBee Daintree™ Enabled w/ Motion Sensor T = Wireless ZigBee Daintree™ Enabled (no sensor) 120-277V only C = Occ Sense On/Off Aisle LSXR - 40 ft. height D = Occ Sense On/Off Aisle LSXR - 40 ft. height NOTE: 347/480V photocell/daylight and wireless controls are compatible with T and 1 outputs only. 347/480V T and V outputs with controls increase power consumption by ~5-105 consult factory for more information.	Dimming Q = Non- dimming	ST = Standard 22 = 1/2" Threaded SM = Surface Mount* Rod and nuts not included 23 = 3/4" Pendant Mount Kit 3/4" conduit not included 41 = Y-Cable/ Hook 10 ft. 42 = Y-Cable/ Hook 10 ft. 43 = Y-Cable/ Hook 15 ft. 44 = Y-Cable/ Hook 20 ft.	cord D = 20 ft. 18ga cord F = 10 ft. Reloc	N = None A = 15A straight plug B = 20A straight plug C = 15A twist lock plug D = 20A twist lock plug S = Reloc OCS (use cord F or G)	Blank = No Special Options 1PK = Single Pack (for dist. Stocking. Default is job pack) EL1 = 120° Battery Backup* EL5 = 50° Battery Backup* *Battery Backup not available for 347V-480V

_

		70					
MODULE #	OUTPUT	TYPICAL	TYPICAL	POWER	TYPICAL	MAXIMUM	
	LEVEL	DELIVERED LUMENS	120-277V	347/480V		AMBIENT TEMPERATURE	
1	т	9,100	53	55	172	55°C	
1	V	12,100	74	72	164	55°C	
1	E	18,200	121	122	150	40°C*	
2	Т	18,300	107	107	171	55°C	
2	v	24,300	148	151	164	55°C	
2	E	36,400	243	244	150	40°C*	
3	v	36,400	222	226	164	55°C	

CRI		
70	5000K	100%
70	4000K	100%
	5000K	95.2%
80	4000K	93.5%
80	3500K	90.5%
	3000K	88.9%
90	4000K	81.4%

MODULE #	OUTPUT LEVEL	TYPICAL	TYPICAL	POWER	TYPICAL	MAXIMUM AMBIENT TEMPERATURE
		DELIVERED LUMENS		347/480V		
1	т	8,663	53	55	163	55°C
1	v	11,519	74	72	156	55°C
1	E	17,326	121	122	143	40°C*
2	Т	17,422	107	107	163	55℃
2	v	23,134	148	151	156	55°C
2	E	34,653	243	244	143	40°C*
3	v	34,653	222	226	156	55°C

OPTIC CODE	OPTIC DESCRIPTION	
1	120° No Lens	100%
5	55° No Lens	93%
9	90° No Lens	96%
D	120° Diffused Lens	94%
E	55° Diffused Lens	88%
F	90° Diffused Lens	91%
Α	120° Clear Lens	98%
В	55° Clear Lens	92%
С	90° Clear Lens	94%

Mounting & Accessories

MOUNTING OPTIONS	IMAGE	ORDER LOGIC CODE
Standard Chain/Cable Mount Available on all fixture configurations (chain not included). Y-Cable w/hook can be ordered as an accessory.		ST = Standard
Rod Mount (optional) Available on all fixture configurations. Attaches to 1/2" threaded rod (rod and nuts not included).		22 = 1/2" Threaded Rod Kit
Surface Mount* (optional) Available on all fixture configurations. Attaches to structural member in ceiling. (Hardware not included.) * Temperature rating reduced by 5°C		SM = Surface Mount
Pendant Mount (optional) Available on all fixture configurations. Attaches to 3/4" threaded conduit (conduit not included).		23 = 3/4" Pendant Mount Kit
Y-Cable w/hook (optional) Use with Standard Mounting Option only. Order separately. Price adder per pair. 5 ft., 10 ft., 15 ft., 20 ft. lengths available.		41=Y-Cable-Hook-05ft-Pair 42=Y-Cable-Hook-10ft-Pair 43=Y-Cable-Hook-15ft-Pair 44=Y-Cable-Hook-20ft-Pair Max Load: 200 lbs. per pair
Remote Handheld Configuration Tool Order separately. Use with Watt Stopper™ remote sensors. Available with all 120-277V configurations. 347/480V configurations available with T and V outputs only.		Part Number: SWI0100

Chain/cable mount is standard and included in price. Price adder for Y-Cable, Rod Mount, and Pendant Mount. Consult Sales for latest information. See "Installation Instructions" for mounting details.

Albeo[™] LED Luminaire

LED High Bay Lighting (ABV2 - Series)



Project name	
Date	
Туре	

LED & Optical Assembly

CRI: 70 & 80 Standard (90 contact factory for lead-time) Rated Lumen Depreciation: L70 @ 100,000 hrs TM-21 Calculation at 25C: T & V Outputs L90 @ 129,000 hrs E Output L90 @ 84,000 hrs Distribution/Lenses: Open Optic = No Lens standard 55, 90, 120 degrees no lens standard (most efficient) 55, 90, 120 degrees w/clear lens optional 55, 90, 120 degrees w/diffused lens optional

Electrical

Input Voltage: 120-277V, 347V or 480V Input Frequencu: 50/60Hz System Power Factor (PF): >0.9* Total Harmonic Distortion (THD): <20%* LED Driver Type: Class 1, 3kV min. surge protection EMI: FCC CFR Title 47 Part 15, Class A * PF and THD may vary with options

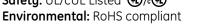
Ratings & Evaluations

Operating Temperature: -30°C to +55°C (-22°F to 131° F). *E output temperature rated at -30°C to +40°C (-22°F to +104°F) for 120-277V with a maximum temperature rating reduced by 2° C for 347/480V.

Storage Temperature: -400C to +700C Surge Protection: 3kV driver surge protection Location: UL 1598 Suitable for Damp Locations



Safety: UL/cUL Listed ()/()



Utility: DLC Premium on all 70CRI options & select 80CRI options



Meets DLC Standard on all CRI versions Please refer to: http://www.designlights.org/QPL for complete information.

Construction & Finish

Housing: Combination steel and aluminum Lensing: Polycarbonate diffused, acrylic clear **Reflector:** White highly reflective polycarbonate Paint: Powercoat Painted Housing No glass in housing or lenses Weight: 10lbs per module (see dimensional drawings)

Controls

Standard Dimmina: 0-10VDC Minimum Dimming: Dim down to 10% Wireless Networking & Sensing: ZigBee Wireless Daintree with Occ Sensor – Sensor 4 ZigBee Wireless Daintree with No Sensor – Sensor T Enlighted Sensor – Sensor 5 Wattstopper FSP Series Motion + daylight + IR config (IR remote sold separately) – Sensor 2 Wattstopper FSP remote = SKU# SWI0100 Sensor Switch LSX Series - Sensor B, C, or D

Mounting

Tupical Mounting: Standard Chain/Cable mount readu Threaded rod kit, ¾" pendant mount kit, and surface mount* optional. *Max. temperature rating reduced by 5°C

Cord & Plugs:

Standard = knockout access (no cord, no plug) 6 ft. 18-3 – Cord A 12 ft. 18-3 – Cord B 15A, 20A, Straight or twist lock plug – Plug A,B,C, or D Reloc OCS Cord and Plug – Cord-Plug FS or GS PlugNGo Plug Available upon request

Accessories, Options & Packaging

Optional Emergency Battery: Provides 90-minutes of Emergency lighting. Design lumen output: 1650-1750lm. Fully independent LED system that does not degrade performance or ratings of the fixture. 120-277V Only Ships separately from fixture to avoid shipping damage.

Standalone EMBB: Order as field installed aftermarket or standalone solution for emergency Lighting. 2lbs SKU# 93059499 - ASM2430 50° beam 1750lm SKU# 93059499 - ASM2429 120° beam 1650lm

Packaging: Standard packaging is job pack / bulk pack consisting of 1 to 3 fixtures per package reducing unpack time at the jobsite.

Single Pack (for stocking) – Option 1PK

Design Life & Warranty

- Reliability Testing: components and/or systems evaluation at extreme conditions and monitored during production
- System Warranty: 5 Year



All trademarks are the property of their respective owners. Information provided is subject to change without notice. All values are design or typical values when measured under laboratory conditions. Current, powered by GE is a business of the General Electric Company. © 2017 GF