





With Western the water savings are significant and maintenance is minimal.

Our customers tell us it's "The Best Flushing Toilet in America!"

- New Modern Design.
- Elongated bowl.
- Up to 20% water savings over conventional 1.6 gpf toilets.
- Sani-Glazed™ trapway gives years of sanitary trouble free use.
- → Powerful Votex-Jet<sup>TM</sup> flushing system scrubs the bowl with every flush
- Quick-Install™ tank to bowl fittings speed installation and helps reduce potential leaks.
- If I water surface and seal for a clean and sanitary bowl.
- Front mount color matched handle.
- J Easy-Height™ for comfort with 12" rough-in.
- Available in White and Cashmere.
- Seat not included.
- All Western products are IAPMO tested and meet or exceed standards.
- Meet ADA requirement with seat installed.
- Certified by IAPMO to meet or exceed the EPA WaterSense standards.

For more information please contact us toll-free:

### 877-WPWORKS (979-6757)

**US Sales and Service** 

Phone 562.229.0910 • Fax 562.229.0930

www.westernpottery.com • Email: info@westernpottery.com

14405 Best Avenue • Norwalk, California 90650

# B932/T9 1.28 gpf

### **PHYSICAL PROPERTIES**

Model: **B932 / T9** 

Water Surface: 7-7/8" x 9-7/8"

Trap Way: 2" (50mm)

Water Consumption: 1.28 gpf (4.8 Lpf)

Shipping Weight: 63.9 lbs bowl

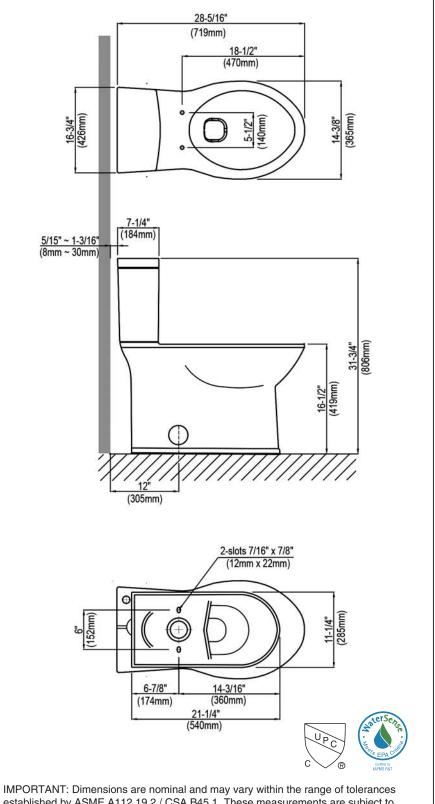
33 lbs tank

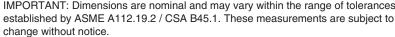
Shipping Cube: 5.21 ft bowl

1.62 ft tank

Rough-in: 12" (305mm)

MaP Rating: 1000 grams







For more information please contact us toll-free:

# B932/T9 1.28 gpf

#### PHYSICAL PROPERTIES

Model: **B932 / T9** 

Water Surface: 7-7/8" x 9-7/8"

Trap Way: 2" (50mm)

Water Consumption: 1.28 gpf (4.8 Lpf)

Shipping Weight: 63.9 lbs bowl

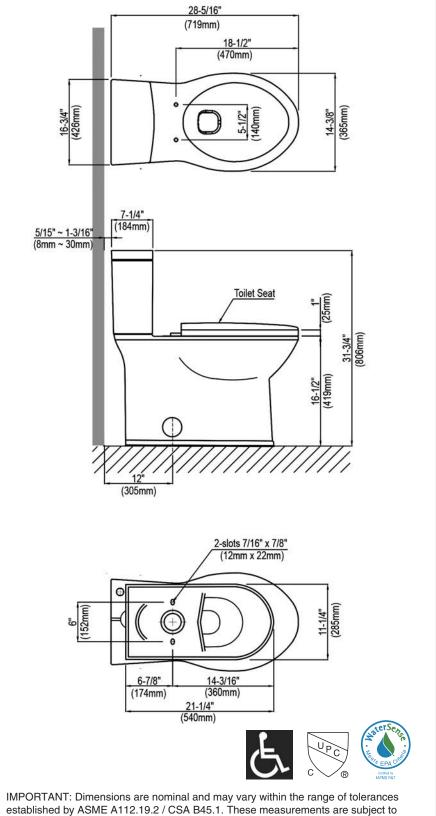
33 lbs tank

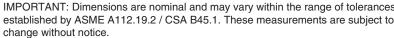
Shipping Cube: 5.21 ft bowl

1.62 ft tank

Rough-in: 12" (305mm)

MaP Rating: 1000 grams







For more information please contact us toll-free: