
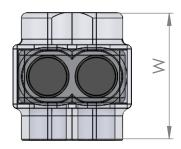
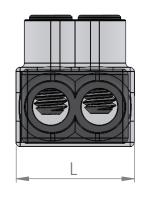
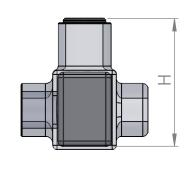
REVISIONS					
ZONE	REV.	DESCRIPTION	DATE	APPROVED	





CAT. NO.	NO. OF PORTS	WIRE RANGE	LENGTH (L) (IN.)	WIDTH (W) (IN.)	HEIGHT (H) (IN.)	MAX. TORQUE VALUE (IN./LBS)		ENCH SIZE N.)	STD. CTN. QTY.
IT-4C	2	4-14 AW G	1.120	1.180	1.380	45	Slotted		12
IT-1/0C	2	1/0-14 AWG	1.620	1.620	1.750	180	3/16		6
IT-3/0C	2	3/0-6 AWG	1.840	1.750	1.870	250	1/4		6
IT-250C	2	250 MCM-6 AW G	2.120	2.250	2.250	360	5/16		6
IT-350C	2	350 MCM-6 AW G	2.470	2.500	2.440	400	5/16		4
IT-500C	2	500 MCM - 4 AW G	2.810	2.870	2.940	450	5/16		4
IT-600C	2	600 MCM-6 AWG	2.340	2.940	3.050	550	5/16		4
IT-750C	2	750-250 MCM	3.480	3.500	3.500	550	3/8		2





В

L	7
/	1

В

C UL US LISTED

PROPRIETARY AND CONFIDENTIAL		NAME	DATE			
THE INFORMATION CONTAINED IN THIS	DRAWN	DR	11/18			ı
DRAWING IS THE SOLE PROPERTY OF NSI Industries LLC. ANY REPRODUCTION IN PART OR AS A WHOLE	CHECKED	GW	1/19			ı
WITHOUT THE WRITTEN PERMISSION OF NSI Industries LLC IS PROHIBITED.	ENG APPR.					١
TROTIBILES.	MFG APPR.			TITLE:	Pre-	_lr
INTERPRET GEOMETRIC	Q.A.			1111111	116	-11
TOLERANCING PER:	COMMENTS:					
MATERIAL	TO ORDER NSI PRODUCTS CALL UNITED STATES (704) 439-2420 FOR PRODUCT INFO: www.psiindustries.com		SIZE A	DWG.		
DIMENSIONS ARE IN INCHES			SCAL	E: 2:1	Γ	



LE: Pre-Insulated Connectors
IT Series:
IT Product Family

ZE DWG. NO. REV
IT4 Assembly

CALE: 2:1 SW 2019 SHEET 1 OF 1