



# THE HARRIS PRODUCTS GROUP HAS BEEN MANUFACTURING QUALITY BRAZING PRODUCTS FOR OVER 110 YEARS.

EACH DAY, HARRIS SETS OUT TO MAKE THE BEST AND MOST COMPLETE LINE OF INDUSTRIAL GRADE TOOLS IN THE WORLD. WHY? BECAUSE SUPERIOR RESULTS COUNT TO PROFESSIONAL TRADESMEN. HAVING THE RIGHT TOOLS FROM HARRIS WILL DELIVER A JOB WELL DONE, EVERY TIME. WE'RE GOING TO KEEP DOING WHAT WE DO BEST, SO YOU CAN DO WHAT YOU DO BEST. FOR THE BEST AND MOST COMPLETE LINE OF INDUSTRIAL GRADE PRODUCTS,

TURN TO THE PROS – TURN TO HARRIS.





HARRIS ALINCOLN ELECTRIC COMPANY

Orders: 1.800.733.4533 THE HARRIS PRODUCTS GROUP
www.harrisproductsgroup.com

# ABOUT THE HARRIS PRODUCTS GROUP

We are leaders in developing brazing and soldering products to meet the industry needs for new metal joining methods. We are certified to ISO 9001 and ISO 14000 standards. We have developed proprietary manufacturing technology to ensure the highest standards of quality and traceability.

Our experienced sales and technical personnel are trained to assist our customers in producing sound, cost effective brazed assemblies. Our international presence means we can assist our customer's operation anywhere in the world. Harris is backed by the financial strength and technical resources of The Lincoln Electric Company -

THE GLOBAL LEADER IN WELDING SYSTEMS AND FILLER METALS.





# CONTENTS

THE HARRIS PRODUCTS GROUP	6	BRAZING/SOLDERING FLUX	<b>52</b>
		QUICK SELECTION GUIDE	<b>52</b>
FILLER METALS SELECTION		Bridget®	54
CHART	8	Stay-Clean®	54
		Safety-Silv® White	55
PHOS COPPER ALLOYS	10	Safety-Silv® Black	55
QUICK SELECTION GUIDE	12	EcoSmart™ Black	56
Dynaflow®	14	EcoSmart™ Green	56
Blockade®	14	BB 4 ZINIO 8 GOL BERINIO GEL EGIZIONI	
Harris 0	15	BRAZING & SOLDERING SELECTION	
Stay-Silv® 2	16	CHART	<b>57</b>
Stay-Silv® 5	16		
Stay-Silv® 6	17	OXY ACETYLENE VS. AIR	
Stay-Silv® 15	18	ACETYLENE	<b>58</b>
LFB	18		
Ring of Fire™	19	INFERNO	<b>60</b>
9 0		Inferno® Kits - Quick Connect	62
HIGH SILVER ALLOYS	20	Air Fuel Quick Connects Swirl Tips	63
QUICK SELECTION GUIDE	22	Inferno® Kits - Screw Connect	64
Safety-Silv® 25	26	Air Fuel Screw Connects Swirl Tips	65
Safety-Silv® 30	26	All 1 del delew dellificets owill rips	00
Safety-Silv® 35	27	OXY FUEL EQUIPMENT	66
Safety-Silv® 38T	27	Oxygen Acetylene Outfit	69
Safety-Silv® 40	28	HVAC® Port-A-Torch	69
Safety-Silv® 40T	28	Model 15-4HV	70
Safety-Silv® 45	29	Model B-15-3HV	70
Safety-Silv® 45T	30	Model 5090	70
Safety-Silv® 45FC	30	Model 3690	71
Safety-Silv® 45T	31	Model J-15	71
Safety-Silv® 50	31	Model 36-2HV	71
Safety-Silv® 50N	32	HVAC Port-A-Torch® Acetylene	73
Safety-Silv® 56	33	Model 19-6	74
2		Model H-16-2E	74
ALUMINUM ALLOYS	34	Model 23A90	7 <del>5</del>
QUICK SELECTION GUIDE	34	Model 3690AC	75
Al-Braze® 1070	36	Model 36-2	76
Al-Braze® 4043	36	Wodel 30 Z	70
Alcor®	38	GAS REGULATION	<b>78</b>
Al-Solder® 500	38		80
Aluxcor®	39	Model 601	80
Pilanooi	00	Model 25GX	
LEAD FREE SOLDERS	40	Model 601 HVAC	81 01
QUICK SELECTION GUIDE	42	Model 31	81
Nick®	44	Replacement Gauges	83 84
Speedy®	44	Accessories	04
Bridgit®	45	BRAZING AND SOLDERING	
StayBrite®	46	TRAINING	96
StayBrite® 8	46	Inaminu	86
Rosin Core® 95/5		MERCHANDISING POINT OF	
Nosiii Gules 93/3	47	PURCHASE	87
LEADED SOLDERS	48	TUNUNASE	01
QUICK SELECTION GUIDE	48		
40/60	50 50		
50/50	50		
60/40	51		



# THE HARRIS PRODUCTS GROUP

The Harris Products Group was formed by combining two strong names in the brazing business—Harris Calorific and J.W. Harris. The Harris Products Group is a world leader in metalworking products used in the brazing, soldering, welding, cutting, and gas distribution industries. The combined company offers excellence in the manufacture of:

- Brazing and soldering alloys
- Preforms, rings, and return bends
- Fluxes

- · Brazing and soldering torch equipment
- Welding alloys
- Industrial and specialty gas regulation equipment

The Harris Products Group is a wholly-owned subsidiary of The Lincoln Electric Company. Lincoln has more than 50 manufacturing locations, including operations and joint ventures in 20 countries and a worldwide network of distributors and sales offices covering more than 160 countries.

### THE HARRIS PRODUCTS GROUP HISTORY 1889 1904 U.S. Welding Co. of Minnesota purchases Harris Calorific John Harris, founder, invents Harris exhibits his invention at the the first flame-cutting torch. World's Fair in St. Louis. Missouri (USA). and becomes part of Emerson Electric Co. in 1973. 1900 1950 1905 1914 John Harris establishes The Harris Calorific Joseph W. Harris founds the J.W. Harris Company, Company. Harris continues to refine its gas specializing in the distribution and repair of specialized torches and starts manufacturing related parts for automotive and farm vehicles. The company

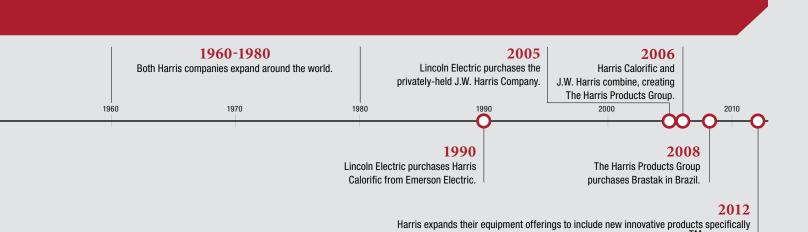
later expands into welding alloys and accessories.

accessories, including gas pressure regulators.

# **MANUFACTURING FACILITIES**

Based in Mason, Ohio, The Harris Products Group has four manufacturing locations and a worldwide network of distributors and sales offices covering more than 90 countries






designed for production brazing including Perfect Flame<sup>TM</sup> technology.

FILLER META	ILS SELEC	TION	CHART												
PRODUCTS	QQ-B-654A	AMS	AWS A5.8	Ag	Cu	Zn	Ni	Sn	OTHER		LIDUS	LIQUIDUS		FLUIDITY RATING*	TYPICAL APPLICATION
										°F	°C	°F	°C		
DYNAFLOW®				6	87.9				6.1P	1190	643	1465	796	3	Premium alloy for copper or brass. Excellent strength and ductility, use as replacement for 15.
BLOCKADE®			BCuP-9		REM			6.5	6.5P Si	1178	637	1247	674		For copper or brass. Lower brazing temperature, excellent replacement for many silver bearing BCuP alloys.
HARRIS 0			BCuP-2		92.9				7.1P	1310	710	1475	802	5	For copper. Requires medium fit-up, .002007" clearance.
STAY-SILV® 2			BCuP-6	2	91.0				7.0P	1190	643	1450	788	4	Broadens melting range of 0. For copper or brass. Clearance range .002005".
STAY-SILV® 5			BCuP-3	5	89.0				6.0P	1190	643	1500	816	3	For copper or brass. Used to bridge gaps where close fit-up can't be maintained.
STAY-SILV® 6				6	87.5				6.5P	1190	643	1425	774	5	For copper or brass. Medium range alloy for applications with clearances or .002005".
STAY-SILV® 15	BCuP-5		BCuP-5	15	80.0				5.0P	1190	643	1480	804	3	For copper or brass. Useful for wide clearance. 002006". Good ductility.
LOW FUMING BRONZE			RBCuZn-C		58	40		1	1 Fe	1590	866	1630	888		For steel and cast iron. Braze welding type alloy with flux coating.
SAFETY-SILV® 25				25	43	30		2		1270	688	1435	779	5	For steel to copper alloys. Moderate ductility. For dissimilar metals joint should be in compression on cooling.
SAFETY-SILV® 30	BAg-20		BAg-20	30	38	32				1250	677	1410	766	6	Use with ferrous and non-ferrous base metals. Flow suitable for bridging gaps.
SAFETY-SILV® 35			BAg-35	35	32	33				1250	677	1350	732	5	Ferrous and non-ferrous base metals. Moderate temperature and good ductility.
SAFETY-SILV® 38T			BAg-34	38	32	28		2		1220	660	1325	718	7	Low-temperature, free-flowing alloy with exceptional fillet-forming quality. For ferrous and non-ferrous metals.
SAFETY-SILV® 40				40	30.5	29.5				1250	660	1350	732	5	For steel, nickel, and copper alloys. Suitable for wider clearance yet provides good ductility.
SAFETY-SILV® 40T			BAg-28	40	30	28		2		1220	660	1310	710	6.5	Good flow properties. Suitable for ferrous and non- ferrous base metals.
SAFETY-SILV® 45	BAg-5		BAg-5	45	30	25				1225	663	1370	743	6.5	General purpose filler for steel and copper alloys. Melting range useful for wide clearances.
SAFETY-SILV® 45T			BAg-36	45	27	25		3		1195	646	1265	685	7	Good flow properties. Suitable for ferrous and non- ferrous base metals.
SAFETY-SILV® 50			BAg-6	50	34	16				1270	688	1425	774	5.5	Often used to braze galvanized steel but suitable for bridging gaps in other ferrous and non-ferrous metals.
SAFETY-SILV® 50N		4788	BAg-24	50	20	28	2			1220	660	1305	707	7	For stainless steel applications to prevent crevice corrosion.
SAFETY-SILV® 56	BAg-7	4763	BAg-7	56	22	17		5		1145	618	1205	652	8	For ferrous and non-ferrous alloys. Often used to braze stainless steel for food service. NSF 51 listed.
AL-BRAZE™ 1070			BAISi4							1070	577	1080	582		For brazing aluminum base metals.
AL-BRAZE™ 4043										1065	574	1170	632		Aluminum repair, brazing of splits/holes. Wider melting range than Al-Braze™ 1070.
ALCOR®										824	440	824	440		For the repair of heat exchangers, air conditioners, aluminum alloy condensers and other applications.
ALSOLDER™ 500						15		85		391	199	482	250		A low temperature solder for aluminum and copper.
NICK®										438	225	729	387	'	Fit small tight fitting connections and to bridge gaps in large, loose fittting, or non-concentric pipe.
SPEEDY®										450	232	555	290		Faster melting range. Allows operator to fit small, tight fitting pipe connections quickly.
STAY-BRITE®				4				96		430	221	430	221	10	Low-temperature solder for all metals except aluminum. Used in refrigeration joints. NSF 51 listed.
STAY-BRITE® 8				6				94		430	221	535	279	8	Similar to Stay-Brite <sup>®</sup> . Plastic range useful in bridging wider gaps. Certified to NSF 51 listed.
BRIDGIT®										460	238	630	332	6	Lead-free, nickel & silver-bearing solder of exceptional strength & capping ability. NSF 61 listed.
* The higher the fluidit	, rating the feate	r the eller	flowe within the	n moltine	rongo	_	_								

<sup>\*</sup> The higher the fluidity rating, the faster the alloy flows within the melting range.

WARNING Protect yourself and others. Read and understand this information. BRAZING AND SOLDERING ALLOYS AND FLUXES MAY PRODUCE FUMES AND GASES HAZARDOUS TO YOUR HEALTH. • Before use, read and understand the manufacturer's instructions, Material Safety Data Sheets (MSDS) and your employer's safety practices. • Keep your head out of the fumes. • Use enough ventilation, exhaust at the flame or both, to keep fumes and gases from your breathing zone and the general area. • For maximum safety, be certified for and wear a respirator at all times when welding or brazing. • Wear correct eye, ear and body protection. • Do not touch live electrical parts. • See American National Standard 249.1, Safety in welding, cutting and allied processes, published by the American Welding Society, 500 N.W. LeJeune Road, Miami Florida 33126; OSHA Safety and Health Standards, 29 CFR 1910, Available from the U.S. Government printing office, Washington, D.C. 20402. • MSDS are available for all Harris products. MSDS contain detailed safety and health information about possible hazards associated with use of these products. MSDS are available from your employer or by contacting the Harris Products Group, Mason, OH 45040.





# PRO INFO:

# **ESTIMATING AMOUNTS OF BRAZING ALLOYS REQUIRED**

- Locate the tube diameter to be joined and the wire size to be used. Where the row and the column intersect is the approximate length in inches of alloy required per joint.
- Multiply the length of the alloy needed per joint by the total number of joints.
- To convert the total length to pounds or troy ounces, divide by the inches of alloy/lb. in row A or the inches of alloy/troy oz. in row B.

	EST	IMATING	BRAZING	ALLOY AMO	UNTS		
TUBE DIAMETER	3/64" WIRE	1/16" WIRE	3/32" WIRE	.050"x 1/8" ROD	TIP SIZE	ESTIMATED ACETYLENE USE (C.F.H.)	
1/4"	1 1/4"	3/4"			4	6-14	
3/8"	1 1/2"	1"			4	6-14	
1/2"	2"	1 1/2"	3/4"	7/8"	5	8-18	
3/4"	3"	2"	1"	1 1/8"	5	8-18	
1"		3"	1 1/2"	1 5/8"	6	10-20	
1 1/4"		4"	2"	2 1/2"	6	10-20	
1 1/2"			2 1/2"	2 3/4"	7	13-25	
2"			3 3/4"	4 1/2"	8	16-32	
2 1/2"			6"	7 1/2"	8	16-32	
3"			10"	11 1/2"	9	20-37	
3 1/2"			12"	13 3/4"	9	20-37	
4"			14"	16"	10	24-42	
6"			21"	23 3/4"	10	24-42	
Α	1900"	1068"	475"	513"	in. of alloy/lb.		
В	118"	67"	29"		in. of al	loy/troy oz.	

A- Phos/copper/silver alloys. Dynaflow<sup>®</sup>, Harris<sup>®</sup> 15, etc. B- Silver Brazing alloys, Safety-Silv<sup>®</sup> 40, 45, 45T, 56 The above figures are approximate and will vary depending on joint clearance, depth, and operator technique.

# PHOS COPPER

# ALLOYS

THE BRAZING INDUSTRY'S FRONT RUNNER IN DEVELOPING THE TECHNOLOGY TO CONTROL PHOSPHOROUS CONTENT.

THE MELTING RANGE IS SO PRECISE THAT BRAZING OPERATORS NO LONGER NEED TO MAKE TEMPERATURE ADJUSTMENTS FROM ONE BATCH OF FILLER METALS TO THE NEXT. OPERATORS KNOW THAT WITH HARRIS ALLOYS, THE RESULT WILL BE THE SAME WITH EVERY BATCH, EVERY TIME. ITS TECHNOLOGY IS SO ACCURATE THAT THE HARRIS PRODUCTS GROUP GUARANTEES USERS A LIQUIDUS TEMPERATURE VARIATION OF NO MORE THAN  $\pm$  6°F /  $\pm$  3.3°C - A MUCH TIGHTER STANDARD THAN INDUSTRY REQUIRES.



# **GET CONNECTED**

Go to www.twitter.com/HarrisProducts



Dynaflow<sup>®</sup> is an exceptionally pure phos/copper/silver brazing alloy recommended for all copper to copper and copper to brass cooling applications. This alloy has provided decades of serviceability and economics to our customers. Dynaflow<sup>®</sup> is a premium, medium range silver alloy developed to mirror the performance characteristics of the 15% silver brazing filler metals. Excellent for brazing both tight and loose fitted application. It is a leading choice for operators, service technicians, and end users.

# STOCKADE

Blockade® is the first of a new family of silicon/tin alloy brazing filler metals. Blockade® is engineered to join copper, brass, or bronze. Blockade's innovative composition provides the ability to form a large shoulder, or cap, at the braze connection. Excellent for all industries.

# Low Fuming Bronze (LFB)

A braze-welding alloy used to braze steel, steel alloys, and cast iron. LFB is frequently used to braze steel brackets, straps, angles and related fittings. Rod is deposited by melting it along the length of the joint. This alloy requires wider joint gaps, fillets, or v-grooved butt joints for best results.

# HARRIS O

Low cost alloy for many copper-to-copper applications where moderate fit-up can be maintained and brazing temperature is not critical.

# Stay-Silv'2

Stay-Silv® 2 is an economical, low silver alloy, designed to broaden the melting range of Harris 0 and has proven useful in some specific applications where mechanical properties are less critical.

# Stay-Silv'5

Stay-Silv<sup>®</sup> 5 is useful primarily where fit-up cannot be tightly controlled. Stay-Silv<sup>®</sup> 5 is a medium melting range alloy.

# Stay-Silv 6

Stay-Silv® 6 is slightly more fluid and can be used where closer tolerances are available and is somewhat more ductile than Harris 0.

# Stay-Silv 15

Orders: 1.800.733.4533

Stay-Silv<sup>®</sup> 15 is the industry standard for air conditioning/refrigeration applications. Its melting range is useful in filling wider clearances while providing good service ductility.

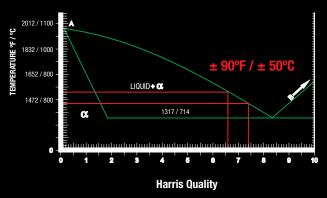


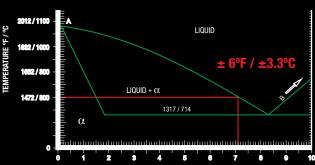
### Standard B-CuP-2 Quality

# OVER THE DECADES MANY THINGS HAVE CHANGED IN OUR INDUSTRY.

But our dedication to making the world's purest and most consistent brazing alloys has not changed; we are committed to giving you the best tool to do your job.

All alloys are available in rods, solid wires, and rings in both metric and imperial sizes according to European and American standards.







HARRIS MANUFACTURES THE MOST RECOGNIZED BRAZING ALLOYS IN THE WORLD.

THEY ARE MADE IN THE USA FROM ONLY THE PUREST RAW MATERIALS, ACCEPT NO IMITATIONS.

**ASK FOR GENIUNE HARRIS.** 

# **QUICK SELECTION GUIDE**



# **PHOS COPPER ALLOYS**

DESCRIPTION	DIA	LENGTH	PRESENTATION	PER PACKAGE	MASTER
.050 x 1/16 x 20 x 51 STICK TUBE	0.50 X 1/16"	20"	51 UNITS	TUBE	25 TUBES
.050 x 1/16 x 20 x 25 LB PACKAGE	0.50 X 1/16"	20"	25 LB	25 LB	вох
.050 x 1/8" x 28 STICK TUBE - 5LB	0.50 X 1/8"	28"	28 UNITS	TUBE	5 LB
.050 x 1/8" x 28 STICK TUBE - 25LB	0.50 X 1/8"	28"	28 UNITS	TUBE	25 TUBES
.050 x 1/8" x 20 x 5 LB PACKAGE	0.50 X 1/8"	20"	5 LB	TUBE	5 LB
050 x 1/8" x 20 x 25 LB PACKAGE	0.50 X 1/8"	20"	25 LB	25 LB	вох
050 x 1/8" x 20 x 25 LB PACKAGE	0.50 X 1/8"	20"	25 LB	25 LB	вох
1/16" DIA x 20 x 25 LB PACKAGE	1/16"	20"	25 LB	25 LB	вох
1/16" DIA x 36 x 25 LB PACKAGE	1/16"	36"	25 LB	25 LB	вох
1/16" DIA x 20 x 51 STICK TUBE	1/16"	20"	51 STICKS	TUBE	25 TUBES
2MM DIA x 20 STICK TUBE	2 MM	20"	20 STICKS	TUBE	25 TUBES
2MM DIA x 20 x 25 LB PACKAGE	2 MM	20"	25 LB	25 LB	вох
2MM DIA x 500MM x 20 STICK TUBE FC	2MM X 500 MM	20"	20 STICKS	TUBE	25 TUBES
3/32" DIA x 18 x 3 STICK TUBE	3/32"	18"	3 STICKS	TUBE	25 TUBES
3/32" DIA x 20 x 24 STICK TUBE	3/32"	20"	24 STICKS	TUBE	25 TUBES
3/32" DIA x 20 x 25 LB PACKAGE	3/32"	20"	25 LB	25 LB	вох
3/32" DIA x 36 x 25 LB PACKAGE	3/32"	36"	25 LB	25 LB	вох
3/32" SQ x 20 x 20 STICK TUBE	3/32"	20"	20 STICKS	TUBE	25 TUBES
3/32" SQ x 20 x 25 LB PACKAGE	3/32"	20"	25 LB	25 LB	вох
3/32" SQ x 36 x 25 LB PACKAGE	3/32"	36"	25 LB	25 LB	вох
1/8" DIA x 20 x 14 STICK TUBE	1/8"	20"	14 STICKS	TUBE	25 TUBES
1/8" DIA x 20 x 25 LB PACKAGE	1/8"	20"	25 LB	25 LB	вох
1/8" DIA x 36 x 25 LB PACKAGE	1/8"	36"	25 LB	25 LB	вох
1/8" SQ x 20 x 11 STICK TUBE	1/8"	20"	11 STICKS	TUBE	25 TUBES
1/8" SQ x 20 x 25 LB PACKAGE	1/8"	20"	25 LB	25 LB	вох
1/8" SQ x 36 x 10 LB PACKAGE	1/8"	36"	10 LB	TUBE	вох
1/8" SQ x 36 x 25 LB PACKAGE	1/8"	36"	25 LB	25 LB	вох
3/16" DIA x 36 x 25 LB PACKAGE	3/16"	36"	25 LB	25 LB	вох
1/4" DIA x 36 x 25 LB PACKAGE BLANK	1/4"	36"	25 LB	25 LB	вох
.050 x 1/8" x MINI - PACK 8 STICK POP	0.50 X 1/8"	18"	8 STICKS	PACK	4 PACKS*

							0
	CKADE		ROWING THE P.	S ANIESTINA E	SHOWASTIN	Si AIIS KON	<b></b>
DYNAFLOW <sup>®</sup>	BLOCKADE <sup>®</sup>	HARRIS 0	STAY-SILV <sup>®</sup> 2	STAY-SILV <sup>®</sup> 5	STAY-SILV <sup>®</sup> 6	STAY-SILV <sup>®</sup> 15	LFB
						15320F1	
						15320F	
D620F15P	BK220R15P	0620F15P	2620F15P	5620F15P	6620F15P	15620F15P	
D620F1		0620F1	2620F1	5620F1	6620F1	15620F1	
				5620F5			
D620F		0620F	2620F	5620F	6620F	156205	
		0636F	2636F	5636F	6636F	15636F	
	BK320R	0320R	2320R	5320R		15320R	
	BK336R	0336R	2336R	5336R	6336R	15336R	
		0320R1		5320R1		15320R1	
	BK220R1						
	BK220R1						
	BKFC2500R1						
							015FC503P0P
		0520R1		5520R1		15520R1	
D520R	BK520R	0520R	2520R	5520R		15520R	
D536R	BK536R	0536R	2536R	5536R	6536R	15536R	
		0520S1					
		0520S	2520S			15520S	
		0536S		5536S		15536S	
		0620R1		5620R1		155620R1	
D620R	BK620R	0620R	2620R	5620R		15620R	
	BK636R	0636R	2636R	5636R	6636R	15636R	
						15620S1	
		0620S				15620S	
D636S						15636S10	
		0636S		5636S	6636S	15636S	
					6836R		
		0936RK					
D620FMP0P		0620FMP0P		5620FMP0P		1520FMP0P	

# DYNAFLOW

# **DESCRIPTION**

Dynaflow® is an exceptionally pure phosphorus/copper/silver brazing alloy recommended for all copper-to-copper and copper-to-brass applications. Dynaflow® is a premium, medium range, silver alloy. It has excellent strength and ductility. It can be used as a replacement for 15% silver. Perfect for brazing both tight and loose fitted applications. It is a great choice for HVAC/R technicians.

# **DETAILS:**

Classification: N/A

Solidus: 1190°F / 643°C Liquidus: 1465°F / 796°C Fluidity Rating: 3

## **Typical Applications:**

Premium alloy for copper or brass. Recommended joint clearance .003 - .006" (.076 - .152 mm).

# ROHS







PART NO.	DESCRIPTION	DIA	LENGTH	PRESENTATION	PER PACKAGE	MASTER	CHEMICAL COMPOSITION
D620F15P	.050 x 1/8" x 28 STICK TUBE - 5 LB	0.50 X 1/8"	28"	28 UNITS	TUBE	5 LB	
D620F1	.050 x 1/8" x 28 STICK TUBE - 25 LB	0.50 X 1/8"	28"	28 UNITS	TUBE	25 TUBES	
D620F	.050 x 1/8" x 20 x 5 LB PACKAGE	0.50 X 1/8"	20"	5 LB	TUBE	5 LB	
D520R	3/32" DIA x 20 x 25 LB PACKAGE	3/32"	20"	25 LB	25 LB	BOX	6.1% PHOSPHORUS
D536R	3/32" DIA x 36 x 25 LB PACKAGE	3/32"	36"	25 LB	25 LB	вох	87.9% COPPER
D620R	1/8" DIA x 20 x 25 LB PACKAGE	1/8"	20"	25 LB	25 LB	вох	
D636S	1/8" SQ x 36 x 25 LB PACKAGE	1/8"	36"	25 LB	25 LB	вох	
D620FMP0P	.050 x 1/8" x MINI - PACK 8 STICK POP	0.50 X 1/8"	18"	8 STICKS	PACK	4 TUBES*	

# PHOS COPPER ALLOYS

MODEL SHOWN:

BK220R15P

# BLOCKADE

# **DESCRIPTION**

Blockade®'s innovative composition provides the ability to form a large shoulder or cap at the braze connection. It is a low melting temperature alloy which is very fluid and fast flowing. Best for tight fitting connections under two inches diameter and great for copper to brass applications like solenoid valves, ball valves, distributors, and schrader valves. Blockade® is self-fluxing on copper and its lower melting temperature makes it an excellent choice for brass.

## **DETAILS:**

Solidus: 1178°F / 637°C Liquidus: 1247°F/ 674° Fluidity Rating: 7 Classification: AWS A5.8 BCuP-9

# **Typical Applications:**

For copper or brass. Lower brazing temperature, excellent replacement for many silver bearing BCuP alloys. Can also be used to replace some BAg alloys. Recommended joint clearance .002 - .005" (.058 - 0.127 mm).







PART NO.	DESCRIPTION	DIA	LENGTH	PRESENTATION	PER PACKAGE	MASTER	CHEMICAL COMPOSITION
BK220R15P	.050 X 1/8" X 28 STICK TUBE - 5 LB	0.50 X 1/8"	28"	28 UNITS	TUBE	5 LB	
BK320R	1/16" DIA X 20 X 25 LB PACKAGE	1/16"	20"	25 LB	25 LB	вох	
BK336R	1/16" DIA X 36 X 25 LB PACKAGE	1/16"	36"	25 LB	25 LB	вох	
BK220R1	2MM DIA X 20 STICK TUBE	2 MM	20"	20 STICKS	TUBE	25 TUBES	6.5% PHOSPHORUS
BK220R	2MM DIA X 20 X 25 LB PACKAGE	2 MM	20"	25 LB	25 LB	вох	6% - 7% TIN
BKFC2500R1	2MM DIA X 500MM X 20 STICK TUBE FC	2MM X 500 MM	20"	20 STICKS	TUBE	25 TUBES	.01 - 40% SILICON
BK520R	3/32" DIA X 20 X 25 LB PACKAGE	3/32"	20"	25 LB	25 LB	вох	BALANCE COPPER
BK536R	3/32" DIA X 36 X 25 LB PACKAGE	3/32"	36"	25 LB	25 LB	вох	
BK620R	1/8" DIA X 20 X 25 LB PACKAGE	1/8"	20"	25 LB	25 LB	вох	
BK636R	1/8" DIA X 36 X 25 LB PACKAGE	1/8"	36"	25 LB	25 LB	вох	

# **IARRIS**0

# **DESCRIPTION**

Recognized and trusted all over the world, this is our most popular copper-to-copper brazing alloy which is used for aftermarket HVAC installation and repair. Harris 0 has extremely consistent flow characteristics because it is manufactured from the purest raw materials. The bright and shiny appearance of our finished material shows our advanced manufacturing process capabilities and dedication to quality.

# **DETAILS:**

DIN8513 L-CuP7

**Solidus:** 1310°F / 710°C **Liquidus:** 1475°F/ 802°C

Fluidity Rating: 5
Classification:
AWS A5.8 BCuP-2

Typical Applications:

For copper or brass. Good for application where moderate fit-up can maintained and brazing temperature is not critical.

Recommended joint clearance .002 - .007"

(0.051 - 0.177 mm).

ROHS TE



							·
PART NO.	DESCRIPTION	DIA	LENGTH	PRESENTATION	PER PACKAGE	MASTER	CHEMICAL COMPOSITION
0620F15P	.050 x 1/8" x 28 STICK TUBE - 5 LB	0.50 X 1/8"	28"	28 UNITS	TUBE	5 LB	
0620F1	.050 x 1/8" x 28 STICK TUBE - 25LB	0.50 X 1/8"	28"	28 UNITS	TUBE	25 TUBES	
0620F	.050 x 1/8" x 20 x 25 LB PACKAGE	0.50 X 1/8"	20"	25 LB	25 LB	вох	
0636F	.050 x 1/8" x 36 x 25 LB PACKAGE	0.50 X 1/8"	36"	25 LB	25 LB	вох	
0320R	1/16" DIA x 20 x 25 LB PACKAGE	1/16"	20"	25 LB	25 LB	вох	
0336R	1/16" DIA x 36 x 25 LB PACKAGE	1/16"	36"	25 LB	25 LB	вох	
0320R1	1/16" DIA x 20 x 51 STICK TUBE	1/16"	20"	51 STICKS	TUBE	25 TUBES	
0520R1	3/32" DIA x 20 x 24 STICK TUBE	3/32"	20"	24 STICKS	TUBE	25 TUBES	
0520R	3/32" DIA x 20 x 25 LB PACKAGE	3/32"	36"	25 LB	25 LB	вох	
0536R	3/32" DIA x 36 x 25 LB PACKAGE	3/32"	36"	25 LB	25 LB	вох	92.9% COPPER 7.1% PHOSPHORUS
0520S1	3/32" SQ x 20 x 20 STICK TUBE	3/32"	20"	20 STICKS	TUBE	25 TUBES	7.1% PHUSPHUNUS
0520S	3/32" SQ x 20 x 25 LB PACKAGE	3/32"	20"	25 LB	25 LB	вох	
0536S	3/32" SQ x 36 x 25 LB PACKAGE	3/32"	36"	25 LB	25 LB	вох	
0620R1	1/8" DIA x 20 x 14 STICK TUBE	1/8"	20"	14 STICKS	TUBE	25 TUBES	
0620R	1/8" DIA x 20 x 25 LB PACKAGE	1/8"	20"	25 Lb	25 lb	вох	
0636R	1/8" DIA x 36 x 25 LB PACKAGE	1/8"	36"	25 LB	25 LB	вох	
0620S	1/8" SQ x 20 x 25 LB PACKAGE	1/8"	20"	25 LB	25 LB	вох	
0636S	1/8" SQ x 36 x 25 LB PACKAGE	1/8"	36"	25 Lb	25 lb	вох	
0936RK	1/4" DIA x 36 x 25 LB PACKAGE BLANK	1/4"	36"	25 LB	25 LB	вох	
0620FMPOP	.050 x 1/8" x MINI - PACK 8 STICK POP	0.50 X 1/8"	18"	8 STICKS	PACK	4 PACKS*	

Orders: 1.800.733.4533

PERFORMANCE FOCUS

PHOSPHORUS CONTENT

Harris brazing alloys are the result of proprietary technology that precisely controls the phosphorus content above market standards.

The phosphorous content determines the precise melting temperature and performance. All Harris phosphorus/copper and silver/phosphorus/copper brazing alloys conform to +/- 6° Fahrenheit of the specified liquidus temperature. Conformity to such specification assures the operator of consistent brazing performance with every application. The advantage is apparent in automated brazing operations where control of flow temperatures can significantly reduce the incidence of rejects.

# STAY-SILV 2

# **DESCRIPTION**

Stay-Silv  $2^{\circ}$  is an economical, low silver alloy, designed to broaden melting range of Harris 0, and has proven useful in some specific applications where mechanical properties are less critical.

### **DETAILS:**

**Solidus:** 1190°F / 643°C

Liquidus: 1450°F/ 788°C
Fluidity Rating: 4
Classification:

AWS A5.8 BCuP-6 BS1845 CP2

# **Typical Applications:**

For copper or brass. Sluggish flow, used for joints with wider clearance. Recommended joint clearance . 003 - .005" (.076 - .127 mm).

RoHS USA



PART NO.	DESCRIPTION	DIA	LENGTH	PRESENTATION	PER PACKAGE	MASTER	CHEMICAL COMPOSITION
2620F15P	.050 x 1/8" x 28 STICK TUBE - 5LB	0.50 X 1/8"	28	28 UNITS	TUBE	5LB	
2620F1	.050 x 1/8" x 28 STICK TUBE - 25 TUBE	0.50 X 1/8"	28	28 UNITS	TUBE	25 TUBES	
2620F	.050 x 1/8" x 20 x 25 LB BOX	0.50 X 1/8"	20"	25 LB	25 LB	BOX	
2636F	.050 x 1/8" x 36 x 25 LB PACKAGE	0.50 X 1/8"	36"	25 LB	25 LB	BOX	
2320R	1/16" DIA x 20 x 25 LB BOX	1/16"	20"	25 LB	25 LB	BOX	2% SILVER
2336R	1/16" DIA x 36 x 25 LB BOX	1/16"	36"	25 LB	25 LB	BOX	7% PHOSPHORUS 91% COPPER
2520R	3/32" DIA x 20 x 25 LB BOX	3/32"	20"	25 LB	25 LB	BOX	9170 GUFFEN
2536R	3/32" DIA x 36 x 25 LB PACKAGE	3/32"	36"	25 LB	25 LB	BOX	
2520S	3/32" SQ x 20 x 25 LB PACKAGE	3/32"	20"	25 LB	25 LB	BOX	
2620R	1/8" DIA x 20 x 25 LB PACKAGE	1/8"	20"	25 LB	25 LB	BOX	
2636R	1/8" DIA x 36 x 25 LB PACKAGE	1/8"	36"	25 LB	25 LB	BOX	

# **PHOS COPPER ALLOYS**

MODEL SHOWN: 5620F15P

# **DESCRIPTION**

This medium-range alloy is well suited where close fit-up cannot be maintained. This filler metal is somewhat more ductile than Harris 0 or Stay-Silv  $2^{\circ}$ .

### **DETAILS:**

Solidus: 1190°F / 643°C Liquidus: 1500°F / 816°C Fluidity Rating: 3 Classification:

AWS A5.8 BCuP-3 BS1845 CP4

# **Typical Applications:**

For copper or brass. Used to bridge gaps where close fit-up cannot be maintained. Recommended joint clearance . 003 - .006" (.076 - .152 mm).







PART NO.	DESCRIPTION	DIA	LENGTH	PRESENTATION	PER PACKAGE	MASTER	CHEMICAL COMPOSITION
							OOMI OSITION
5620F15P	.050 x 1/8" x 28 STICK TUBE - 5LB	0.50 X 1/8"	28"	28 UNITS	TUBE	5 LB	
5620F1	.050 x 1/8" x 28 STICK TUBE - 25LB	0.50 X 1/8"	28"	28 UNITS	TUBE	25 TUBES	
5620F5	. 050 x 1/8" x 20 x 5 LB PACKAGE	0.50 X 1/8"	20"	5 LB	TUBE	5 LB	
5620F	.050 x 1/8" x 20 x 25 LB PACKAGE	0.50 X 1/8"	20"	25 LB	25 LB	BOX	
5636F	.050 x 1/8" x 36 x 25 LB PACKAGE	0.50 X 1/8"	36"	25 LB	25 LB	вох	1
5320R	1/16" DIA x 20 x 25 LB PACKAGE	1/16"	20"	25 LB	25 LB	BOX	
5336R	1/16" DIA x 36 x 25 LB PACKAGE	1/16"	36"	25 LB	25 LB	BOX	FOV OULVED
5320R1	1/16" DIA x 20 x 51 STICK TUBE	1/16"	20"	51 STICKS	TUBE	25 TUBES	5% SILVER 6% PHOSPHORUS
5520R1	3/32" DIA x 20 x 24 STICK TUBE	3/32"	20"	24 STICKS	TUBE	25 TUBES	89% COPPER
5520R	3/32" DIA x 20 x 25 LB PACKAGE	3/32"	20"	25 LB	25 LB	BOX	0970 GOLLEN
5536R	3/32" DIA x 36 x 25 LB PACKAGE	3/32"	36"	25 LB	25 LB	BOX	
5536S	3/32" SQ x 36 x 25 LB PACKAGE	3/32"	36"	25 LB	25 LB	BOX	
5620R1	1/8" DIA x 20 x 14 STICK TUBE	1/8"	20"	14 STICKS	TUBE	25 TUBES	
5620R	1/8" DIA x 20 x 25 LB PACKAGE	1/8"	20"	25 LB	25 LB	BOX	
5636R	1/8" DIA x 20 x 25 LB PACKAGE	1/8"	20"	25 LB	25 LB	ВОХ	
5636S	1/8" SQ x 36 x 25 LB PACKAGE	1/8"	36"	25 LB	25 LB	ВОХ	
5620FMP0P	.050 x 1/8" x MINI - PACK 8 STICK POP	0.50 X 1/8"	18"	8 STICKS	PACK	4 PACKS*	

MODEL SHOWN: 6620F15P

# HAY-SILV 6

# **DESCRIPTION**

These medium-range alloys are well suited where close fit-up cannot be maintained. These filler metals are somewhat more ductile than Harris 0 or Stay-Silv 2.

# **DETAILS:**

**Solidus:** 1190°F / 643°C **Liquidus:** 1425°F / 774°C

Fluidity Rating: 5 Classification:

N/A

**Typical Applications:** 

For copper or brass. Medium range alloy. Recommended joint clearance . 002 - .005"

(.076 - .051 mm).

ROHS USA



PART NO.	DESCRIPTION	DIA	LENGTH	PRESENTATION	PER PACKAGE	MASTER	CHEMICAL COMPOSITION
6620F15P	.050 x 1/8" x 28 STICK TUBE - 5LB	0.50 X 1/8"	28"	28 UNITS	TUBE	5 LB	
6620F1	.050 x 1/8" x 28 STICK TUBE - 25LB	0.50 X 1/8"	28"	28 UNITS	TUBE	25 TUBES	
6620F	.050 x 1/8" x 20 x 25 LB PACKAGE	0.50 X 1/8"	20"	25 LB	25 LB	вох	
6636F	.050 x 1/8" x 36 x 25 LB PACKAGE	0.50 X 1/8"	36"	25 LB	25 LB	вох	6% SILVER
6336R	1/16" DIA x 36 x 25 LB PACKAGE	1/16"	36"	25 LB	25 LB	вох	6.5% PHOSPHORUS
6536R	3/32" DIA x 36 x 25 LB PACKAGE	1/8"	36"	25 LB	25 LB	вох	87.5% COPPER
6636R	1/8" DIA x 36 x 25 LB PACKAGE	1/8"	36"	25 LB	25 LB	вох	
6636S	1/8" SQ x 36 x 25 LB PACKAGE	1/8"	36"	25 LB	25 LB	вох	
6836R	3/16" DIA x 36 x 25 LB PACKAGE	3/16"	36"	25 LB	25 LB	вох	
							*



TURN TO HARRIS FOR THE MOST COMPLETE LINE OF BRAZING PRODUCTS

CAN'T FIND WHAT YOU ARE LOOKING FOR?

CALL OUR DEDICATED WHOLESALE CUSTOMER SERVICE GROUP AT 1.800.733.4533

# STAY-SILV 15

# DESCRIPTION

For many years, the standards of the industry Harris Stay-Silv® 15 silver alloys has proven its value. This filler metal is excellent for situations in which close fit-up does not exist, and where thermal expansion and service vibration are involved.

# **DETAILS:**

**Classification:** 

**Solidus:** 1190°F / 643°C

Liquidus: 1480°F / 804°C
Fluidity Rating: 3

AWS A5.8 BCuP-5 BS1845 CP1

## **Typical Applications:**

For copper or brass. Useful for wide clearances. Recommended joint clearance . 002 - .006"

(.076 - .152 mm).



PART NO.	DESCRIPTION	DIA	LENGTH	PRESENTATION	PER PACKAGE	MASTER	CHEMICAL COMPOSITION
15320F1	.050 x 1/16 x 20 x 51 STICK TUBE	0.50 X 1/16"	20"	51 UNITS	TUBE	25 TUBES	
15320F	.050 x 1/16 x 20 x 25 LB PACKAGE	0.50 X 1/16"	20"	25 LB	25 LB	BOX	
15620F15P	.050 x 1/8" x 28 STICK TUBE - 5LB	0.50 X 1/8"	28"	28 UNITS	TUBE	5 LB	
15620F1	.050 x 1/8" x 28 STICK TUBE - 25LB	0.50 X 1/8"	28"	28 UNITS	TUBE	25 TUBES	
15620F	.050 x 1/8" x 20 x 25 LB PACKAGE	0.50 X 1/8"	20"	25 LB	25 LB	BOX	
15636F	.050 x 1/8" x 36 x 25 LB PACKAGE	1/16"	36"	25 LB	25 LB	BOX	
15320R	1/16" DIA x 20 x 25 LB PACKAGE	1/16"	20"	25 LB	25 LB	BOX	
15336R	1/16" DIA x 36 x 25 LB PACKAGE	1/16"	36"	25 LB	25 LB	BOX	
15320R1	1/16" DIA x 20 x 51 STICK TUBE	1/16"	20"	51 STICKS	TUBE	25 TUBES	
15520R1	3/32" DIA x 20 x 24 STICK TUBE	3/32"	20"	24 STICKS	TUBE	25 TUBES	450/ OH VED
15520R	3/32" DIA x 20 x 25 LB PACKAGE	3/32"	20"	25 LB	25 LB	BOX	15% SILVER 5% PHOSPHORUS
15536R	3/32" DIA x 36 x 25 LB PACKAGE	3/32"	36"	25 LB	25 LB	BOX	80% COPPER
15520S	3/32" SQ x 20 x 25 LB PACKAGE	3/32"	20"	25 LB	25 LB	BOX	] 0070 0011 211
15536S	3/32" SQ x 36 x 25 LB PACKAGE	3/32"	36"	25 LB	25 LB	BOX	
15620R1	1/8" DIA x 20 x 14 STICK TUBE	1/8"	20"	14 STICKS	TUBE	25 TUBES	
15620R	1/8" DIA x 20 x 25 LB PACKAGE	1/8"	20"	25 LB	25 LB	BOX	
15636R	1/8" DIA x 36 x 25 LB PACKAGE	1/8"	36"	25 LB	25 LB	BOX	
15620S1	1/8" SQ x 20 x 11 STICK TUBE	1/8"	20"	11 STICKS	TUBE	25 TUBES	
15620S	1/8" SQ x 20 x 25 LB PACKAGE	1/8"	20"	25 LB	25 LB	BOX	
15636S10	1/8" SQ x 36 x 10 LB PACKAGE	1/8"	36"	10 LB	TUBE	BOX	
15636S	1/8" SQ x 36 x 25 LB PACKAGE	1/8"	36"	25 LB	25 LB	BOX	
1520FMP0PW	.050 x 1/8" x MINI - PACK 8 STICK POP	0.50 X 1/8"	18"	8 STICKS	PACK	4 PACKS*	

# LFB

# **LOW FUMING BRONZE**

MODEL SHOWN: 015FC503POP

# DESCRIPTION

A braze-welding alloy used to braze steel, steel alloys, and cast iron. LFB is frequently used to braze steel brackets, straps, angles and related fittings. Rod is deposited by melting it along the length of the joint. This alloy requires wider joint gaps, fillets, or vee-grooved butt joints for best results.

# **DETAILS:**

Classification: N/A

Solidus: 1590°F / 866°C Liquidus: 1630°F / 888°C Fluidity Rating: N/A

# **Typical Applications:**

For steel, steel alloys, and cast iron.













PART NO.	DESCRIPTION	DIA	LENGTH	PRESENTATION	PER PACKAGE	CHEMICAL COMPOSITION

**015FC503P0P** 3/32" DIA x 18 x 3 STICK TUBE 3/32" 18" 3 STICKS - -

58% COPPER BALANCE OTHER

MODEL SHOWN:

RF15750

# ROHS COMPLIANT LINE COMPLIANT

# DESCRIPTION

Ring of Fire™ is the perfect alternative for any brazing project. It's easy to use, gives you a consistent braze every time and meets the same high standards you expect from Harris.

# TYPICAL APPLICATIONS:

When you're working in the field, you need supplies and tools you can rely on and that make your job easier. Ring of  $Fire^{TM}$  is a great alternative to rod for any brazing project. It's easy to use and gives you a consistent braze every time. With the same formulation, testing and standards as the Harris' signature  $Stay-Silv^{\textcircled{R}}$  15 (15% silver alloy), you can now purchase it in ring form.

\*Free display with purchase of all sizes

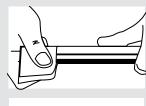


PART NO.	DESCRIPTION	SIZE
RF15250	SS15 - 1/4 JOINT RING X 25 PKG	1/4"
RF15375	SS15 - 3/8 JOINT RING X 25 PKG	3/8
RF15500	SS15 - 1/2 JOINT RING X 25 PKG	1/2
RF15625	SS15 - 5/8 JOINT RING X 25 PKG	5/8
RF15750	SS15 - 3/4 JOINT RING X 25 PKG	3/4
RF15875	SS15 - 7/8 JOINT RING X 25 PKG	7/8
RF151125	SS15 - 1 1/8 JOINT RING X 10 PKG	1 1/8
RF15VAR	SS15 - TUBING JOINT RING VARIETY PACK	VARIETY

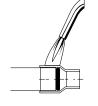
# RING OF FIRE

# 3 STEPS FOR A TIGHT, LEAK-PROOF JOINT USING STAY-SILV 15% BRAZING RINGS









- Clean the tube, pipe and fittings to be brazed.
- Place the Ring of Fire inside the coupling and insert the tube. Be sure the ring is at the bottom and touches the end of the tube.
- Heat the tube and coupling, applying heat to all the parts. Heat will transfer throughout the part and draw the alloy through the capillary space. The molten braze will appear around the top of the coupling for easy visual verification of the completed braze.

# HIGH SILVER ALLOYS CADMIUM-FREE

THE HARRIS PRODUCTS GROUP MANUFACTURES A COMPLETE LINE OF CADMIUM-FREE, HIGH SILVER BRAZING ALLOYS. ONLY PURE BASE METALS ARE USED. PRECISION PRODUCTION PROCEDURES ENSURE CONSISTENCY IN PRODUCT QUALITY, COMPOSITION, CHEMISTRY, DIMENSION, AND PERFORMANCE.



# **GET CONNECTED**

Go to www.twitter.com/HarrisProducts

# SAFETY-SILV® 25

A low cost, general purpose silver brazing alloy. Exhibits moderate ductility and slightly higher melting temperature than alloys containing higher percentages of silver and/or tin.

# SAFETY-SILV® 30

A cadmium free alloy with a melting range of 175°F (79°C) with good flow and good fillet forming quality. It produces high strength and ductile joints.

# SAFETY-SILV® 35

This smooth flowing alloy exhibits good ductility on ferrous and non-ferrous base materials. It is often used as an economical alternative to higher silver content alloys.

# **SAFETY-SILV® 38T**

This tin bearing alloy combines excellent fillet-forming characteristics with good flow properties. The addition of a small amount of tin provides qualities normally associated with alloys containing greater quantities of silver.

# SAFETY-SILV® 40T

Similar to 38T in its ability for excellent fillets and maintain good mechanical properties while flowing at a lower temperature.

# SAFETY-SILV® 45

Excellent general-purpose brazing alloy. Good ductility and capillary flow. Color is silver to light yellow. Available in flux coated (the flux is on the wire) which eliminates manual flux application.

# SAFETY-SILV® 45T



Performs like a 45% silver, cadmium bearing alloy, but is cadmium-free. Lower melting temperature than Safety-Silv<sup>®</sup> 45. Excellent fillet forming qualities. Produces high strength, ductile joints. NSF certified to NSF 51.

# SAFETY-SILV® 50

This composition has long been an industry standard. Similar to Safety-Silv<sup>®</sup> 45, it is an excellent choice for applications requiring a good blend of strength, ductility, and electrical conductivity.

# **SAFETY-SILV® 50N**

Often used to braze stainless steel to limit interface corrosion. It is also an excellent choice for tungsten carbide brazing applications.

## SAFETY-SILV® 56

Orders: 1.800.733.4533



High silver content alloy that makes premium quality brazes. Free flowing with unsurpassed capillary attraction and deep penetration. Ductility is high, and corrosion resistance is excellent. Offers highest elongation of silver brazing alloys. Can be used in the food processing industry. Silver color is an excellent match for stainless steel and silverware applications. NSF certified to NSF 51.



# SINCE 1986, THE HARRIS PRODUCTS GROUP HAS MANUFACTURED AND SOLD CADMIUM-FREE ALLOYS.

Our cadmium-free alloys offer excellent performance characteristics and dependable results, while eliminating hazardous cadmium fumes. The charts throughout this brochure allow our customers to select the appropriate alloy. If you need additional technical assistance please call 1-800-733-4533 or visit our website at www.harrisproductsgroup.com.





**WE MANUFACTURE A COMPLETE LINE OF LOW TEMPERATURE, FREE-FLOWING ALLOYS WITH EXCEPTIONAL FILLET FORMING QUALITY FOR FERROUS AND NON-FERROUS METALS.** 

**AVAILABLE IN BARE** RODS, FLUX COATED, AND FLUX CORED.

TURN TO THE PROS - TURN TO HARRIS. To learn more about high silver applications and techniques.

# **QUICK SELECTION GUIDE**

# **HIGH SILVER ALLOYS**

DESCRIPTION	DIA	LENGTH	WEIGHT	UNITS	PER PACKAGE	MASTER
3/64" x 1 T.O. PACKAGE	3/64"		1 T.O.	COIL		25 PKS
3/64" x 5 T.O. PACKAGE	3/64"		5 T.O.	COIL		24 PKS
3/64" x 50 T.O. COIL	3/64"		50 T.O.	COIL		1 COIL
1/16" x 1 T.O. PACKAGE	1/16"		1 T.O.	COIL		25 PKS
1/16" x 3 T.O. PACKAGE	1/16"		3 T.O.	COIL		24 PKS
1/16" x 5 T.O. PACKAGE	1/16"		5 T.O.	COIL		24 PKS
1/16" x 25 T.O. COIL	1/16"		25 T.O.	COIL		1 COIL
1/16" x 50 T.O. COIL	1/16"		50 T.O.	COIL		1 COIL
1/16" x 18 x 15 T.O. TUBE	1/16"	18"	15 T.O.	TUBE		25 TUBES
1/16" x 36 x 365 T.O.	1/16"	36"	300 T.O.	вох		300 T.O.
1/16" x 36 x 50 T.O. TUBE	1/16"	36"	50 T.O.	TUBE		600 T.O.
1/32" x 1 T.O. PACKAGE	1/32"		1 T.O.	COIL		25 PKS
1/32" x 3 T.O. PACKAGE	1/32"		3 T.O.	COIL		24 PKS
1/32" x 5 T.O. PACKAGE	1/32"		5 T.O.	COIL		24 PKS
1/32" x 50 T.O. COIL	1/32"		50 T.O.	COIL		1 COIL
3/32" x 1 T.O. PACKAGE	3/32"		1 T.O.	COIL		25 PKS
3/32" x 3 T.O. PACKAGE	3/32"		3 T.O.	COIL		24 PKS
3/32" x 5 T.O. PACKAGE	3/32"		5 T.O.	COIL		24 PKS
3/32" x 36 x 50 T.O. TUBE	3/32"	36"	50 T.O.	TUBE		300 T.O.
3/32" x 50 T.O. COIL	3/32"		50 T.O.	COIL		1 COIL
3/32"DIA x 36 x 365 T.O.	3/32"	36"	300 T.O.	вох		300 T.O.
3/32" x 18 x 15 T.O. TUBE	3/32"	18"	15 T.O.	TUBE		25 TUBES
1/8" x 18 x 15 T.O. TUBE	1/8"	18"	15 T.O.	TUBE	_	25 TUBES
1/8" x 50 T.O. COIL	1/8"		50 T.O.	COIL		1 COIL
1/16" x 18 x 4 T.O. TUBE - FC	1/16"	18"	4 T.O.	TUBE		25 TUBES
SILVER SOLDER KIT	1/16"		1 T.O.	COIL	12 KITS	48 KITS
SILVER SOLDER KIT POP	1/16"		1 T.O.	COIL	4 KITS	4 KITS
1/16" x 18 MINI-PACK 5 STICK POP	1/16"	18"	5 Sticks		4 PKS	4 PKS
3/32" x 18 MINI-PACK 3 STICK POP	3/32"	18"	3 Sticks		4 PKS	4 PKS















SAFETY-SILV <sup>®</sup> 25	SAFETY-SILV <sup>®</sup> 30	SAFETY-SILV <sup>®</sup> 35	SAFETY-SILV <sup>®</sup> 38T	SAFETY-SILV <sup>®</sup> 40	SAFETY-SILV <sup>®</sup> 40T	SAFETY-SILV <sup>®</sup> 45
						4521
						4525
	30250					45250H
	3031	3531		4031		4531
		3533		4033		4533
		35325				45325H
25350	30350	35350	38T350	40350H	40T350	45350H
25318L	30318L	35318L		40318L	40T318L	45318L
			Z38T336			
			38T336L			45336L
						4511
						4513
						4515
						45150H
						4551
						4553
						4555
				40536L		45536L
25550		35550	38T550	40550H	40T550	45550H
	30518L	35518L			40T518L	45518L
	30618L	35618L				45618L
	30F3184	35F3184		40F3184		
						45K
						45KP0P
						45318LMP0P
						45518LMP0P

# **QUICK SELECTION GUIDE**

# **HIGH SILVER ALLOYS**

2MM x 500 MM 4 STICK TUBE	DESCRIPTION	DIA	LENGTH	WEIGHT	UNITS	PER PACKAGE	MASTER
3/64" x 50 T.O. COIL   3/64"   50 T.O.   COIL   1 COIL   1 COIL   3/64" x 51 IB SPOOL   3/64"   25 IB (365 T.O.   5 POOL   365 T.O.   1 SPOOL   1 1/16" x 1 T.O. PACKAGE   1/16"   1 T.O.   COIL   25 PKS   1 1/16" x 25 T.O. PACKAGE   1/16"   3 T.O.   COIL   24 PKS   1/16" x 25 T.O. PACKAGE   1/16"   5 T.O.   COIL   24 PKS   1/16" x 25 T.O. BOX   1/16"   5 T.O.   COIL   1 COIL   1 COIL   1/16" x 25 T.O. BOX   1/16"   50 T.O.   COIL   1 COIL   1 COIL   1/16" x 18 x 15 T.O. TUBE   1/16" x 18 x 25 T.O. FC   1/16" x 18 x 25 T.O. FC   1/16" x 18 x 25 T.O. FC   1/16" x 18 x 25 T.O. TUBE   1	2MM x 500 MM 4 STICK TUBE	2MM	500MM	4 STICKS	TUBE		50 TUBES
25 LB (365 T.O.)   SPOOL   365 T.O.   1 SPOOL   11/6"   1 T.O.   COIL   25 PKS     11/6" x 3 T.O. PACKAGE   11/6"   3 T.O.   COIL   24 PKS     11/6" x 3 T.O. PACKAGE   11/6"   5 T.O.   COIL   24 PKS     11/6" x 3 T.O. PACKAGE   11/6"   5 T.O.   COIL   24 PKS     11/6" x 3 T.O. PACKAGE   11/6"   5 T.O.   COIL   24 PKS     11/6" x 5 T.O. BOX   11/6"   22 T.O.   COIL   1 COIL     11/6" x 18 T.O. TUBE   11/6"   18"   15 T.O.   TUBE   25 TUBES     11/6" x 18 A 40 x (9 STICK TUBE) - FC   11/6"   18"   1 LB   TUBE   2 LBS   8 LBS     11/6" x 18 MINI - PACK 3 STICK FOP   11/6"   18"   3 STICKS   PACK   4 PACKS   4 PACKS     11/6" x 18 MINI - PACK 3 STICK FOP   11/6"   18"   5 STICKS   PACK   4 PACKS   4 PACKS     11/6" x 36 x 50 T.O. TUBE   11/32"   5 T.O.   TUBE   2 STUBES     11/2" x 3 T.O. PACKAGE   11/32"   5 T.O.   COIL   2 4 PKS     11/32" x 5 T.O. PACKAGE   11/32"   5 T.O.   COIL   2 4 PKS     11/32" x 5 T.O. PACKAGE   3/32"   5 T.O.   COIL   2 2 PKS     3/32" x 5 T.O. PACKAGE   3/32"   5 T.O.   COIL   2 2 PKS     3/32" x 5 T.O. PACKAGE   3/32"   5 T.O.   COIL   2 2 PKS     3/32" x 5 T.O. PACKAGE   3/32"   5 T.O.   COIL   2 2 PKS     3/32" x 5 T.O. PACKAGE   3/32"   5 T.O.   COIL   2 2 PKS     3/32" x 5 T.O. PACKAGE   3/32"   3 T.O.   COIL   2 2 PKS     3/32" x 5 T.O. PACKAGE   3/32"   3 T.O.   COIL   2 2 PKS     3/32" x 5 T.O. PACKAGE   3/32"   3 T.O.   COIL   2 2 PKS     3/32" x 5 T.O. PACKAGE   3/32"   3 T.O.   COIL   2 2 PKS     3/32" x 5 T.O. PACKAGE   3/32"   3 T.O.   COIL   2 2 PKS     3/32" x 5 T.O. PACKAGE   3/32"   3 T.O.   COIL   2 2 PKS     3/32" x 5 T.O. PACKAGE   3/32"   3 T.O.   COIL   2 2 PKS     3/32" x 5 T.O. PACKAGE   3/32"   3 T.O.   COIL   2 2 PKS     3/32" x 5 T.O. PACKAGE   3/32"   3 T.O.   COIL   2 2 PKS     3/32" x 10 T.O. PACKAGE   3/32"   3 T.O.   COIL   2 2 PKS     3/32" x 10 T.O. PACKAGE   3/32"   3 T.O.   COIL   2 2 PKS     3/32" x 10 T.O. PACKAGE   3/32"   3 T.O.   COIL   2 2 PKS     3/32" x 10 T.O. PACKAGE   3/32"   18"   9 STICKS   TUBE   2 STUBES     3/32" x 10 T.O. PACKAGE	3/64" x 5 T.O. PACKAGE	3/64"		5 T.O.	COIL		24 PKS
17.6" x 1 T.O. PACKAGE	3/64" x 50 T.O. COIL	3/64"		50 T.O.	COIL		1 COIL
1/16" x 3 T.O. PACKAGE	3/64" x 25 LB SP00L	3/64"		25 LB (365 T.O.)	SP00L	365 T.O.	1 SP00L
1/16" x 5 T.O. PACKAGE	1/16" x 1 T.O. PACKAGE	1/16"		1 T.O.	COIL		25 PKS
1/16" x 25 T.O. BOX	1/16" x 3 T.O. PACKAGE	1/16"		3 T.O.	COIL		24 PKS
1/16" x 50 T.O. BOX	1/16" x 5 T.O. PACKAGE	1/16"		5 T.O.	COIL		24 PKS
1/16" x 18 x 15 T.O. TUBE	1/16" x 25 T.O. BOX	1/16"		25 T.O.	COIL		1 COIL
1/16" x 18 4oz (9 STICK TUBE) - FC	1/16" x 50 T.O. BOX	1/16"		50 T.O.	COIL		1 COIL
1/16" x 18 x (2) 1 LB BAGS IN TUBE - FC	1/16" x 18 x 15 T.O. TUBE	1/16"	18"	15 T.O.	TUBE		25 TUBES
1/16" x 18 MINI - PACK 3 STICK TUBE - FC	1/16" x 18 4oz (9 STICK TUBE) - FC	1/16"	18"	9 STICKS	TUBE		25 TUBES
1/16" x 18 MINI - PACK 5 STICK POP	1/16" x 18 x (2) 1 LB BAGS IN TUBE - FC	1/16"	18"	1 LB	TUBE	2 LBS	8 LBS
1/16" x 36 x 50 T.O. TUBE	1/16" x 18 MINI - PACK 3 STICK TUBE - FC	1/16"	18"	3 STICKS	PACK	4 PACKS	4 PACKS
1/32" x 1 T.O. PACKAGE	1/16" x 18 MINI - PACK 5 STICK POP	1/16"	18"	5 STICKS	PACK	4 PACKS	4 PACKS
1/32" x 5 T.O. PACKAGE	1/16" x 36 x 50 T.O. TUBE	1/16"	36"	50 T.O.	TUBE		25 TUBES
1/32" x 25 T.O. COIL   1/32"   25 T.O.   COIL   1 COIL   1 COIL   1/32" x 50 T.O. COIL   1/32" x 3 T.O. PACKAGE   3/32"   3 T.O.   COIL   24 PKS   3/32" x 3 T.O. PACKAGE   3/32"   3 T.O.   COIL   24 PKS   3/32" x 36 x 50 T.O. TUBE   3/32"   36"   50 T.O.   TUBE   25 TUBES   3/32" x 36 x 50 T.O. TUBE   3/32"   50 T.O.   COIL   1 COIL   1 COIL   3/32" x 18 x 4 oz (9 STICK TUBE) - FC   3/32"   18"   9 STICKS   TUBE   2 LBS   8 LBS   3/32" x 18 x 20 T.O. TUBE   3/32"   18"   15 T.O.   TUBE   2 LBS   3/32" x 18 x 300 T.O. BOX   3/32"   18"   300 T.O.   BOX   300 T.O.   3/32" x 18 x 300 T.O. BOX   3/32"   18"   300 T.O.   BOX   300 T.O.   3/32" DIA x 25 LB SPOOL   3/32"   18"   15 T.O.   TUBE   2 LBS   1 SPOOL	1/32" x 1 T.O. PACKAGE	1/32"		1 T.O.	COIL		25 PKS
1/32" x 50 T.O. COIL	1/32" x 5 T.O. PACKAGE	1/32"		5 T.O.	COIL		24 PKS
3/32" x 3 T.O. PACKAGE 3/32" 3/32" x 5 T.O. TUBE 3/32" 5 T.O. TUBE 25 TUBES 3/32" x 18 x 4 oz (9 STICK TUBE) - FC 3/32" 18" 15 T.O. TUBE 25 TUBES 3/32" x 18 x (2) 1LB BAG IN TUBE - FC 3/32" 18" 15 T.O. TUBE 25 TUBES 3/32" x 18 x 15 T.O. TUBE 3/32" x 18 x 300 T.O. BOX 3/32" x 18 x 300 T.O. BOX 3/32" DIA x 25 LB SPOOL 3/32" 18" 18" 15 T.O. TUBE 25 TUBES 3/32" x 18 x 15 T.O. TUBE 1/8" x 18 x 4 oz (9 STICK TUBE) - FC 1/8" 18" 15 T.O. TUBE 25 TUBES 1/8" x 18 x 4 oz (9 STICK TUBE) - FC 1/8" 18" 15 T.O. TUBE 25 TUBES 1/8" x 18 x 4 oz (9 STICK TUBE) - FC 1/8" 18" 15 T.O. TUBE 25 TUBES 1/8" x 18 x 4 oz (9 STICK TUBE) - FC 1/8" 18" 15 T.O. TUBE 25 TUBES 1/8" x 18 x 4 oz (9 STICK TUBE) - FC 1/8" 18" 15 T.O. TUBE 25 TUBES 1/8" x 18 x 4 oz (9 STICK TUBE) - FC 1/8" 18" 15 T.O. TUBE 25 TUBES 1/8" x 18 x 0z 1 LB BAG IN TUBE - FC 1/8" 18" 15 T.O. TUBE 25 TUBES 1/8" x 18 x 50 T.O. COIL 1/8" 1 LB 1 TUBE 2 LBS 8 LBS 1/8" x 50 T.O. COIL 1 COIL 3/64" x 50 T.O. COIL 1 1 COIL 5 TUBE 5 TUBE 1 T.O. COIL 1 1 COIL 5 TUBE 5 TUBE 5 TUBE 5 TUBE 5 TUBE 1 TUB	1/32" x 25 T.O. COIL	1/32"		25 T.O.	COIL		1 COIL
3/32" x 5 T.O. PACKAGE 3/32" x 36 x 50 T.O. TUBE 3/32" x 36 x 50 T.O. TUBE 3/32" x 50 T.O. COIL 3/32" x 50 T.O. COIL 3/32" x 18 x 4 oz (9 STICK TUBE) - FC 3/32" 18" 18" 9 STICKS TUBE 25 TUBES 3/32" x 18 x 4 oz (9 STICK TUBE) - FC 3/32" 18" 1 LB TUBE 2 LBS 8 LBS 3/32" x 18 x 15 T.O. TUBE 3/32" x 18 x 300 T.O. BOX 3/32" x 18 x 300 T.O. BOX 3/32" x 18 x 300 T.O. BOX 3/32" x 18 x 15 T.O. TUBE 1/8" x 18 x 15 T.O. TUBE 1/8" x 18 x 4 oz (9 STICK TUBE) - FC 1/8" 1 LB TUBE 2 LBS 8 LBS 1 STICKS 1 SPOOL 1 STUBES 1 STUBE	1/32" x 50 T.O. COIL	1/32"		50 T.O.	COIL		1 COIL
3/32" x 36 x 50 T.O. TUBE  3/32" x 50 T.O. COIL  3/32" x 18 x 4 oz (9 STICK TUBE) - FC  3/32" 18"  18"  9 STICKS  TUBE  25 TUBES  3/32" x 18 x 4 oz (9 STICK TUBE) - FC  3/32"  18"  1 LB  TUBE  2 LBS  8 LBS  3/32" x 18 x 15 T.O. TUBE  3/32" x 18 x 300 T.O. BOX  3/32" x 18 x 300 T.O. BOX  3/32" DIA x 25 LB SPOOL  1/8" x 18 x 15 T.O. TUBE  1/8" x 18 x 4 oz (9 STICK TUBE) - FC  1/8"  18"  15 T.O.  TUBE  25 TUBES  300 T.O.  BOX  300 T.O.  1 SPOOL  1 SPOOL  1 SPOOL  1/8" x 18 x 4 oz (9 STICK TUBE) - FC  1/8"  18"  9 STICKS  TUBE  25 TUBES  1/8" x 18 x 4 oz (9 STICK TUBE) - FC  1/8"  18"  1 LB  TUBE  2 LBS  8 LBS  1/8" x 18 x 4 oz (9 STICK TUBE) - FC  1/8"  18"  1 LB  TUBE  2 LBS  8 LBS  1 LBS  1 LB  TUBE  2 LBS  8 LBS  1 LBS  1 LBS  1 LB  TUBE  1 LB  TUBE  1 LB  TUBE  1 LB  TUBE  1 LB  1 LB  TUBE  1 LB  1 LB  TUBE  1 LB  1 COIL  3/64" x 50 T.O. COIL  1 COIL  5 O T.O.  COIL  1 COIL  1 COIL	3/32" x 3 T.O. PACKAGE	3/32"		3 T.O.	COIL		24 PKS
3/32" x 50 T.O. COIL  3/32" x 18 x 4 oz (9 STICK TUBE) - FC  3/32" 18" 9 STICKS  TUBE  25 TUBES  3/32" x 18 x (2) 1LB BAG IN TUBE - FC  3/32" 18" 15 T.O. TUBE  25 TUBES  3/32" x 18 x 300 T.O. BOX  3/32" 18" 300 T.O. BOX  3/32" 15 T.O. TUBE  25 TUBES  1/8" x 18 x 4 oz (9 STICK TUBE) - FC  1/8" 18" 9 STICKS  TUBE  25 TUBES  1/8" x 18 x 4 oz (9 STICK TUBE) - FC  1/8" 18" 1 LB  TUBE 2 LBS  8 LBS  1/8" x 18 x (2) 1 LB BAG IN TUBE - FC  1/8" 18" 1 LB  TUBE 2 LBS  8 LBS  1/8" x 50 T.O. COIL  1 COIL  3/64" x 50 T.O. COIL  1 COIL  50 T.O.  COIL  1 COIL	3/32" x 5 T.O. PACKAGE	3/32"		5 T.O.	COIL		24 PKS
3/32" x 18 x 4 oz (9 STICK TUBE) - FC       3/32"       18"       9 STICKS       TUBE       25 TUBES         3/32" x 18 x (2) 1LB BAG IN TUBE - FC       3/32"       18"       1 LB       TUBE       2 LBS       8 LBS         3/32" x 18 x 15 T.O. TUBE       3/32"       18"       15 T.O.       TUBE       25 TUBES         3/32" x 18 x 300 T.O. BOX       3/32"       18"       300 T.O.       BOX       300 T.O.         3/32" DIA x 25 LB SPOOL       3/32"       25 LB (365 T.O.)       SPOOL       1 SPOOL         1/8" x 18 x 4 5 T.O. TUBE       1/8"       18"       15 T.O.       TUBE       25 TUBES         1/8" x 18 x 4 oz (9 STICK TUBE) - FC       1/8"       18"       9 STICKS       TUBE       25 TUBES         1/8" x 18 x (2) 1 LB BAG IN TUBE - FC       1/8"       18"       1 LB       TUBE       2 LBS       8 LBS         1/8" x 50 T.O. COIL       1/8"       50 T.O.       COIL       1 COIL         3/64" x 50 T.O. COIL       3/64"       50 T.O.       COIL       12 KITS       48 KITS	3/32" x 36 x 50 T.O. TUBE	3/32"	36"	50 T.O.	TUBE		25 TUBES
3/32" x 18 x (2) 1LB BAG IN TUBE - FC 3/32" 18" 1 LB TUBE 2 LBS 8 LBS  3/32" x 18 x 15 T.O. TUBE 3/32" 18" 15 T.O. TUBE 25 TUBES  3/32" x 18 x 300 T.O. BOX 3/32" 18" 300 T.O. BOX 300 T.O.  3/32" DIA x 25 LB SPOOL 3/32" 25 LB (365 T.O.) SPOOL 1 SPOOL 1 SPOOL 1 SPOOL 1/8" x 18 x 15 T.O. TUBE 25 TUBES 1/8" x 18 x 4 oz (9 STICK TUBE) - FC 1/8" 18" 9 STICKS TUBE 25 TUBES 1/8" x 18 x (2) 1 LB BAG IN TUBE - FC 1/8" 18" 1 LB TUBE 2 LBS 8 LBS 1/8" x 50 T.O. COIL 1/8" 50 T.O. COIL 1 COIL 1 COIL 1 COIL 1 COIL 1/16" 1 T.O. COIL 1 T.O. COIL 1 COIL 1 COIL 1 COIL 1 T.O. COIL 1 T	3/32" x 50 T.O. COIL	3/32"		50 T.O.	COIL		1 COIL
3/32" x 18 x 15 T.O. TUBE  3/32" x 18 x 300 T.O. BOX  3/32" DIA x 25 LB SPOOL  1/8" x 18 x 15 T.O. TUBE  1/8" x 18 x 15 T.O. TUBE  25 TUBES  3/32" DIA x 25 LB SPOOL  3/32" DIA x 25 LB SPOOL  1/8" x 18 x 15 T.O. TUBE  1/8" x 18 x 4 oz (9 STICK TUBE) - FC  1/8" x 18 x 4 oz (9 STICK TUBE) - FC  1/8" x 18 x (2) 1 LB BAG IN TUBE - FC  1/8" x 18 x (2) 1 LB BAG IN TUBE - FC  1/8" x 50 T.O. COIL  3/64" x 50 T.O. COIL  3/64" x 50 T.O. COIL  1 T.O.  SILVER SOLDER KIT  1/16"  18"  15 T.O.  TUBE  25 TUBES  1 SPOOL  1 SPOOL	3/32" x 18 x 4 oz (9 STICK TUBE) - FC	3/32"	18"	9 STICKS	TUBE		25 TUBES
3/32" x 18 x 300 T.0. BOX       3/32"       18"       300 T.0.       BOX       300 T.0.         3/32" DIA x 25 LB SPOOL       3/32"       25 LB (365 T.0.)       SPOOL       1 SPOOL         1/8" x 18 x 15 T.0. TUBE       1/8"       18"       15 T.0.       TUBE       25 TUBES         1/8" x 18 x 4 oz (9 STICK TUBE) - FC       1/8"       18"       9 STICKS       TUBE       25 TUBES         1/8" x 18 x (2) 1 LB BAG IN TUBE - FC       1/8"       18"       1 LB       TUBE       2 LBS       8 LBS         1/8" x 50 T.0. COIL       1/8"       50 T.0.       COIL       1 COIL         3/64" x 50 T.0. COIL       3/64"       50 T.0.       COIL       1 COIL         SILVER SOLDER KIT       1/16"       1 T.0.       COIL       12 KITS       48 KITS	3/32" x 18 x (2) 1LB BAG IN TUBE - FC	3/32"	18"	1 LB	TUBE	2 LBS	8 LBS
3/32" DIA x 25 LB SPOOL       3/32"       25 LB (365 T.O.)       SPOOL       1 SPOOL         1/8" x 18 x 15 T.O. TUBE       1/8"       18"       15 T.O.       TUBE       25 TUBES         1/8" x 18 x 4 oz (9 STICK TUBE) - FC       1/8"       18"       9 STICKS       TUBE       25 TUBES         1/8" x 18 x (2) 1 LB BAG IN TUBE - FC       1/8"       18"       1 LB       TUBE       2 LBS       8 LBS         1/8" x 50 T.O. COIL       1/8"       50 T.O.       COIL       1 COIL         3/64" x 50 T.O. COIL       3/64"       50 T.O.       COIL       1 COIL         SILVER SOLDER KIT       1/16"       1 T.O.       COIL       12 KITS       48 KITS	3/32" x 18 x 15 T.O. TUBE	3/32"	18"	15 T.O.	TUBE		25 TUBES
1/8" x 18 x 15 T.O. TUBE       1/8"       18"       15 T.O.       TUBE       25 TUBES         1/8" x 18 x 4 oz (9 STICK TUBE) - FC       1/8"       18"       9 STICKS       TUBE       25 TUBES         1/8" x 18 x (2) 1 LB BAG IN TUBE - FC       1/8"       18"       1 LB       TUBE       2 LBS       8 LBS         1/8" x 50 T.O. COIL       1/8"       50 T.O.       COIL       1 COIL         3/64" x 50 T.O. COIL       3/64"       50 T.O.       COIL       1 COIL         SILVER SOLDER KIT       1/16"       1 T.O.       COIL       12 KITS       48 KITS	3/32" x 18 x 300 T.O. BOX	3/32"	18"	300 T.O.	вох		300 T.O.
1/8" x 18 x 4 oz (9 STICK TUBE) - FC       1/8"       18"       9 STICKS       TUBE       25 TUBES         1/8" x 18 x (2) 1 LB BAG IN TUBE - FC       1/8"       18"       1 LB       TUBE       2 LBS       8 LBS         1/8" x 50 T.0. COIL       1/8"       50 T.0.       COIL       1 COIL         3/64" x 50 T.0. COIL       3/64"       50 T.0.       COIL       1 COIL         SILVER SOLDER KIT       1/16"       1 T.0.       COIL       12 KITS       48 KITS	3/32" DIA x 25 LB SPOOL	3/32"		25 LB (365 T.O.)	SP00L		1 SP00L
1/8" x 18 x (2) 1 LB BAG IN TUBE - FC       1/8"       18"       1 LB       TUBE       2 LBS       8 LBS         1/8" x 50 T.O. COIL       1/8"       50 T.O.       COIL       1 COIL         3/64" x 50 T.O. COIL       3/64"       50 T.O.       COIL       1 COIL         SILVER SOLDER KIT       1/16"       1 T.O.       COIL       12 KITS       48 KITS	1/8" x 18 x 15 T.O. TUBE	1/8"	18"	15 T.O.	TUBE		25 TUBES
1/8" x 50 T.0. COIL       1/8"       50 T.0.       COIL       1 COIL         3/64" x 50 T.0. COIL       3/64"       50 T.0.       COIL       1 COIL         SILVER SOLDER KIT       1/16"       1 T.0.       COIL       12 KITS       48 KITS	1/8" x 18 x 4 oz (9 STICK TUBE) - FC	1/8"	18"	9 STICKS	TUBE		25 TUBES
3/64" x 50 T.O. COIL     3/64"     50 T.O.     COIL     1 COIL       SILVER SOLDER KIT     1/16"     1 T.O.     COIL     12 KITS     48 KITS	1/8" x 18 x (2) 1 LB BAG IN TUBE - FC	1/8"	18"	1 LB	TUBE	2 LBS	8 LBS
SILVER SOLDER KIT         1/16"         1 T.O.         COIL         12 KITS         48 KITS	1/8" x 50 T.O. COIL	1/8"		50 T.O.	COIL		1 COIL
	3/64" x 50 T.O. COIL	3/64"		50 T.O.	COIL		1 COIL
SILVER SOLDER KIT POP 1/16" 1 T.O. COIL 4 KITS 4 KITS	SILVER SOLDER KIT	1/16"		1 T.O.	COIL	12 KITS	48 KITS
	SILVER SOLDER KIT POP	1/16"		1 T.O.	COIL	4 KITS	4 KITS















SAFETY-SILV <sup>®</sup> 45T FLUX Cored	SAFETY-SILV <sup>®</sup> 45FC	SAFETY-SILV <sup>®</sup> 45T	SAFETY-SILV <sup>®</sup> 50	SAFETY-SILV <sup>®</sup> 50N	SAFETY-SILV <sup>®</sup> 56	SAFETY-SILV <sup>®</sup> 56FC
45TCW25004						
					5625	
					56250	
		45T225SP			56225SP	
		45T31	5031	50N31	5631	
		45T33	5035		5633	
		45T35		50N35	5635	
				50N325	56325	
		45T350	50318L	50N350	56350	
		45T318L		50N318L	56318L	
	45F3184	45TF3184				56F3184
	45F318L					56F318L
	45F318MP0P	45TF318L				56F318MP0P
					56318LMP0P	
				50N336L	56336L	
					5611	
					5615	
				50N125		
				50N150	56150	
					5653	
					5655	
			50536L	50N536L		
			50550H	50N550	56550	
	45F5184					56F5184
	45F518L					56F518L
				50N518L	56518L	
					Z56518	
					56525SP	
					56618L	
	45F6184					
	45F618L					
			50650		56650	
				50N250		
					56K	
					56KP0P	



# DESCRIPTION

A low cost, general purpose silver brazing alloy. Exhibits moderate ductility and slightly higher melting temperature than alloys containing higher percentages of silver and / or tin.

## **DETAILS:**

Solidus: 1270°F / 688°C Liquidus: 1435°F / 779°C Fluidity Rating: 5 **Classification:** AWS A5.8 BAg-37

### **Typical Applications:**

For steel and copper alloys. Moderate ductility. For dissimilar metals, joint should be in compression on cooling.



PART NO.	DESCRIPTION	DIA	LENGTH	WEIGHT	UNITS	PER PACKAGE	MASTER	CHEMICAL COMPOSITION
25350	1/16" x 50 T.O. COIL	1/16"	-	50 T.O.	COIL	-	1 COIL	25% SILVER
25318L	1/16" x 18 x 15 T.O. TUBE	1/16"	18"	15 T.O.	TUBE	-	25 TUBES	43% COPPER 30% ZINC
25550	3/32" x 50 T.O. COIL	3/32"	-	50 T.0	COIL	-	1 COIL	2% TIN

# HIGH SILVER ALLOYS

MODEL SHOWN: 30318L

# DESCRIPTION

A moderate temperature filler metal with flow characteristics useful for wider gaps.

### **DETAILS:**

Solidus: 1250°F / 677°C Liquidus: 1410°F/ 766°C Fluidity Rating: 6 **Classification:** 

AWS A5.8 BAg-20 QQ-B-654A

BAg-20

DESCRIPTION

3/64" x 50 T.O. COIL

1/16" x 50 T.O. COIL

1/16" x 1 T.O. PACKAGE

1/16" x 18 x 15 T.O. TUBE

3/32" x 18 x 15 T.O. TUBE

1/8" x 18 x 15 T.O. TUBE

1/16" x 18 x 4 T.O. TUBE - FC

1/8" x 50 T.O. COIL

### **Typical Applications:**

Use with ferrous and nonferrous based metals. Flow suitable for

50 T.O.

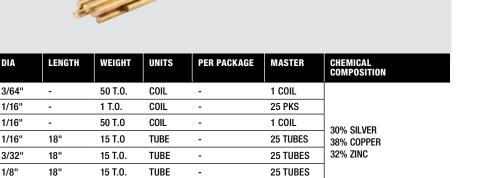
4 T.O.


COIL

TUBE

Orders: 1.800.733.4533

bridging gaps.





PART NO.

30250

3031

30350

30318L

30518L

# WHAT IS A FLUIDITY RATING?

DIA

1/8"

1/8"

1/16"

18"

THE HIGHER THE FLUIDITY RATING, THE FASTER THE ALLOY FLOWS WITHIN THE MELTING RANGE.

1 COIL

25 TUBES



# HIGH SILVER ALLOYS

# **DESCRIPTION**

A good selection for replacing the cadmium alloys. Safety-Silv® 35 joints are strong, ductile with brazing temperatures only slightly higher than cadmium-bearing 30 and 35 silver alloys.

## **DETAILS:**

Solidus: 1250°F / 677°C Liquidus: 1350°F/ 732°C Fluidity Rating: 5 Classification: AWS A5.8 BAg-35

### **Typical Applications:**

Use with ferrous and nonferrous based metals. Moderate temperature and good ductility.



PART NO.	DESCRIPTION	DIA	LENGTH	WEIGHT	UNITS	PER PACKAGE	MASTER	CHEMICAL COMPOSITION
3531	1/16" x 1 T.O. PACKAGE	1/16"	-	1 T.O.	COIL	-	25 PKS	
3533	1/16" x 3 T.O. PACKAGE	1/16"	-	3 T.O.	COIL	-	24 PKS	
3535	1/16" x 5 T.O. PACKAGE	1/16"	-	5 T.O.	COIL	-	24 PKS	
35325	1/16" x 25 T.O. COIL	1/16"	-	25 T.O.	COIL	-	COIL	
35350	1/16" x 50 T.O. COIL	1/16"	-	25 T.O.	COIL	-	COIL	OFN, CHAPP
35318L	1/16" x 18 x 15 T.O. TUBE	1/16"	18"	15 T.O.	TUBE	-	25 TUBES	35% SILVER 32% COPPER
35550	3/32" x 50 T.O. COIL	3/32	50"	50 T.0	COIL	-	COIL	33% ZINC
Z35536	3/32"DIA x 36 x 365 T.O.	3/32	36"	365 T.0	вох	-	365 T.0	
35518L	3/32" x 18 x 15 T.O. TUBE	3/32"	18"	15 T.O.	TUBE	-	25 TUBES	1
35618L	1/8" x 18 x 15 T.O. TUBE	1/8"	18"	15 T.O.	TUBE	-	25 TUBES	1
35650	1/8" x 50 T.O. COIL	1/8"	-	50 T.O.	COIL	-	1 COIL	1
35F3184	1/16" x 18 x 4 T.O. TUBE - FC	1/16"	18"	4 T.O.	TUBE	-	25 TUBES	1

# VILLE INVESTIGATION OF THE PROPERTY OF THE PRO

# **HIGH SILVER ALLOYS**

MODEL SHOWN: 38T550

# DESCRIPTION

This tin-bearing alloy combines excellent fillet-forming characteristics with good flow properties. The addition of a small amount of tin provides qualities normally associated with alloys containing greater quantities of silver.

## **DETAILS:**

Solidus: 1220°F\660°C Liquidus: 1325°F\718°C Fluidity Rating: 7 Classification:

AWS A5.8 BAg-34 AMS 4761

# **Typical Applications:**

Low-temperature, free-flowing alloy with exceptional fillet-forming quality. Use with ferrous and nonferrous based metals.



PART NO.	DESCRIPTION	DIA	LENGTH	WEIGHT	UNITS	PER PACKAGE	MASTER	CHEMICAL COMPOSITION
38T350	1/16" X 50 T.O. COIL	1/16"	-	50 T.O.	COIL	-	1 COIL	38% SILVER
Z38T336	1/16" X 36 X 365 T.O.	1/16"	36"	365 T.O.	BOX	-	365 T.O.	32% COPPER
38T336L	1/16" X 36 X 50 T.O. TUBE	1/16"	36"	50 T.O.	TUBE	-	600 T.O.	28% ZINC
38T550	3/32" X 50 T.O. COIL	3/32"	-	50 T.O.	COIL	-	1 COIL	2% TIN

# **HIGH SILVER ALLOYS**

# DESCRIPTION

Ductile, free-flowing alloy that offers economy, good penetration into tight connections and medium temperature. Silver to light yellow color like polished brass.

# **DETAILS:**

**Classification:** 

Solidus: 1250°F / 677°C Liquidus: 1350°F/732°C Fluidity Rating: 5

N/A

## **Typical Applications:**

For steel, nickel, and copper alloys. Suitable for wider clearance, yet provides good ductility.



PART NO.	DESCRIPTION	DIA	LENGTH	WEIGHT	UNITS	PER PACKAGE	MASTER	CHEMICAL COMPOSITION
4031	1/16" X 1 T.O. PACKAGE	1/16"	-	1 T.O.	COIL	-	25 PKS	
4033	1/16" X 3 T.O. PACKAGE	1/16"	-	3 T.O.	COIL	-	24 PKS	
4035	1/16" X 5 T.O. PACKAGE	1/16"	-	5 T.O.	COIL	-	24 PKS	AOO/ CH VED
40350H	1/16" X 50 T.O. COIL	1/16"	-	50 T.O.	COIL	-	1 COIL	40% SILVER 30.5% COPPER
40318L	1/16" X 18 X 15 T.O. TUBE	1/16"	18"	15 T.O.	TUBE	-	25 TUBES	29.5% ZINC
40536L	3/32" X 36 X 50 T.O. TUBE	3/32"	36"	50 T.O.	TUBE	-	300 T.O.	
40550H	3/32" X 50 T.O. COIL	3/32"	-	50 T.O.	COIL	-	1 COIL	
40F3184	1/16" X 18 X 4 T.O. TUBE - FC	1/16"	18"	4 T.O.	TUBE	-	25 TUBES	

# RoHS USA

# HIGH SILVER ALLOYS

MODEL SHOWN: 40T318L

# **DESCRIPTION**

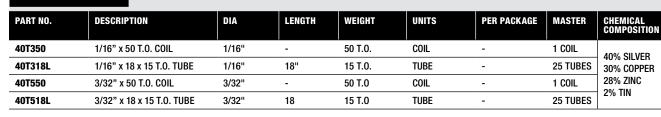
Similar to 38T in its ability to form excellent fillets and maintain good mechanical properties.

# **DETAILS:**

**Solidus:** 1220°F / 660°C Liquidus: 1310°F / 710°C Fluidity Rating: 6.5 **Classification:** AWS A5.8 BAg-28

# **Typical Applications:**

Good flow properties with lower brazing temperature. Designed for use on copper, brass, and steel.





# SAFETY-SILV

ŸŠÄ \*\*\*

# **HIGH SILVER ALLOYS**

# **DESCRIPTION**

Excellent general-purpose brazing alloy. Good ductility and capillary flow. Color is silver to light yellow. Available in flux coated (the flux is on the wire) which eliminates manual flux application.

# **DETAILS:**

AWS A5.8 BAg-5

Solidus: 1225°F / 663°C Liquidus: 1370°F / 743°C Fluidity Rating: 6.5 Classification:

# **Typical Applications:**

General purpose filler for steel and copper alloys. Melting range useful

for wide clearances.



PART NO.	DESCRIPTION	DIA	LENGTH	WEIGHT	UNITS	PER PACKAGE	MASTER	CHEMICAL COMPOSITION
4521	3/64" X 1 T.O. PACKAGE	3/64"	-	1 T.O.	COIL	-	25 PKS	
4525	3/64" X 5 T.O. PACKAGE	3/64"	-	5 T.O.	COIL	-	24 PKS	
45250H	3/64" X 50 T.O. COIL	3/64"	-	50 T.O.	COIL	-	1 COIL	
4531	1/16" X 1 T.O. PACKAGE	1/16"	-	1 T.O.	COIL	-	25 PKS	
4533	1/16" X 3 T.O. PACKAGE	1/16"	-	3 T.O.	COIL	-	24 PKS	
4535	1/16" X 5 T.O. PACKAGE	1/16"	-	5 T.O.	COIL	-	24 PKS	
45325H	1/16" X 25 T.O. COIL	1/16"	-	25 T.O.	COIL	-	1 COIL	
45350H	1/16" X 50 T.O. COIL	1/16"	-	50 T.O.	COIL	-	1 COIL	
45318L	1/16" X 18 X 15 T.O. TUBE	1/16"	18"	15 T.O.	COIL	-	1 COIL	]
45336L	1/16" X 36 X 50 T.O. TUBE	1/16"	36"	50 T.O.	TUBE	-	600 T.O.	]
4511	1/32" X 1 T.O. PACKAGE	1/32"	-	1 T.O.	COIL	-	25 PKS	]
4513	1/32" X 3 T.O. PACKAGE	1/32"	-	3 T.O.	COIL	-	24 PKS	45% SILVER
4515	1/32" X 5 T.O. PACKAGE	1/32"	-	5 T.O.	COIL	-	24 PKS	30% COPPER
45150H	1/32" X 50 T.O. COIL	1/32"	-	50 T.O.	COIL	-	1 COIL	25% ZINC
4551	3/32" X 1 T.O. PACKAGE	3/32"	-	1 T.O.	COIL	-	25 PKS	
4553	3/32" X 3 T.O. PACKAGE	3/32"	-	3 T.O.	COIL	-	24 PKS	
4555	3/32" X 5 T.O. PACKAGE	3/32"	-	5 T.O.	COIL	-	24 PKS	
45536L	3/32" X 36 X 50 T.O. TUBE	3/32"	36"	50 T.O.	TUBE	-	300 T.O.	
45550H	3/32" X 50 T.O. COIL	3/32"	-	50 T.O.	COIL	-	1 COIL	]
45518L	3/32" X 18 X 15 T.O. TUBE	3/32"	18"	15 T.O.	TUBE	-	25 TUBES	]
45618L	1/8" X 18 X 15 T.O. TUBE	1/8"	18"	15 T.O.	TUBE	-	25 TUBES	1
45650H	1/8" X 50 T.O. COIL	1/8"	-	50 T.O.	COIL	-	1 COIL	]
45K	SILVER SOLDER KIT	1/16"	-	1 T.O.	COIL	12 KITS	48 KITS	1
45KPOP	SILVER SOLDER KIT POP	1/16"	-	1 T.O.	COIL	4 KITS	4 KITS	]
45318LMP0P	1/16" X 18 MINI-PACK 5 STICK POP	1/16"	18"	5 STICKS	-	4 PKS	4 PKS	1
45518LMP0P	3/32" X 18 MINI-PACK 3 STICK POP	3/32"	18"	3 STICKS	-	4 PKS	4 PKS	1

# WHAT IS CAPILLARY ACTION?

Capillary action is a combination of surface tension and adhesion. It pulls the molten alloy through the joint, and allows you to braze in all positions.



# **HIGH SILVER ALLOYS**

MODEL SHOWN: 45TCW25004

# **DESCRIPTION**

Similar to 38T in its ability to form excellent fillets and maintain good mechanical properties.

## **DETAILS:**

Solidus: 1195°F / 646°C Liquidus: 1265°F / 685°C Fluidity Rating: 7 Classification: BAg-36

# **Typical Applications:**

Good flow properties. Suitable for ferrous and non-ferrous base metals.



PART NO.	DESCRIPTION	DIA	LENGTH	WEIGHT	UNITS	PER PACKAGE	MASTER	CHEMICAL COMPOSITION
45TCW25004	2MM X 500 MM 4 STICK TUBE	2MM	500MM	4 STICKS	TUBE	-	50 TUBES	45% SILVER 27% COPPER 25% ZINC 3% TIN

# SAFETY-SILV SHEETS SHEE

# **HIGH SILVER ALLOYS**

MODEL SHOWN: 45F3184

# **DESCRIPTION**

Performs like a 45% silver cadmium-bearing alloy but is cadmium-free. Lower melting temperature than Safety-Silv 45. Excellent fillet-forming qualities produces high-strength, ductile joints. NSF Certified to NSF 51.

# **DETAILS:**

BAg-36

Solidus: 1195°F / 646°C Liquidus: 1265°F / 685°C Fluidity Rating: 7 Classification:

# **Typical Applications:**

Good flow properties. Suitable for ferrous and non-ferrous base metals.



PART NO.	DESCRIPTION	DIA	LENGTH	WEIGHT	UNITS	PER PACKAGE	MASTER	CHEMICAL COMPOSITION
45F3184	1/16" x 18 4oz (9 STICK TUBE) - FC	1/16"	18"	9 STICKS	TUBE	-	25 TUBES	
45F318L	1/16" x 18 x (2) 1LB BAGS IN TUBE - FC	1/16"	18"	1 LB	TUBE	2 LBS	8 LBS	
45F318MP0P	1/16" x 18 MINI - PACK 3 STICK TUBE - FC	1/16"	18"	3 STICKS	PACK	4 PACKS	4 PACKS	45% SILVER 27% COPPER
45F5184	3/32" x 18 x 4 oz (9 STICK TUBE) - FC	3/32"	18"	9 STICKS	TUBE	-	25 TUBES	25% ZINC
45F518L	3/32" x 18 x (2) 1LB BAG IN TUBE - FC	3/32"	18"	1 LB	TUBE	2 LBS	8 LBS	3% TIN
45F6184	1/8" x 18 x 4 oz (9 STICK TUBE) - FC	1/8"	18"	9 STICKS	TUBE	-	25 TUBES	
45F618L	1/8" x 18 x (2) 1 LB BAG IN TUBE - FC	1/8"	18"	1 LB	TUBE	2 LBS	8 LBS	

# SAFETIVESILIV SILIV SILI

# **DESCRIPTION**

**HIGH SILVER ALLOYS** 

Performs like a 45% silver cadmium-bearing alloy but is cadmium-free. Lower melting temperature than Safety-Silv 45. Excellent fillet-forming qualities produces high-strength, ductile joints. NSF Certified to NSF 51.

### **DETAILS:**

Solidus: 1195°F / 646°C Liquidus: 1265°F / 685°C Fluidity Rating: 7

Classification: BAg-36

**Typical Applications:** 

Good flow properties. Suitable for ferrous and non-ferrous base

metals





PART NO.	DESCRIPTION	DIA	LENGTH	WEIGHT	UNITS	PER PACKAGE	MASTER	CHEMICAL COMPOSITION
45T225SP	3/64" X 25 LB SP00L	3/64"	-	25 LB (365 T.O.)	SP00L	365 T.O.	1 SPOOL	
45T31	1/16" X 1 T.O. PACKAGE	1/16"	-	1 T.O.	COIL	-	25 PKS	
45T33	1/16" X 3 T.O. PACKAGE	1/16"	-	3 T.O.	COIL	-	24 PKS	45% SILVER
45T35	1/16" X 5 T.O. PACKAGE	1/16"	-	5 T.O.	COIL	-	24 PKS	27% COPPER 25% ZINC
45T350	1/16" X 50 T.O. COIL	1/16"	-	50 T.O.	COIL	-	1 COIL	3% TIN
45T318L	1/16" X 18 X 15 T.O. TUBE	1/16"	18"	15 T.O.	TUBE	-	25 TUBES	
45TF3184	1/16" X 18 40Z (9 STICK TUBE) - FC	1/16"	18"	9 STICKS	TUBE	-	25 TUBES	
45TF318L	1/16" X 18 MINI - PACK 3 STICK TUBE - FC	1/16"	18"	3 STICKS	PACK	4 PACKS	4 PACKS	]

# SAFETY-SILV SILV SILV SILV

# **HIGH SILVER ALLOYS**

# DESCRIPTION

Useful in brazing electrical connections and is a cadmium-free replacement for 50% silver alloys. It has a wide melting range suitable for bridging gaps where poor fit-ups are encountered.

# **DETAILS:**

Solidus: 1270°F / 688°C Liquidus: 1425°F / 774°C Fluidity Rating: 5.5 Classification: BAg-6

# **Typical Applications:**

Often used to braze galvanized steel, but suitable for bridging gaps in other ferrous and non-ferrous base metals.



MODEL SHOWN:

5031

PART NO.	DESCRIPTION	DIA	LENGTH	WEIGHT	UNITS	PER PACKAGE	MASTER	CHEMICAL COMPOSITION
5031	1/16" X 1 T.O. PACKAGE	1/16"	-	1 T.O.	COIL	-	25 PKS	
5035	1/16" X 3 T.O. PACKAGE	1/16"	-	3 T.O.	COIL	-	24 PKS	50% SILVER
50318L	1/16" X 50 T.O. COIL	1/16"	-	50 T.O.	COIL	-	1 COIL	34% COPPER 16% ZINC
50536L	3/32" X 36 X 50 T.O. TUBE	3/32"	36"	50 T.O.	TUBE	-	25 TUBE	2% NICKEL
50550H	3/32" X 50 T.O. COIL	3/32"	-	50 T.O.	COIL	-	1 COIL	
50650	1/8" X 50 T.O. COIL	1/8"	-	50 T.O.	COIL	-	1 COIL	



# **DESCRIPTION**

This 50% silver alloy is a good replacement for the 3% nickel, cadmium alloy (AWS BAg-3). It is especially helpful where low brazing temperature must be maintained. It can be used to braze tungsten carbide, stainless steel, as well as other steel, copper, and nickel alloys.

# **DETAILS:**

**Solidus:** 11220°F / 660°C Liquidus: 1305°F/ 707°C Fluidity Rating: 7 Classification: BAg-24

# **Typical Applications:**

Low melting braze alloy with good flow. Primarily, used for brazing stainless steel, nickel based alloys, and tungsten carbide inserts.



PART NO.	DESCRIPTION	DIA	LENGTH	WEIGHT	UNITS	PER PACKAGE	MASTER	CHEMICAL COMPOSITION
50N31	1/16" X 1 T.O. PACKAGE	1/16"	-	1 T.O.	COIL	-	25 PKS	Ì
50N35	1/16" X 5 T.O. PACKAGE	1/16"	-	5 T.O.	COIL	-	24 PKS	
50N325	1/16" X 25 T.O. COIL	1/16"	-	25 T.O.	COIL	-	1 COIL	
50N350	1/16" X 50 T.O. COIL	1/16"	-	50 T.O.	COIL	-	1 COIL	
50N318L	1/16" X 18 X 15 T.O. TUBE	1/16"	18"	15 T.O.	TUBE	-	25 TUBES	50% SILVER
50N336L	1/16" X 36 X 50 T.O. TUBE	1/16"	36"	50 T.O.	TUBE	-	600 T.0	20% COPPER 28% ZINC
50N125	1/32" X 25 T.O. COIL	1/32"	-	25 T.O.	COIL	-	1 COIL	2% NICKEL
50N150	1/32" X 50 T.O. COIL	1/32"	-	50 T.O.	COIL	-	1 COIL	
50N536L	3/32" X 36 X 50 T.O. TUBE	3/32"	36"	50 T.O.	TUBE	-	25 TUBE	
50N550	3/32" X 50 T.O. COIL	3/32"	-	50 T.O.	COIL	-	1 COIL	
50N518L	3/32" X 18 X 15 T.O. TUBE	3/32"	18"	15 T.O.	TUBE	-	25 TUBES	
50N250	3/64" X 50 T.O. COIL	3/64"	-	50 T.O.	COIL	-	1 COIL	



# HIGH SILVER ALLOYS

# **DESCRIPTION**

High silver content alloy; makes premium-quality brazes. Free-flowing with unsurpassed capillary attraction and deep penetration with high ductility. Suitable for use in the food processing industry. Silver color is excellent match for stainless steel and silverware applications. NSF Listed

# **DETAILS:**

Solidus: 1145°F / 618°C Liquidus: 1205°F / 652°C Fluidity Rating: 8 Classification: BAg-7

# **Typical Applications:**

For ferrous and non-ferrous alloys. Often used to braze stainless steel for food service. NSF 51.



PART NO.	DESCRIPTION	DIA	LENGTH	WEIGHT	UNITS	PER PACKAGE	MASTER	CHEMICAL COMPOSITION
5625	3/64" X 5 T.O. PACKAGE	3/64"	<u></u>	5 T.O.	COIL	-	24 PKS	
56250	3/64" X 50 T.O. COIL	3/64"	-	5 T.O.	COIL	-	24 PKS	
56225SP	3/64" X 25 LB SP00L	3/64"	-	25 LB (365 T.O.)	SP00L	365 T.O.	1 SP00L	
5631	1/16" X 1 T.O. PACKAGE	1/16"	-	1 T.O.	COIL	-	25 PKS	
5633	1/16" X 3 T.O. PACKAGE	1/16"	-	3 T.O.	COIL	-	24 PKS	
5635	1/16" X 5 T.O. PACKAGE	1/16"	-	5 T.O.	COIL	-	24 PKS	
56325	1/16" X 25 T.O. COIL	1/16"	-	25 T.O.	COIL	-	1 COIL	
56350	1/16" X 50 T.O. COIL	1/16"	-	50 T.O.	COIL	-	1 COIL	
56318L	1/16" X 18 X 15 T.O. TUBE	1/16"	18"	15 T.O.	TUBE	-	25 TUBES	
56318LMP0P	1/16" X 18 - MINI 5 STICK POP	1/16"	18"	5 STICKS	PACK	4 PACKS	4 PACKS	
56336L	1/16" X 36 X 50 T.O. TUBE	1/16"	36"	50 T.O.	TUBE	-	-	56% SILVER
5611	1/32" X 1 T.O. PACKAGE	1/32"		1 T.O.	COIL		25 PKS	22% COPPER 17% ZINC
5615	1/32" X 5 T.O. PACKAGE	1/32"	-	5 T.O.	COIL	-	24 PKS	5% TIN
56150	1/32" X 50 T.O. COIL	1/32"	-	25 T.O.	COIL	-	1 COIL	
5653	3/32" X 3 T.O. PACKAGE	3/32"	-	3 T.O.	COIL	-	24 PKS	
5655	3/32" X 5 T.O. PACKAGE	3/32"	-	5 T.O.	COIL	-	24 PKS	
56550	3/32" X 50 T.O. PACKAGE	3/32"	-	50 T.O.	COIL	-	1 COIL	
56518L	3/32" X 18 X 15 T.O. TUBE	3/32"	18"	15 T.O.	TUBE	-	25 TUBES	
Z56518	3/32" X 18 X 300 T.O. BOX	3/32"	18"	300 T.O.	вох	-	300 T.O.	
56525SP	3/32" X 25 LB SP00L	3/32"	-	25 LB (365 T.O.)	SP00L	-	1 SP00L	
56618L	1/8" X 18 X 15 T.O. TUBE	1/8"	18"	15 T.O.	TUBE	-	25 TUBES	
56650	1/8" X 50 T.O. COIL	1/8"	=	50 T.O.	COIL	-	1 COIL	
56K	SILVER SOLDER KIT	1/16"	-	1 T.O.	COIL	12 KITS	48 KITS	
56KPOP	SILVER SOLDER KIT POP	1/16"	-	1 T.O.	COIL	4 KITS	4 KITS	



PART NO.	DESCRIPTION	DIA	LENGTH	WEIGHT	UNITS	PER PACKAGE	MASTER	CHEMICAL COMPOSITION
56F3184	1/16" X 18 40Z (9 STICK TUBE) - FC	1/16"	18"	9 STICKS	TUBE		25 TUBES	
56F318L	1/16" X 18 X (2) 1LB BAGS IN TUBE - FC	1/16"	18"	1 LB	TUBE	2 LBS	8 LBS	56% SILVER 22% COPPER
56F318MP0P	1/16" X 18 MINI - PACK 3 STICK TUBE - FC	1/16"	18"	3 STICKS	PACK	4 PACKS	4 PACKS	17% ZINC
56F5184	3/32" X 18 X 4 0Z (9 STICK TUBE) - FC	3/32"	18"	9 STICKS	TUBE		25 TUBES	5% TIN
56F518L	3/32" X 18 X (2) 1LB BAG IN TUBE - FC	3/32"	18"	1 LB	TUBE	2 LBS	8 LBS	



# ALUMINUM ALLOYS CADMIUM-FREE

ALUMINUM COMPONENTS ARE BECOMING MORE PREVALENT IN THE HVAC/R INDUSTRY TO HELP MEET CUSTOMER REQUIREMENTS, HARRIS PRODUCES A VARIETY OF BRAZING AND SOLDERING PRODUCTS.



**GET CONNECTED** 

Go to www.twitter.com/HarrisProducts

# **QUICK SELECTION GUIDE**

# **ALUMINUM ALLOYS**











DESCRIPTION	AL-BRAZE® 1070	AL-BRAZE® 4043	ALCOR®	AL-SOLDER® 500	ALUXCOR®
AL-BRAZE® 1070 KIT	1070K	-	-	-	
AL-BRAZE® 1070 POWDER FLUX - 1/2 LB		-	-	-	
AL-BRAZE® 1070 POWDER FLUX 2 - 1/2 LB		-	-	-	
AL-BRAZE® EC POWDER FLUX - 1/2 LB JAR	ECDF1/2	-	-	-	
AL-BRAZE® EC POWDER FLUX - 40 LB PAIL	ECDF40	-	-	-	
AL-BRAZE® 4043 KIT	-	4043K	-	-	
ALCOR® - 2MM DIA x 10" x 25 LB PACKAGE	-	-	AL20010R	-	
ALCOR® - 2MM DIA x COIL	-	-	AL200RC	-	
AL-SOLDER® 500 - 1/16" DIA x 20 LB SPOOL	-	-	-	500320	
AL-SOLDER® 500 - 1/8" DIA x 1 LB SPOOL	-	-	-	50061H	
AL-SOLDER® 500 - 1/8" DIA x 20 LB SPOOL	-	-	-	500620	
AL-SOLDER® 500 - ALUM. KT. (ORM-D) NO AIR	-	-	-	500K	
ALUXCOR™ - 98/2	-	-	-	-	AL200RC
ALUXCOR <sup>TM</sup> - 78/22	-	-	-	-	ZN78CW09020P0P

	ALUMINUM % SILICON %			SOLIDUS		LIQUIDUS		
ALLOY		SILICON %	ZINC %	TIN %	°F	°C	°F	°C
AL-BRAZE® 1070	88	12	-	-	1070	577	1080	582
AL-BRAZE® 4043	95	5	-	-	1065	574	1170	632
ALCOR®	*	-	-	-	824	440	824	440
AL-SOLDER 500®	15	-	98	85	391	199	482	250
ALUXCOR™ - 98/2	2	-	98	-	-	-	-	-
ALUXCOR™ - 78/22	22	-	78	-	-	-	-	-



# **FOR BRAZING**

Our fast-flow Al-Braze® 1070 has become an industry standard. Our new Al-Braze® 4043 provides a wider melting range to help fill splits or gaps. Alcor® is a lower temperature flux cored solder that makes it easier to join low-melting aluminum base metals. An added benefit - the flux residue is non-corrosive. Al-Solder® 500 is the industry's most widely used product to join aluminum to aluminum and aluminum to copper.



# WHAT'S YOUR ALLOY

# AL-BRAZE® 1070, 4043

Superior brazing filler metals for joining aluminum. Al-Braze<sup>®</sup> 1070 is free-flowing with equaled capillary attraction. Al-Braze<sup>®</sup> 4043 provides a wider melting range. These alloys are not recommended for brazing aluminum directly to non-aluminum alloys as the joint may be brittle.

# **ALCOR**®

A very easy to use aluminum alloy with non-corrosive flux inside the wire; no external flux is required with this product. Designed for the repair of heat exchangers, air conditioners, aluminum alloy condensers and other applications. Very good fluidity with good capillary attraction. Post-braze cleaning unnecessary. Better than tin-zinc and aluminum silicon alloys for aluminum coil repair.

# **AL-SOLDER® 500**

Solder alloy for torch or iron. Used to join all solderable aluminum alloys to each other and to dissimilar metals. Also can be used for zinc die-cast. Forms excellent, corrosion resistant joints on the tough-to-solder aluminum alloys. Also beneficial as a high temperature solder on most other metals. Not recommended for magnesium.

# ${f ALUXCOR}_{^{f m}}$

Our ALUXCOR™ zinc aluminum alloys have non-corrosive and non-hygroscopic cesium flux with a lower melting temperature and wider melting range than aluminum silicon alloys. ALUXCOR 4047 has four different non-corrosive and non-hygroscopic flux combinations with no binder to fit your customer specific heating applications. The different formulas flux's release at increasing speeds in order from 15.1 being the slowest, to 15.4 being the fastest. The 15.3 formula is our most common for hand brazing applications but Harris now offers different formulas to best optimize flux release in controlled auto brazing heat applications.





# **DESCRIPTION**

Al-braze 1070 is free-flowing with unequaled capillary attraction, ductility and penetration. Excellent corrosion resistance.

# TYPICAL APPLICATIONS:

Superior brazing alloy for joining aluminum to aluminum. Excellent capillary attraction. Not recommended for brazing aluminum directly to non-alumnium alloys as the joint may be bitter.



PART NO.	DESCRIPTION	CHEMICAL COMPOSITION	SOLIDUS	LIQUIDUS
1070K	AL-BRAZE® 1070 KIT	88% ALUMINUM 12% SILICON	1070 °F 5777 °C	1080 °F 582 °C

# **ALUMINUM ALLOYS**

MODEL SHOWN:

4043K

# **DESCRIPTION**

Al-braze 4043 provides a wider melting range to help fill splits or gaps.

# TYPICAL APPLICATIONS:

Superior brazing alloy for joining aluminum to aluminum. Excellent capillary attraction.



PART NO.	DESCRIPTION	CHEMICAL COMPOSITION	SOLIDUS	LIQUIDUS
4043K	AL-BRAZE® 4043 KIT	95% ALUMINUM 5% SILICON	1065 °F 574 °C	1170 °F 632 °C

AL-BRAZE FLUX				
PART NO.	DESCRIPTION			
ECDF1/2	AL-BRAZE® 1070 POWDER FLUX			
ECDF40	AL-BRAZE® 1070 POWDER FLUX 2			





## ROHS COMPLIANT TO THE C

### **DESCRIPTION**

A very easy to use aluminum alloy with non-corrosive flux inside the wire; no external flux is required with this product. Designed for the repair of heat exchangers, air conditioners, aluminum alloy condensers and other applications.

### TYPICAL APPLICATIONS:

ALCoR is a good choice for joining aluminum alloys of the 1000, 3000, and 6000 series. It can also be used to join aluminum to copper. Can be used on heat exchangers, air conditioners, aluminum alloy condensers and other cooling applications.



PART NO.	DESCRIPTION	CHEMICAL COMPOSITION	MELTING RANGE °F	MELTING RANGE °C
AL20010R	ALCOR® - 2MM DIA x 10" x 25 LB PACKAGE	200/ 71110		
AL200RC	ALCOR® - 2MM DIA x COIL	98% ZINC 2% Aluminum	710 °F 725 °F	377 °C 385 °C

## AL-SOLDER

### **ALUMINUM ALLOYS**

MODEL SHOWN: 500K

### **DESCRIPTION**

Solder alloy for torch or iron. Used to join all solderable aluminum alloys to each other and to copper to aluminum and other dissimilar metals. Also can be used for zinc die-cast.

### TYPICAL APPLICATIONS:

Forms excellent, corrosion resistant joints on the tough-to-solder aluminum alloys. Provides tensile strength of up to 20,000 PSI.



PART NO.	DESCRIPTION	CHEMICAL COMPOSITION	SOLIDUS	LIQUIDUS
500320	AL-SOLDER® 500 - 1/16" DIA x 20 LB SP00L			
50061H	AL-SOLDER® 500 - 1/8" DIA x 1 LB SPOOL	15% ZINC	391 °F 199 °C	482 °F 250 °C
500620	AL-SOLDER® 500 - 1/8" DIA x 20 LB SPOOL	85% SN		
500K	AL-SOLDER® 500 - ALUM. KT. (ORM-D) NO AIR			






### SUPERIOR BRAZING ALLOYS

### BETTER PERFORMANCE

- Core design releases the flux only after sufficient preheating so both the flux and alloy flows at the right time into the capillary
- Proprietary custom flux blends available for customer specific applications
- Strict flux percentage tolerance ensures that the flux is consistent throughout the wire for repeatable high performance flow of the alloy
- We only use non-corrosive and nonhygroscopic flux with no flux binder



## ALUXCOR

### **ALUMINUM ALLOYS**

MODEL SHOWN:
ZN78CW09020POP

### DESCRIPTION

With excellent strength and corrosion resistance for joining aluminum-to-aluminum or aluminum-to-copper or brass. Free flowing with unequaled capillary attraction, ductility, and penetration. Our ALUXCOR<sup>TM</sup> zinc aluminum alloys also have non-corrosive and non-hygroscopic cesium flux with a lower melting temperature and wider melting range than aluminum silicon alloys.

Orders: 1.800.733.4533



Residential HVAC , Automotive Appliance





	FLUX CORED ALUMINUM AND ZINC/ALUMINUM ALLOYS						
PART NO.	DESCRIPTION	CHEMICAL COMPOSITION	MELTING RANGE °F	MELTING RANGE °C	FLUX CORE		
AL200RC	Aluxcor™ 98/2	2% ALUMINUM 98% ZINC	710 °F 725 °F	377 °C 385 °C	Cesium Flux Formula - Non-corrosive and non-hygroscopic		
ZN78CW09020P0P	Aluxcor™ 78/22	22% ALUMINUM 78% ZINC	800 °F 900 °F	426 °C 492 °C	Cesium Flux Formula - Non-corrosive and non-hygroscopic		

### LEAD-FREE SOLDERS HVAC/R PLUMBING

THE HARRIS PRODUCTS GROUP OFFERS A WIDE RANGE OF SOLDERING ALLOYS FOR BOTH HVAC/R AND PLUMBING APPLICATIONS. EACH SOLDER PRODUCT MEETS THE HIGHEST STANDARD FOR CONSISTENCY AND PERFORMANCE.



### NICK®

Nick<sup>®</sup> is a lead-free plumbing solder specifically formulated as a replacement for the tin/lead solders. It has a wide melting range (438 °F - 729°C) that allows operators to fill tight fitting pipe connections and also to bridge gaps in large, loose fitting or non-concentric pipe. Its ease of application in all types of copper joints, makes it the preferred solder of experienced operators and is the most forgiving in the hands of the less experienced. Nick<sup>®</sup> is a patented alloy which meets all Federal requirements for lead-free solders mandated by the Federal Safe Drinking Water Act Amendments of 1986. (Public Law 99-339)

### **SPEEDY**®

Speedy<sup>®</sup> has a faster melting range, which allows operators to fill small, tight-fitting pipe connections quickly. Speedy<sup>®</sup> low temperature, free flowing nature decreases cycle time while reducing setup time. Speedy<sup>®</sup> can be used with Stay-Clean<sup>®</sup> paste or liquid flux, as well as Bridgit<sup>®</sup> paste flux. Speedy<sup>®</sup> is a lead-free, low temperature alloy formulated for joining copper pipe in potable water systems. This tin-based alloy conforms to the 1986 Federal Safe Drinking Water Act Amendment.

### STAYBRITE® / STAYBRITE® 8

Silver-bearing solders are often used throughout the air conditioning industry as an alternative to brazing alloys. Both Stay-Brite® and Stay-Brite® 8 produce an overall component with greater strength than a brazed component whose base metals are weakened by annealment from high brazing heat. Stay-Brite® solders bond with all of the ferrous and nonferrous alloys. Joints soldered with Stay-Brite® solders exhibit considerably higher than necessary elongation for sound, dissimilar metal joints and vibration applications. Stay-Brite® 8 is especially effective in filling loosely fitted couplings. Use for all metals with the exception of aluminum. This is a low temperature solder excellent for many HVAC connections.





### **BRIDGIT**®

Lead-free solder widely used in plumbing applications where lead-bearing solders are prohibited. Contains nickel to increase joint strength. A wide melting range makes Bridgit® an excellent alloy for large diameter fittings and ill-fitted or non-concentric pipes. Fills gaps and caps off easily and effectively. Meets or exceeds NSF/ANSI 61, Annex G/California AB 1953.

### 95/5®

Tin-antimony solder well suited for applications where moderately elevated temperature is a factor. With higher electrical conductivity and high fluidity, 95/5 is recommended for lead-free installation of small diameter, tight fitting connections. Not recommended for use on brass or HVAC connections.

ALLOY	CHEMICAL COMPOSITION	SOLID	SOLIDUS		DUS	SPECIFICATIONS
ALLUT	GREWICAL COMPOSITION	°F	°C	°F	°C	SPECIFICATIONS
Nick®	NICKEL BEARING	438	225	729	387	ASTM B32 GRADE HN, CERTIFIED TO NSF 61
Speedy®	97% TIN, 3% COPPER	450	232	555	290	-
Stay-Brite®	96% TIN, 4% SILVER	430	221	430	221	ASTM B32 GRADE SN96, CERTIFIED TO NSF 51; J-STD-006,
Stay-Brite® 8	94% TIN , 6% SILVER	430	221	535	279	CERTIFIED TO NSF 51
Bridgit®	NICKEL BEARING	460	238	630	332	ASTM B32 GRADE HB, CERTIFIED TO NSF 61
95/5	95% TIN, 5% ANTIMONY	452	233	464	240	ASTM B32 CLASS SB-5

### **QUICK SELECTION GUIDE**



### **LEAD-FREE SOLDERS**







DESCRIPTION	NICK <sup>®</sup>	SPEEDY®	STAYBRITE®	
1/32" x 1 LB SP00L			SB11	
3/64" x 1 LB SP00L			SB21	
1/16" x 1 LB SP00L			SB31	
1/16" x 5 LB SPOOL				
1/16" x 20 LB SP00L				
1/16" x 25 LB SP00L				
1/16" x 50 LB SP00L				
3/32" x 1 LB SP00L			SB51	
3/32" x 5 LB SP00L				
3/32" x 25 LB SP00L				
1/8" x 1 LB SP00L	NICK61	SPDY61	SB61	
1/8" x 5 LB SP00L			SB65	
1/8" x 5 LB ROSIN CORE			SBRC65	
1/8" x 25 LB SP00L			SB625	
1 LB BAR x 24				
1/8" x 8oz SPOOL POP			SB61/2P0P	
1/8" x 1 LB SPOOL POP	NICK61POP	SPDY61POP		
KIT W/FLUX			SBSK	
KIT W/FLUX POP			SBSKP0P	











<b>T</b> °	95/5 ROSIN CORE	95/5 SOLID CORE
1		95531
5	955R35	
25	955R325	
1		95551
		955525
1		95561
5		95565
25		955625
1/2P0P		95561/2P0P
	5 25 1 1 5 25	955R35 25 955R325 1

### ROHS COMPLIANT

### **DESCRIPTION**

Nick® is a lead-free plumbing solder having been specifically formulated as a replacement for the tin/lead solders. It has a wide melting range (438 °F - 729 °C) that allows operators to fill small tight fitting pipe connections and also to bridge gaps in large, loose fitting or non-concentric pipe.

### TYPICAL APPLICATIONS:

Its ease of application in all types of copper joints, makes it the preferred solder of experienced operators and is the most forgiving in the hands of the less experienced. Nick is a patented alloy which meets all Federal requirements for leadfree solders mandated by the Federal Safe Drinking Water Act Amendments of 1986. (Public Law 99-339)



PART NO.	DESCRIPTION	CHEMICAL COMPOSITION	SOLIDUS	LIQUIDUS	CLASSIFICATION
NICK61	1/8" x 1 LB SP00L	.0515% SILVER .1525% NICKEL	438°F 225°C	729°F 387°C	ASTM B32 Grade HN,
NICK61POP	1/8" x 1 LB SPOOL POP	3.5 - 4.5% COPPER BALANCE TIN	223 0	367 0	Certified to NSF 61

# A CHARACTER OF THE PROPERTY OF

### **LEAD FREE PLUMBING SOLDERS**

MODEL SHOWN: SPDY61

### DESCRIPTION

Speedy® has a faster melting range, which allows operators to fill small, tight-fitting pipe connections quickly. Speedy's low temperature, free following nature decreases cycle time while reducing setup time. Speedy® can be used with Stay-Clean® paste or liquid flux, as well as Bridgit® paste flux.

### TYPICAL APPLICATIONS:

Speedy® is a lead-free, low temperature alloy formulated for joining copper pipe in potable water systems. This tin-based alloy conforms to the 1986 Federal Safe Drinking Water Act Amendment.



PART NO.	DESCRIPTION	CHEMICAL COMPOSITION	SOLIDUS	LIQUIDUS	CLASSIFICATION
SPDY61	1/8" x 1 LB SP00L	2.5 - 3.5% COPPER	450°F	555°F	
SPDY61POP	1/8" x 1 LB SPOOL POP	BALANCE TIN	450°F 232°C	290°C	-



# BRIDGIII SOME PARTICIPATION OF THE PROPERTY O

### **LEAD FREE PLUMBING SOLDERS**

### **DESCRIPTION**

Lead-free solder widely used in plumbing applications where lead-bearing solders are prohibited. Contains nickel to increase joint strength.

### TYPICAL APPLICATIONS:

Excellent alloy for large diameter fittings and non-concentric pipes. Fills gaps and caps off easily and effectively.





PART NO.	DESCRIPTION	CHEMICAL COMPOSITION	SOLIDUS	LIQUIDUS	CLASSIFICATION
BRGT31	1/16" x 1 LB SP00L				
BRGT35	1/16" x 5 LB SP00L				
BRGT325	1/16" x 25 LB SP00L	.05 - 1.5% SILVER	460 °F	630 °F	ASTM B32
BRGT51	3/32" x 1 LB SP00L	.05 - 2.0% NICKEL	238 °C	332 °C	ALLOY GRADE HB
BRGT61	1/8" x 1 LB SP00L	2.5 - 3.5% COPPER 4.5 - 5.5% ANTIMONY			NSF/ANSI 61 NSF/ANSI 372
BRGT65	1/8" x 5 LB SP00L	BALANCE TIN			
BRGT625	1/8" x 25 LB SP00L				
BRGT61/2POP	1/8" x 8oz SP00L P0P				

### PRO INFO WHAT YOU NEED TO KNOW ABOUT SOLDERING

- Soldering is similar to brazing but at lower temperature, below 840°F / 450°C
- Solders are primarily tin based alloys with various additions of lead, silver, antimony, zinc, etc.
- Heat sources include soldering irons, gas/air torches, propane, and propylene
- Tin based solders have less strength than copper based brazing alloys, so solder joints require longer over-lap
- In soldering, usually 5X the minimum base metal thickness is specified to develop adequate strength

### A THE ROLL OF THE COMPLIANT OF THE COMPL

### **DESCRIPTION**

Excellent general-purpose brazing alloy. Good ductility and capillary flow. Color is silver to light yellow. Available in flux coated (the flux is on the wire) which eliminates manual flux application.

### TYPICAL APPLICATIONS:

Engineered to provide a strong, ductile connection on copper, brass, steel and stainless steel.





PART NO.	DESCRIPTION	CHEMICAL COMPOSITION	SOLIDUS	LIQUIDUS	CLASSIFICATION
SB11	1/32" x 1 LB SP00L				
SB21	3/64" x 1 LB SP00L				
SB31	1/16" x 1 LB SP00L				
SB51	3/32" x 1 LB SP00L				
SB61	1/8" x 1 LB SP00L	3.4 - 3.8% SILVER	430°F	430°F	ASTM B32 Sn96 NSF 51
SB65	1/8" x 5 LB SP00L	BALANCE TIN	221°C	221°C	J-STD-006 Sn96 Ag 04A
SBRC65	1/8" x 5 LB ROSIN CORE				NSF/ANSI STANDARD 61, Drinking water system components.
SB625	1/8" x 25 LB SP00L				NSF/ANSI 372 & US safe drinking
SB61/2P0P	1/8" x 8oz SP00L P0P				water act amendments.
SBSK	KIT W/FLUX				
SBSKPOP	KIT W/FLUX POP				

### **SILVER BEARING SOLDERS**

MODEL SHOWN: SB811



### **DESCRIPTION**

Excellent general-purpose brazing alloy. Good ductility and capillary flow. Color is silver to light yellow. Available in flux coated (the flux is on the wire) which eliminates manual flux application.

### TYPICAL APPLICATIONS:

Engineered to provide a strong, ductile connection on copper, brass, steel and stainless steel.





PART NO.	DESCRIPTION	CHEMICAL COMPOSITION	SOLIDUS	LIQUIDUS	CLASSIFICATION
SB811	1/32" x 1 LB SP00L				
SB821	3/64" x 1 LB SP00L				
SB831	1/16" x 1 LB SP00L				NSF STANDARD 51
SB8325	1/16" x 25 LB SP00L	5.5 - 6.0 % SILVER BALANCE TIN	430°F 221°C	535°F 279°C	
SB851	3/32" x 1 LB SP00L	BALANCE TIN	2210	213 0	
SB855	3/32" x 5 LB SP00L				
SB861	1/8" x 1 LB SP00L				

## ROSIN CORE

### **ELECTRICAL PRODUCTS**

### **DESCRIPTION**

Tin-antimony solder well suited for lead free applications where moderately elevated temperature is a factor. With higher electrical conductivity and high fluidity, 95/5 is recommended for lead free installation of small diameter, tight fitting connections. Not recommended for use on brass or HVAC connections.

### TYPICAL APPLICATIONS:

Useful for applications where moderately elevated temperature is a factor. It has a higher electrical conductivity and recommended where lead contamination must be avoided.



PART NO.	DESCRIPTION	CHEMICAL COMPOSITION	SOLIDUS	LIQUIDUS	CLASSIFICATION
955R35	1/16" x 5 LB SP00L	4.5 - 5.5% ANTIMONY TIN BALANCE	452°F 233°C	464°F 240°C	QQS-571 F(19 May 1994): Sn95Sb05WRAP2 STD-006: Sn95Sb5 (Solder Only)
955R325	1/16" x 25 LB SP00L				ASTM B32-04: Sb5 (Solder Only) J-STD-004: R0L1 (Flux Only)

### LEADED SOLDERS HVAC/R PLUMBING

THE 40/60, 50/50, AND 60/40 TIN-LEAD COMPOSITION COMPRISE THE MAJORITY OF LEAD SOLDER USE. THESE TIN BASED SOLDERS ARE FREQUENTLY USED FOR GENERAL REPAIR, ELECTRICAL CONNECTIONS, RADIATORS, AND DRAIN/WASTE/VENT (DWV) PLUMBING TUBE. THE SOLDERS ARE AVAILABLE IN SOLID WIRE AND FLUX CORED FORMS. FLUX CORED SOLDERS ARE AVAILABLE IN BOTH ROSIN AND ACID CORE TYPES.

### **OUICK SELECTION GUIDE**









DESCRIPTION	40/60 ACID CORE	40/60 ROSIN CORE	40/60 SOLID CORE	50/50 ACID CORE	
1/32" x 1 LB SP00L					
1/16" x 1 LB SP00L					
3/32" x 1 LB SP00L		40R51	406051		
3/32" x 5 LB SP00L		40R55	406055	50A55	
3/32" x 20 LB SP00L					
1/8" x 1 LB SP00L	40A61	40R61	406061	50A61	
1/8" x 5 LB SP00L	40A65				
1/8" x 20 LB SP00L					
TRI-BAR					
1 LB BAR					
1/16" x 8oz SPOOL POP					
1/8" x 8oz SPOOL POP					

### 40/60

A general purpose solder with a 1000° F melting range. It is often used for body work "wiping" applications. It is also frequently used for sheet metal joints and auto radiator repair.

### 50/50

A popular tin/lead alloy with a 600° F melting range. Compared to 40/60, the narrower melting range improves flow, yet provides sufficient body to "cap" finished joints. 50/50 is used for general soldering work including non-potable water DWV, copper tube plumbing applications.

### 60/40

With an approximate 150° F melting range, 60/40 requires less heat to reach its melting temperature. This is often beneficial when soldering electrical or electronic components. This solder is also a popular choice for stain glass applications.





CAUTION: It is illegal to use lead-bearing solders in public and private potable water systems.

NOTE: Several states prohibit a plumbing supply business from selling lead bearing solders. Customers should check with the respective agency in the state in which the lead bearing solders are to be sold or distributed









50/50 ROSIN CORE	50/50 SOLID CORE	60/40 ROSIN CORE	60/40 SOLID CORE
		60R11	
50R31		60R31	604031
50R51		60R51	604051
			604055
		60R520	
50R61	505061	60R61	604061
		60R65	
	5050620		
	5050TB		
	50501B		60401B
		60R31/2P0P	
	505061/2P0P	60R61/2P0P	

### **ELECTRICAL PRODUCTS**

## 09/07 SISPERIOR OF SOMPLIANT

### DESCRIPTION

With some exceptions, the tin-lead solders can be used to solder copper and most copper alloys, lead, high nickel alloys, and steel. Tin-lead solders are not recommended in high stress or vibration joints in the cooling industry due to lack of sufficient elongation properties. Heat sources include soldering guns, irons, and torch applications. \*Lead bearing solders are not to be used in potable water

### TYPICAL APPLICATIONS:

A tin-lead alloy with a wide melting range. Used for automotive, radiator, general purpose soldering.



PART NO.	DESCRIPTION	CHEMICAL COMPOSITION	SOLIDUS	LIQUIDUS	CLASSIFICATION
40A61	40/60 - 1/8" - 1 LB ACID CORE (3.18 MM - 0.4536 KG ACID CORE) - 1 SPOOL				
40A65	40/60 -1/8" - 5 LB ACID CORE (3.18 MM - 227 KG ACID CORE) - 1 SPOOL	40% TIN	360°F	460°F 2238C	
40R51	40/60 -3/32" - 1 LB ROSIN CORE (3.18 MM - 0.4536 KG) - 1 SPOOL	60% LEAD	182°C		ASTM B32. Sn40A
40R61	40/60 -1/8" - 1 LB ROSIN CORE (3.18 MM - 0.4536 KG) - 1 SPOOL				ASTIVI D32, 31140A
406051	40/60 -3/32" - 1 LB (3.18 MM - 0.4536 KG) - 1 SPOOL				
406061	40/60 -1/8" - 1 LB (3.18 MM - 0.4536 KG) - 1 SPOOL				

### **ELECTRICAL PRODUCTS**

MODEL SHOWN: 50A61

### **DESCRIPTION**

The tin lead solder group constitutes the largest portion of solders in use. With some exceptions, the tin lead solders can be used to solder copper and most copper alloys, lead high nickel alloys, and steel. Tin lead solders are not recommended in high stress or vibration joints in the cooling industry due to lack of sufficient elongation properties. Heat sources include soldering guns, irons, and torch applications. \*Lead bearing solders are not to be used in potable water systems.



A tin-lead alloy with a wide melting range. Used for automotive, radiator, general purpose soldering, electrical applications.



PART NO.	DESCRIPTION	CHEMICAL COMPOSITION	SOLIDUS	LIQUIDUS	CLASSIFICATION
50A61	50/50- ACID CORE 1/8" - 1# Spool				
50R31	50/50-ROSIN CORE 1/16" - 1# Spool				
50R51	50/50-ROSIN CORE 3/32" - 1# Spool				
50R61	50/50-ROSIN CORE 1/8" - 1# Spool	360°F 460°F			
505061	50/50-1# BAR	50% TIN 50% LEAD	182°C	2238C	J-STD-006, Sn50, Pb50a
5050620	50/50-1/8" - 20# Spool	00% 2212			
5050TB	50/50-1# TRI BAR				
50501B	50/50-1# BAR				
505061/2P0P	50/50-1/8" DIA - 1# Spool				



### **ELECTRICAL PRODUCTS**

## 07/09 RoHS

### **DESCRIPTION**

The tin-lead solder group constitutes the largest portion of solders in use. With some exceptions, the tin-lead solders can be used to solder copper and most copper alloys, lead high nickel alloys, and steel. Tin-lead solders are not recommended in high stress or vibration joints in the cooling industry due to lack of sufficient elongation properties. Heat sources include soldering guns, irons, and torch applications.

\*Lead bearing solders are not to be used in potable water systems.

### Cohnson Cohnso

### TYPICAL APPLICATIONS:

These solders are also available with rosin or acid core. Useful in general purpose soldering, radiators, electrical components.

PART NO.	DESCRIPTION	CHEMICAL COMPOSITION	SOLIDUS	LIQUIDUS	CLASSIFICATION
60R31	60-40 - 1/16" - 1 lb Rosin Core (1.59 mm - 0.4536 kg Rosin Core) - 1 Spool	g Rosin Core) - 1 Spool			
60R51	60-40 - 3/32" - 1 lb Rosin Core (2.38 mm - 0.4536 kg Rosin Core) - 1 Spool				
60R31/2P0P	60-40 - 1/16" - 8 oz Rosin Core (1.59 mm - 226.80 kg) - 1 Spool				
60R61/2P0P	60-40 - 1/8" - 8 oz Rosin Core (3.18 mm - 226.80 kg Rosin Core) - 1 Spool	40% TIN 60% LEAD	360°F 182°C	460°F 2238C	ASTM B32 Sn60
604031	60-40 - 1/16" - 1 lb (1.59 mm - 0.4536 kg) - 1 Spool	00% LEAD	102 0	22300	ASTIVI DSZ SIIOU
604051	60-40 - 3/32" - 1 lb (2.38 mm - 0.4536 kg) - 1 Spool Special Order				
604061	60-40 - 1/8" - 1 lb (3.18 mm - 0.4536 kg) - 1 Spool				
60401B	60-40 - 1 lb Bar (0.4536 kg Bar) - 1				

A

CAUTION: It is illegal to use lead-bearing solders in public and private potable water systems.

NOTE: Several states prohibit a plumbing supply business from selling lead bearing solders. Customers should check with the respective agency in the state in which the lead bearing solders are to be sold or distributed



### FITT HVAC/R PLUMBING

QUALITY BRAZED JOINTS REQUIRE FLUX TO PROTECT THE JOINT DURING HEATING AND PROMOTE COMPLETE BRAZE ALLOY FLOW. TO ENSURE THE BEST CONNECTIONS HARRIS DESIGNED, DEVELOPED, AND PRODUCED A VARIETY OF FLUXES FOR SPECIFIC APPLICATIONS TO MEET OUR CUSTOMER'S NEEDS.

### **QUICK SELECTION GUIDE**













DESCRIPTION	BRIDGIT	STAY - CLEAN®	STAY-SILV® WHITE	STAY-SILV® BLACK	ECOSMART TM BLACK	ECOSMART TM GREEN
4 OZ BOTTLE	BRPF1- BRPF4P0P	SCLF4 - SCAF4				
6.5 OZ BOTTLE			SSWF7 - SSWF7P0P			
16 OZ BOTTLE		SCLF16				
32 OZ BOTTLE	BRPF4WS	SCLF32				
1 LB BOTTLE	BRPF1					
1 GALLON		SCLF1G				
55 GALLONS		SCLF55				
6.5 OZ JAR						ESF70ZPG
4 OZ JAR		SCPF4 - SCPF4P0P				
1/4 LB JAR			SSWF1/4			
1/2 LB JAR			SSWF1/2	SSBF1/2	ESF1/2PB - ESF1/2DB	ESF1/2PG - ESF1/2DG
1 LB JAR		SCPF1	SSWF1	SSBF1	ESF1PB	ESF1PG
5 LB JAR			SSWF5	SSBF5	ESF5PB	ESF5PG
25 LB PAIL			SSWF25		ESF25DB	ESF25PG
30 LB PAIL				SSBF30		
40 LB PAIL					ESF40DB	ESF40DG
60 LB PAIL			SSWF60	SSBF60		





### **BRAZING / SOLDERING FLUX**

### PASTE FLUX:

Designed for use with lead-free solders. Works extremely well with Bridgit® lead-free solder in potable water systems and equally well with other solders

### WATER SOLUBLE FLUX:

A water flushable paste that holds its shape and will not slump. Use with plumbing applications, copper and copper-alloy tubes, heating, air-conditioning, mechanical piping, and fire sprinklers.

### **ALUMINUM FLUX:**

A liquid flux for use with aluminum soldering. Use with Al-Solder  $^{\circledR}$  500. Joins aluminum to dissimilar metals.

### PASTE FLUX:

An active soldering flux formulated for use with tin-lead, tin-antimony, and tin-silver solders.

### LIQUID FLUX:

A general purpose zinc chloride flux for soldering with all soft solders use with tin-lead solder, tin-antimony solder, Stay-Brite® solder, for soldering virtually all metals, except aluminum, magnesium or titanium. Not recommended for use in electrical or electronic applications.

Orders: 1.800.733.4533

### **BLACK FLUX:**

An all purpose, high temperature flux for use in silver brazing. Formulated for applications where the work is subjected to rapid, localized heating.

### WHITE FLUX:

An all purpose, low temperature flux for use in silver brazing. Use with most ferrous and non ferrous metals, not recommended on aluminum, magnesium, and titanium.

### POWDER FLUX:

Stay-Silv® white powder flux is similar to the white paste flux but in a dry powder mixture. It is typically applied by heating the braze rod end and dipping it into the flux.

### **FLUX**

MODEL SHOWN: BRPF4

### **DESCRIPTION**

Designed for use with lead-free solders. Works extremely well with Bridgit® lead-free solder in potable water systems and equally well with other solders. Meets all requirements of the Safe Drinking Water Act. Stays active to 800 °F and will not burn at soldering temperature. This reduces black carbon formations that can result in voids and leaks.

### TYPICAL APPLICATIONS:

Bridget paste flux stays active to 800 °F. At soldering temperature, including those required by most new lead-free solders, Bridgit flux will not burn, thus reducing carbon formations that may result in leaks. The flux is unexcelled for use in soldering copper, brass, bronze, galvanized and other plumbing fittings. This flux works extremely well with Bridgit lead-free solder in potable water systems. This flux, however, should work equally well with other solders. Bridgit paste flux meets all requirements of the Safe Drinking Water act.



PART NO.	SIZE	FLUX	ACTIVE RANGE		SPECIFICATIONS
			°F	°C	
BRPF1	1 LB BOTTLE	BURN RESISTANT	200° - 800°	93° - 427°	ASTM B32 GRADE Sn 40A
BRPF4	4 OZ BOTTLE	BURN RESISTANT	200° - 800°	93° - 427°	ASTM B32 GRADE Sn 40A
BRPF4WS	32 OZ BOTTLE	WATER SOLUBLE	250° - 600°	121° - 315°	ASTM B32 GRADE Sn 60
BRPF4P0P	4 OZ BOTTLE	BURN RESISTANT	250° - 600°	121° - 315°	ASTM B32 GRADE Sn 60

### **FLUX**

### DESCRIPTION

Stay Clean liquid flux is an inorganic acid & salt type flux. It is formulated to be active at temperatures optimum for a range of solder compositions and is ideal for soldering a variety of base metals as noted below.

### TYPICAL APPLICATIONS:

Designed primarily for copper to copper and copper to brass connections the paste form is ideal for soldering tube joints. Not recommended for electrical or electronic applications due to the potential corrosive residue of the flux. Stay Clean<sup>®</sup> Paste flux works well with most leaded and lead-free solder compositions. Flux residue should be removed after soldering



PART NO.	SIZE	FLUX	4	CTIVE RANGE	SPECIFICATIONS
			°F	°C	
SCPF1	1 LB JAR	PASTE	UP TO 600	UP TO 316	A-A51145D, Type 1 Form A
SCPF4	4 OZ JAR	PASTE	UP TO 600	UP TO 316	A-A51145D, Type 1 Form A
SCLF4	4 OZ BOTTLE	LIQUID	UP TO 700	UP TO 371	A-A51145D, Type 1 Form B
SCLF16	16 OZ BOTTLE	LIQUID	UP TO 700	UP TO 371	A-A51145D, Type 1 Form B
SCLF32	32 OZ BOTTLE	LIQUID	UP TO 700	UP TO 371	A-A51145D, Type 1 Form B
SCLF1G	1 GALLON	LIQUID	UP TO 700	UP TO 371	A-A51145D, Type 1 Form B
SCLF55	55 GALLONS	LIQUID	UP TO 700	UP TO 371	A-A51145D, Type 1 Form B
SCAF4	4 OZ BOTTLE	LIQUID	UP TO 700	UP TO 371	A-A51145D, Type 1 Form B
SCPF4P0P	4 OZ JAR	PASTE	UP TO 700	UP TO 371	A-A51145D, Type 1 Form B

MODEL SHOWN: SCLF16



### FLUX

MODEL SHOWN: SSWF1

### **DESCRIPTION**

An all purpose, low temperature flux for use in silver brazing. Use with most ferrous and non-ferrous base metals, not recommended on aluminum, magnesium, and titanium.

### TYPICAL APPLICATIONS:

Use Stay-Silv® white flux when silver brazing cast iron, copper, brass, bronze, and steel brazing. For stainless steel Stay-Silv® Black Flux is recommended.



PART NO.	SIZE	FLUX		ACTIVE RANGE	SPECIFICATIONS
			°F	°C	
SSWF1	1 LB JAR	BRAZING FLUX	1050-1600	565-870	•
SSWF1/4	1/4 LB JAR	BRAZING FLUX	1050-1600	565-870	AWS A5.31 Classification FB3 A
SSWF1/2	1/2 LB JAR	BRAZING FLUX	1050-1600	565-870	AMS 3410
SSWF5	5 LB JAR	BRAZING FLUX	1050-1600	565-870	Federal Specification 0-F-499,
SSWF7	6.5 OZ BOTTLE	BRAZING FLUX	1050-1600	565-870	Type B
SSWF25	25 LB PAIL	BRAZING FLUX	1050-1600	565-870	EN 1045 Type FH10
SSWF60	60 LB PAIL	BRAZING FLUX	1050-1600	565-870	
SSWF7P0P	6.5 OZ BOTTLE	BRAZING FLUX	1050-1600	565-870	

### STAY-SLIV BLACK

### **FLUX**

MODEL SHOWN: SSBF1/2

### **DESCRIPTION**

An all purpose, high-temperature flux for use in silver brazing. Formulated for applications where the work is subjected to rapid,localized heating. Particularly useful in applications where large amounts of refractory oxides may form, such as with stainless steel alloys. Use with stainless steel, carbide, heavy parts, and prolonged heating cycles.

### TYPICAL APPLICATIONS:

Use Stay-Silv® Black Flux on heavy parts, where localized overheating may occur, and where parts are heated over a prolonged period. Stay-Silv® Black Flux is also suggested when brazing stainless steel.



PART NO.	DESCRIPTION	TYPE	ACTIV	E RANGE	SPECIFICATIONS
			°F	°C	
SSBF1/2	1/2 LB JAR	BRAZING FLUX	1050-1800	566-982	0F499, Type B, AWS A5.31, CLASS FB3-C, AMS 3411
SSBF1	1 LB JAR	BRAZING FLUX	1050-1800	566-982	0F499, Type B, AWS A5.31, CLASS FB3-C, AMS 3411
SSBF5	5 LB JAR	<b>BRAZING FLUX</b>	1050-1800	566-982	0F499, Type B, AWS A5.31, CLASS FB3-C, AMS 3411
SSBF30	30 LB PAIL	BRAZING FLUX	1050-1800	566-982	0F499, Type B, AWS A5.31, CLASS FB3-C, AMS 3411
SSBF60	60 LB PAIL	BRAZING FLUX	1050-1800	566-982	0F499, Type B, AWS A5.31, CLASS FB3-C, AMS 3410

### ECOSIMARYI BLACK

### DESCRIPTION

Quality brazed joints require flux to protect the joint during heating and promote complete braze alloy flow. To ensure the best connections Harris designed, developed, and produced a variety of fluxes for specific applications to meet our customer's needs.

### TYPICAL APPLICATIONS:

- Environmentally-friendly boric acid and borax free
- Smooth consistency for easy application
- Powder flux has excellent adherence when heated rod is dipped into flux
- Dissolves surface oxides and protects against oxidation during heating
- Wide activation range
- · Excellent flux coverage during heating
- Easy flux residue removal



PART NO.	SIZE	FLUX	ACTIVE	SPECIFICATIONS	
			°F	°C	
ESF1/2PB	1/2 LB JAR	BLACK PASTE	700-1800	371-982	AWS A5.31M/A5.31: FB3-C
ESF1PB	1 LB JAR	BLACK PASTE	700-1800	371-982	AWS A5.31M/A5.31: FB3-C
ESF5PB	5 LB JAR	BLACK PASTE	700-1800	371-982	AWS A5.31M/A5.31: FB3-C
ESF1/2DB	1/2 LB JAR	BLACK POWDER	700-1800	371-982	AWS A5.31M/A5.31: FB3-J
ESF25DB	25 LB PAIL	BLACK POWDER	700-1800	371-982	AWS A5.31M/A5.31: FB3-J
ESF40DB	40 LB PAIL	BLACK POWDER	700-1800	371-982	AWS A5.31M/A5.31: FB3-J

### ECOSIMIART GREEN

**FLUX** 

MODEL SHOWN: ESF70ZPG

### DESCRIPTION

Quality brazed joints require flux to protect the joint during heating and promote complete braze alloy flow. To ensure the best connections Harris designed, developed, and produced a variety of fluxes for specific applications to meet our customer's needs.

### TYPICAL APPLICATIONS:

- Environmentally-friendly boric acid and borax free
- Smooth consistency for easy application
- Powder flux has excellent adherence when heated rod is dipped into flux
- Dissolves surface oxides and protects against oxidation during heating
- · Wide activation range
- Excellent flux coverage during heating
- Easy flux residue removal



PART NO.	SIZE	FLUX	ACTIVI	RANGE	SPECIFICATIONS
			°F	°C	
ESF70ZPG	6.5 OZ JAR	GREEN PASTE	800-1600	427-871	AWS A5.31M/A5.31: FB3-A
ESF1/2PG	1/2 LB JAR	GREEN PASTE	800-1600	427-871	AWS A5.31M/A5.31: FB3-A
ESF1PG	1 LB JAR	GREEN PASTE	800-1600	427-871	AWS A5.31M/A5.31: FB3-A
ESF5PG	5 LB JAR	GREEN PASTE	800-1600	427-871	AWS A5.31M/A5.31: FB3-A
ESF25PG	25 LB PAIL	GREEN PASTE	800-1600	427-871	AWS A5.31M/A5.31: FB3-A
ESF1/2DG	1/2 LB JAR	GREEN POWDER	800-1600	427-871	AWS A5.31M/A5.31: FB3-F
ESF25DG	25 LB PAIL	GREEN POWDER	800-1600	427-871	AWS A5.31M/A5.31: FB3-F
ESF40DG	40 LB PAIL	FLUX - GREEN POWDER	800-1600	427-871	AWS A5.31M/A5.31: FB3-F

### **BRAZING AND SOLDERING SELECTION CHART**

METALS TO BE JOINED	SOLDERS	BRAZING FILLER METALS	SOLIDUS	LIQUIDUS	FLUIDITY RATING*	FLUX	TORCHES & FLAMES
OODDED OD	Stay-Brite <sup>®</sup> Stay-Brite <sup>®</sup> 8 Bridgit <sup>®</sup>		430°F / 221°C 430°F / 221°C 460°F / 238°C	430°F / 221°C 535°F / 279°C 630°F / 332°C	10 8 6	Stay-Clean® soldering fluxes, liquid or paste.  Bridgit® paste or water soluble paste flux.	Harris Inferno <sup>®</sup> Air-fuel equipment
COPPER OR BRASS  TO  COPPER OR BRASS		Blockade <sup>®</sup> Harris <sup>®</sup> 0 Stay-Silv <sup>®</sup> 5 Dynaflow <sup>®</sup> Stay-Silv <sup>®</sup> 6 Stay-Silv <sup>®</sup> 15	1178°F / 637°C 1310°F / 710°C 1190°F / 643°C 1190°F / 643°C 1190°F / 643°C 1190°F / 643°C	1247°F / 674°C 1475°F / 802°C 1500°F / 816°C 1465°F / 796°C 1425°F / 774°C 1480°F / 804°C	7 5 3 3 5 3	No flux required for copper to copper joints with the phosphorus-bearing filler metals.  For brass and other copper alloys, use Stay-Silv® white brazing flux.  EcoSmart® Flux	Harris Inferno <sup>®</sup> Air-fuel equipment or Harris oxy-acetylene equipment (Neutral flame)
COPPER OR BRASS	Stay-Brite <sup>®</sup> Stay-Brite <sup>®</sup> 8		430°F / 221°C 430°F / 221°C	430°F / 221°C 535°F / 279°C	10 8	Stay-Clean <sup>®</sup> liquid soldering flux.	Harris Inferno <sup>®</sup> Air-fuel equipment
STEEL OR STAINLESS STEEL		Safety-Silv <sup>®</sup> 56 Safety-Silv <sup>®</sup> 38T Safety-Silv <sup>®</sup> 45 Safety-Silv <sup>®</sup> 45T	1145°F / 618°C 1120°F / 660°C 1125°F / 663°C 1195°F / 646°C	1205°F / 652°C 1325°F / 718°C 1370°F / 743°C 1265°F / 685°C	8 7 6.5 7	Stay-Silv <sup>®</sup> white brazing flux.  Stay-Silv <sup>®</sup> black flux for stainless steel. EcoSmart <sup>®</sup> Flux	Harris Inferno® Air-fuel equipment or Harris oxy-acetylene equipment (Slightly reducing flame)
STEEL OR STAINLESS STEEL	Stay-Brite <sup>®</sup> Stay-Brite <sup>®</sup>		430°F / 221°C 430°F / 221°C	430°F / 221°C 535°F / 279°C	10 8	Stay-Clean <sup>®</sup> liquid soldering flux.	Harris Inferno <sup>®</sup> Air-fuel equipment
STEEL OR STAINLESS STEEL		Safety-Silv <sup>®</sup> 56 Safety-Silv <sup>®</sup> 38T Safety-Silv <sup>®</sup> 40Ni2 Safety-Silv <sup>®</sup> 45 Safety-Silv <sup>®</sup> 45T Safety-Silv <sup>®</sup> 50N	1145°F / 618°C 1220°F / 660°C 1220°F / 660°C 1225°F / 663°C 1195°F / 646°C 1220°F / 660°C	1205°F / 652°C 1325°F / 718°C 1435°F / 779°C 1370°F / 743°C 1265°F / 685°C 1305°F / 707°C	8 7 4.5 6.5 7	Stay-Silv <sup>®</sup> white brazing flux.  Stay-Silv <sup>®</sup> black flux for stainless steel. EcoSmart <sup>®</sup> Flux	Harris Inferno® Air-fuel equipment or Harris oxy-acetylene equipment (Slightly reducing flame)
STEEL OR STAINLESS STEEL TO CARBIDES	Not Recommended	Safety-Silv <sup>®</sup> 40Ni2 Safety-Silv <sup>®</sup> 50N	1220°F / 660°C 1220°F / 660°C	1435°F / 779°C 1305°F / 707°C	4.5 7	Stay-Silv <sup>®</sup> black flux for stainless steel. EcoSmart <sup>®</sup> Flux	Harris oxy-acetylene equipment (Reducing flame)
ALUMINUM-TO- ALUMINUM (1) OR ALUMINUM- TO-	Al-Solder <sup>®</sup> 500 Alcor <sup>®</sup>		391°F / 199°C 	482°F / 250°C 824°F / 440°C		Stay-Clean <sup>®</sup> aluminum soldering flux. Flux is contained inside the wire.	Harris Inferno <sup>®</sup> Air-fuel equipment
COPPER OR BRASS (2) OR ALUMINUM-TO- STEEL OR STAINLESS STEEL (2)		AI -Braze <sup>®</sup> 4043 AI-Braze <sup>®</sup> 1070	1065°F / 574°C 1070°F / 577°C	1170°F / 632°C 1080°F / 582°C	7 9	Al-Braze <sup>®</sup> 1070 flux	Harris Inferno® Air-fuel equipment or Harris Oxy-acetylene equipment (Reducing flame)

NOTE: ALUMINUM TO DISSIMILAR METAL JOINTS MAY BE SUBJECT TO GALVANIC CORROSION

 ${}^\star\!\mathsf{The}$  higher the fluidity rating the faster the alloy flows within the melting range



### OXYACETYLENE HVAC/R PLUMBING VS. AIR ACETYLENE

FOR THE HVAC/R TECHNICIAN, CHOOSING THE RIGHT PROCESS FOR YOUR BRAZING AND SOLDERING APPLICATIONS DEPENDS ON MANY FACTORS INCLUDING BUDGET, VERSATILITY, BASE MATERIALS, PARTS SIZE, AND USER SKILL SET. THE CHART BELOW WILL HELP YOU CHOOSE THE RIGHT TOOL FOR SOLDERING AND BRAZING PIPE.





	AIR ACETYLENE	OXY ACETYLENE			
	Suited for installation and repair in field	Suited for general repairs & installation and soldering			
GENERAL	Confined spaces, portability, and versatility	Fast / high-volume work			
APPLICATIONS	Thinner base metals	Thicker base metals			
	Lower temperature up to 2000°F to 3000°F	Higher temperature up to 6000°F			
	Low flame intensity - heat transfer slow	High flame intensity - heat transfer fast			
DEDEODMANOE	Broad heat zone	Confined heat zone			
PERFORMANCE	Tips have a wide operating range	Generally tips have a narrow operating range			
	Smaller size and weight - more convenient to use	Larger size and weight - less convenient to use			
	Very stable	Less safe due to possibility of flashbacks			
	Durable and less expensive to repair	More expensive to repair			
SAFETY	Gases can be transported with less restrictions	Rules and regulations pertaining to			
		safe transport of gases more complex			

Orders: 1 800 733 4533

### HARRIS AIR-FUEL HAND TORCHES FOR DEMANDING PROFESSIONALS

The line of Harris air-fuel hand torches brings high performance and convenience to professional heating, ventilation, air conditioning, plumbing and refrigeration contractors. Built with heating performance, temperature consistency and flame control in mind, a Harris hand torch is the perfect partner for demanding brazing and soldering applications.

### **HOT TECHNOLOGY**

Professional contractors need high-performance torches with truly hot flames engineered to deliver faster brazing and soldering times. Harris hand torches incorporate specially designed high-output swirl combustion tips that are tested for optimal brazing and soldering performance.

### **DURABLE MATERIALS**

Harris hand torches are constructed to stand up in the harshest situations. With industrial grade materials like 304 stainless steel and 360 brass, Harris hand torches mean business.

### VERSATILE PERFORMANCE

Harris hand torches have the heating performance and temperature consistency needed for many of today's common brazing and soldering situations.















PART NO.		1400351	1400350	1400354	1400352	1400353	PART NO.	4300672	4300675
MODEL		HSLT604HD	HSLT604	HTS99	нтм9	HTM11	MODEL	MAP-Pro®	Propane
DESCRIPTIO	N	Heavy Duty Trigger Torch	Trigger Torch	Auto Ignite	Manual Lighting	Manual Lighting	DESCRIPTION	14.1 oz. MAP-Pro®	14.1 oz. Propane
MAP-Pro®	SOLDERING CAPACITY	3/4" - 4" 20 – 102 mm	1/8" - 3" 3 – 76 mm	1/4" - 3" 6 – 76 mm	1/4" - 3" 6 – 76 mm	3/4" - 4" 20 – 102 mm	UNITS PER Case	12	12
	BRAZING Capacity	1/4" - 1 1/4" 6 – 32 mm	1/16" - 1" 1.6 – 25 mm	1/4" - 1 3/4" 6 – 45 mm	1/4" - 1 3/4" 6 – 45 mm	1/2" - 2" 13 – 51 mm	CASES PER PALLET	90	90
	SOLDERING CAPACITY	3/4" - 3" 20 – 76 mm	1/8" - 2" 3 – 51 mm	1/4" - 3" 6 – 76 mm	1/4" - 3" 6 – 76 mm	3/4" - 3 1/2" 20 – 90 mm			
PROPANE	BRAZING Capacity	1/4" - 1" 6 – 25 mm	1/16" - 3/4" 1.6 – 20 mm	1/4" - 1" 6 – 25 mm	1/4" - 1" 6 – 25 mm	1/2" - 2" 13 – 51 mm			



### SWIRL COMBUSTION TECHNOLOGY

The revolutionary Inferno® tip has a specially designed insert that delivers reliable swirl combustion performance every time. The swirl combustion of the Inferno® tip is unlike anything offered on the market. Contractors get a consistent, hotter flame that will engulf and wrap around the work piece for maximum efficiency.

### DURABLE, LONG-LIFE DESIGN

Tips take a beating, so the Inferno® is constructed from thick and strong 304 stainless steel tube stock. All Inferno® tips are crafted from industrial grade materials designed to stand up in the field. The Inferno® by The Harris Products Group is a tip that is built to last.

### QUALITY, PRECISION MANUFACTURING

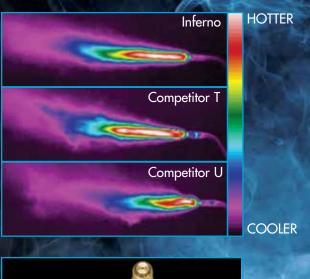
Engineers at The Harris Products Group, in developing the Inferno®, understand that the heat contractors need starts with the precision of the tip orifice. To get the best flame, the team at The Harris Products Group developed a unique manufacturing process that allows for consistent production of all Inferno® tip orifices. Our exacting manufacturing standards ensure the optimal delivery of fuel gas, resulting in the perfect flame. In addition, during the manufacturing process, every tip is tested twice, once to ensure the perfect orifice and once to ensure flame quality – this all adds up to making a truly great, hot tip.

### THE HOTTEST TIP, EVERYTIME

The technology behind the Inferno® is the result of exhaustive research and development followed by exacting standards in manufacturing. The lack of heat, inconsistency and "Horns" you might find in the flames of other brands are not found in the flame of the Inferno® by The Harris Products Group. With Inferno®, you get a richer, hotter, more perfect burn.

### PROOF POSITIVE - THE PERFECT FLAME

Using thermal photography techniques, the product development team at The Harris Products Group evaluated the relative flame consistency and heat of the Inferno® tips. The team focused on developing a configuration in the design of the Inferno® tips that would produce the proper heat with reliable and repeatable flame performance.





### MORE HEAT, CONTROL AND CONSISTENCY

Contractors in heating, ventilation, air conditioning, plumbing and refrigeration know that when it comes to quality and performance, the heat, temperature consistency and flame need to be perfect every time. The equipment they choose and the brand they rely on need to deliver. We created the Inferno to meet the rigorous needs of today's contractor.

### YOUR GO-TO TIP

The Inferno® by Harris can deliver what projects in the field require – a hot, consistent and controllable flame with optimal safety for a job well done. Sure, professional contractors need to have air-fuel and oxy fuel equipment choices at their disposal. But why be burdened with a complicated oxy fuel setup when a high-performance air fuel Inferno® tip is really the best tool for the job? Contractors can rely on the Inferno® by Harris for the hot, consistent and controllable flame they need.

### **EASY TO INTEGRATE**

INFERNO® APPLICATIONS

All Inferno® tips were designed to work and integrate with today's existing quick-connect air fuel handles. This allows contractors to simply and quickly connect the Inferno® tip to their existing torch handle and they are ready to work. And, the Inferno® by The Harris Products Group was designed to be compact and portable, meeting the real-world needs that contractors have.



**STEEL** 



Applications in the field vary.

**ALUMINUM** 

Contractors will have confidence with the Inferno® by The Harris Products Group that the right combination of tip and alloys needed to get the job done right are always available.

**CARBIDES** 



### **DESCRIPTION**

The revolutionary Inferno® tip has a specially designed insert that delivers reliable swirl combustion performance every time. The swirl combustion of the Inferno® tip is unlike anything offered on the market. Contractors get a consistent, hotter flame that will engulf and wrap around the work piece for maximum efficiency.

### TYPICAL APPLICATIONS:

Applications include brazing, soldering and heating.
Contractors will have confidence with the Inferno® by The
Harris Products Group that the right combination of tip and
alloys needed to get the job done right are always available.



PART NO.	DESCRIPTION	BRAZING HANDLE	TANK CONN	FUEL GAS REGULATOR	BRAZING TIPS	WRENCH	HOSE
4400083	HX-3B HQA-4	HQA-4	В	601-15-520A	HA-3i, HA-11i	#5 CHROME	3/16" x 12' AxA RED
4400084	HX-4B HQA-4	HQA-4	В	601-15-520A	HA-5i, HA-14i	#5 CHROME	3/16" x 12' AxA RED
4400085	HX-5B HQA-4	HQA-4	В	601-15-520A	HA-5i	#5 CHROME	3/16" x 12' AxA RED
4400086	HX-8B HQA-4	HQA-4	В	601-15-520A	HA-8i	#5 CHROME	3/16" x 12' AxA RED
4400087	HX-5MC HQA-4	HQA-4	МС	601-15-200A	HA-5i	#5 CHROME	3/16" x 12' AxA RED
4400088	HX-6MC HQA-4	HQA-4	МС	601-15-200A	HA-3i, HA-8i	#5 CHROME	3/16" x 12' AxA RED

### AIR FUEL QUICK CONNECT BRAZING HANDLES

Harris air fuel torch handles are ergonomically designed with a super tough grip for balance and comfort.





### AIR FUEL EQUIPMENT INFERNO AIR FUEL QUICK CONNECT SWIRL TIPS



						COPPER TUBE CAPACITY				
PART NO.	MODEL	TIP SIZE		GAS FLOW		SOFT SOLDER		BRAZING		
				@14 PSI	(0.9 BAR)					
		INCHES	ММ	SCFH	M3/HR	INCHES	ММ	INCHES	ММ	
1601110	HA-3i	1/4"	6.65	3.10	0.09	UP TO 1"	25.40	UP TO 1/2"	UP TO 12.70	
1601111	HA-5i	5/16"	7.87	5.80	0.16	3/4" - 2"	19.05 - 50.80	1/4" - 1"	6.35 - 25.40	
1601112	HA-8i	3/8"	9.65	6.60	0.19	1" - 3"	25.40 - 76.20	1/2" - 1 1/4"	12.70 - 31.75	
1601113	HA-11i	7/16"	11.18	9.80	0.28	1 1/4" - 4"	31.75 - 101.60	7/8" - 2"	22.23 - 50.80	
1601114	HA-14i	1/2"	12.70	12.60	0.36	2" - 5"	50.80 - 127.00	1 1/2" - 3"	38.10 - 76.20	
1601115	HA-32i	3/4"	19.05	27.50	0.78	4" - 6"	101.60 - 152.40	1 1/2" - 5"	38.10 - 127.00	

	PART NO.	MODEL	TIP SIZE		GAS FLOW		SOFT SOLDER		BRAZING	BRAZING	
					@28 PSI	(1.9 BAR)					
			INCHES	ММ	SCFH	M3/HR	INCHES	ММ	INCHES	ММ	
4	1601130	HT-2i	5/16"	7.87	1.50	0.04	1/8" - 1/4"	3 - 6	1/16" - 1/4"	2 - 6	
	1601131	HT-3i	7/16"	11.18	3.10	0.09	1/4" - 1"	6 - 25	1/8" - 1/2"	3 - 13	
5	1601132	HT-4i	1/2"	12.70	3.60	0.11	1/4" - 1 1/2"	6 - 38	1/4" - 3/4"	6 - 19	
Ϊ.	1601133	HT-5i	3/4"	19.05	11.50	0.33	1 1/2" - 2 1/2"	38 - 64	1/2" - 1 1/4"	13 - 32	
4	1601130	HT-2i	5/16"	7.87	1.50	0.04	1/8" - 1 1/2"	3.18 - 38.10	1/8" - 1/4"	3.18 - 6.35	
	1601131	HT-3i	7/16"	11.18	3.10	0.09	1/4" - 1 1/2"	6.35 - 38.10	1/4" - 3/4"	6.35 - 19.05	
7	1601132	HT-4i	1/2"	12.70	3.60	0.11	1/4" - 3"	6.35 - 76.20	1/2" - 1 1/4"	12.70 - 31.75	
4	1601133	HT-5i	3/4"	19.05	11.50	0.33	2 1/2" - 6"	63.50 - 152.40	1 1/4" 2 1/2"	31.75 - 63.50	



Orders: 1.800.733.4533

ACETYLENE

PROPANE

PROPYLENE

### **DESCRIPTION**

The revolutionary Inferno® tip has a specially designed insert that delivers reliable swirl combustion performance every time. The swirl combustion of the Inferno® tip is unlike anything offered on the market. Contractors get a consistent, hotter flame that will engulf and wrap around the work piece for maximum efficiency.

### TYPICAL APPLICATIONS:

Applications in the field vary. Contractors will have confidence with the Inferno® by The Harris Products Group that the right combination of tip and alloys needed to get the job done right are always available.



PART NO.	DESCRIPTION	HANDLE	TANK CONN	FUEL GAS REGULATOR	BRAZING TIPS	WRENCH	HOSE
4400091	HSF-3 HAS-400	HAS-400	MC	601-15-200A	HS-4	#5 CHROME	3/16" x 12' AxA RED
4400092	HSF-4 HAS-400	HAS-400	В	601-15-520A	HS-4	#5 CHROME	3/16" x 12' AxA RED

### AIR FUEL/ACETYLENE SCREW CONNECT


Harris air fuel torch handles are ergonomically designed with a super tough grip for balance and comfort.



### AIR FUEL EQUIPMENT INFERNO AIR FUEL SCREW CONNECT SWIRL TIPS



							COPPER TUE	E CAPACITY	
PART NO.	MODEL	TIP SIZE		GAS	GAS FLOW		SOFT SOLDER		ZING
				@9 PSI	(0.6 BAR)				
		INCHES	ММ	SCFH	M3/HR	INCHES	ММ	INCHES	ММ
1601020	HS-1	3/16"	4.76	0.31	0.01	1/16" TO 1/8"	1.6 - 3.2	UP TO 1/16"	UP TO 1.6
1601021	HS-2	7/32"	5.36	0.92	0.03	1/8" - 3/8"	3.2 - 9.5	UP TO 1/8"	UP TO 3.2
1601022	HS-3	1/4"	6.35	3.30	0.09	3/8" - 1/2"	9.5 - 13	UP TO 3/8"	UP TO 9.5
1601023	HS-4	9/32"	7.14	4.60	0.13	1/2" - 1"	13 - 25	UP TO 1/2"	UP TO 13
1601024	HS-5	5/16"	7.94	6.60	0.19	3/4" - 1 1/2"	19 - 38	1/2" - 3/4"	13 - 19
1601025	HS-6	7/16"	11.11	12.70	0.36	1" - 4"	25 - 102	3/4" - 1 1/2"	19 - 38





AS HVAC/R COMPANIES STRIVE TO REDUCE OVERALL COSTS,

HARRIS CAN ASSIST

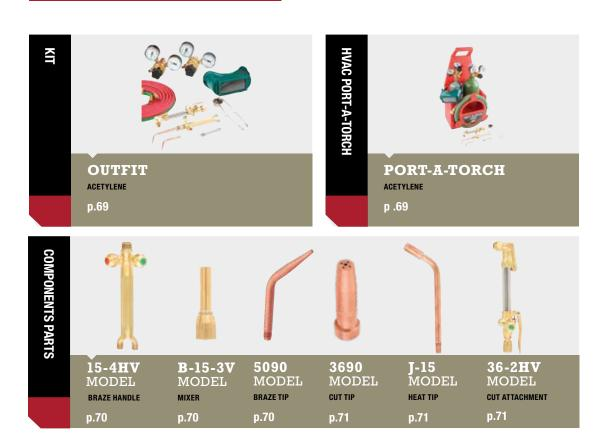
IN THOSE EFFORTS.

OUR TECHNICAL
TEAM IS FOCUSED
ON COST REDUCTION
SOLUTIONS FOR
SPECIFIC APPLICATIONS
IN YOUR PLANT.

### OXYFUEL HVAC/R PLUMBING EQUIPMENT

OXY-FUEL BRAZING IS A SIMPLE YET EFFECTIVE METHOD FOR JOINING METAL THAT PRODUCES SOUND, LEAK-PROOF CONNECTIONS. HARRIS OFFERS A VARIETY OF OXY-FUEL OUTFITS. OUR PORT-A-TORCH® OUTFITS OFFER THE ULTIMATE IN PORTABILITY. OUR STANDARD BRAZING OUTFITS ARE EQUIPPED WITH ALL EQUIPMENT NECESSARY TO BRAZE WITH THE EXCEPTION OF CYLINDERS. WHATEVER THE BRAZING JOB, HARRIS HAS A COMPLETE LINE OF EQUIPMENT TO MEET YOUR NEEDS

### **QUICK SELECTION GUIDE**



### **PRO INFO**

Manual oxy-fuel brazing is common in the air conditioning and refrigeration industry. Properly prepared based metals, uniform heat, proper selection of brazing alloys and fluxes, along with operator skill are critical factors in making sound brazed joints. Here are some typical pitfalls to avoid to ensure your brazing joints are sound:

**PITFALL NO. 1:** The outside of the joint is hot, but the inside is not hot enough. Remember to heat the tube first, which will conduct heat into the fitting to raise the inside temperature.

PITFALL NO. 2: The flux has broken down due to excessive heat. Flux can become saturated with oxides if it is overheated, preventing flow of the brazing alloy. A softer flame or a heavier coating of flux will help.

PITFALL NO. 3: The brazing alloy balls up instead of running into the joint. Either the base metals have not reached brazing temperature, and the alloy has been melted by the torch flame, or the joint has overheated, resulting in flux that no longer is active. Review the heating procedure. Another possibility is that the base metals are not properly cleaned.

**PITFALL NO. 4:** The brazing alloy flows away from, instead of into, the joint. The fitting may not have reached the proper brazing temperature. Direct the flame toward the fitting.

PITFALL NO. 5: The brazing alloy cracks after it solidifies. With copper connections especially, a likely cause is insufficient braze penetration into the joint. This may cause the brazing alloy to crack under stress or vibration. Be sure to hold to recommended clearance and review your brazing technique.

### **QUICK SELECTION GUIDE**











### **OXYGEN ACETYLENE OUTFITS**

### **DESCRIPTION**

The Harris HVAC outfit contains all the quality equipment needed for brazing. The solid brass brazing handle and cutting attachment have connections which make them compatible with most brazing equipment. As supplied, the outfit is capable of cutting up to a 1" plate and welding up to a  $\frac{1}{16}$ " plate . The outfit can cut up to a 4" plate and weld up to a  $\frac{1}{16}$ " plate with larger tips and acetylene cylinder.

### **DETAILS**

Capacity: Cuts up to 1" thick, welds to 1/16"

**Duty:** Light

**Mixer Type:** Equal pressure **Warranty:** 7 years - Regulator

 $\label{eq:components} \mbox{\bf Related Items:} \ \mbox{\bf FlashGuard}^{@} \ \mbox{\bf Check Valves}$ 



		TOROU		OUTTING	OUTTING	WELDING/ BRAZING	REGUL	ATORS	
PART #	MODEL#	TORCH HANDLE	MIXER	CUTTING TIP	CUTTING ATTACHMENT	TIPS	OXYGEN	FUEL	ACCESSORIES
4400179	15HV601-200A NO C/A DLX	15-4HV	B-15-3HV	-	-	5090-1 5090-3	601-80-540A	601-15-200A	• Goggles • Striker • 12 ½' x ¾6" A to A Hose
4400181	15HV601-520A NO C/A DLX	15-4HV	B-15-3HV	-	-	5090-1 5090-3	601-80-540A	601-15-520A	<ul> <li>Goggles</li> <li>Striker</li> <li>12 ½ x ¾6 A to A Hose</li> </ul>
4400178	15HV601-200A DLX	15-4HV	B-15-3HV	3690-0	36-2HV	5090-1 5090-3	601-80-540A	601-15-200A	<ul> <li>Goggles</li> <li>Striker</li> <li>12 ½ x ¾6 A to A Hose</li> </ul>
4400180	15HV601-520A DLX	15-4HV	B-15-3HV	3690-0	36-2HV	5090-1 5090-3	601-80-540A	601-15-520A	<ul> <li>Goggles</li> <li>Striker</li> <li>12 ½ x ¾6 A to A Hose</li> </ul>

## MODEL

### HVAC PORT-A-TORCH®

### NVAC PURI-A-IURCH

### **DESCRIPTION**

The Harris HVAC Port-A-Torch® contains all the quality equipment needed for brazing. Packaged in a rugged, molded plastic carrying case, the solid brass brazing handle and cutting attachment have industry standard connections which make them compatible with most brazing equipment. The outfit is designed to carry one MC acetylene cylinder and one 20 cu. ft. oxygen cylinder. As supplied, the outfit is capable of cutting up to a 1" plate and welding up to a 1%" plate and weld up to a 1%" plate with larger tips and acetylene cylinder.

### **DETAILS**

Capacity: Cuts up to 1" thick, welds to 1/16"

**Duty:** Light

Mixer Type: Equal pressure Warranty: 7 years - Regulator

1 year - All other components

Related Items: FlashGuard® Check Valves

MODEL SHOWN: 15HV601-200A DLX



		Tapau		OUTTINO	OUTTING.	WELDING/	REGU	LATORS	
PART #	MODEL #	TORCH HANDLE	MIXER	TIP CUTTING ATTACHMENT TIPS		BRAZING TIPS	OXYGEN	FUEL	ACCESSORIES
4400177	15HV601-200A NO C/A DLX	15-4HV	B-15-3HV	-	-	5090-1 5090-3	601-80-540A	601-15-200A	• Goggles • Striker • 12 1/2' x 3/16"A to A Hose
4400176	15HV601-200A DLX	15-4HV	B-15-3HV	3690-0	36-2HV	5090-1 5090-3	601-80-540A	601-15-200A	• Goggles • Striker • 12 1/2' x 3/16"A to A Hose
4400175	15HV601-200A NO C/A DLX	15-4HV	B-15-3HV	-	-	5090-1 5090-3	601-80-540A	601-15-200A	• Goggles • Striker • MC #5 Wrench • 12 <sup>1</sup> / <sub>2</sub> ' x <sup>3</sup> /16"A to A Hose • 20 CU. Ft. O <sub>2</sub> Cylinder • 10 CU. Ft. MC Acet. Cylinder
4400174	15HV601-200A DLX	15-4HV	B-15-3HV	3690-0	36-2HV	5090-1 5090-3	601-80-540A	601-15-200A	• Goggles • Striker • MC #5 Wrench • 12 <sup>1</sup> /2' x <sup>3</sup> /16"A to A Hose • 20 CU. Ft. O <sub>2</sub> Cylinder • 10 CII. Ft. MC Acet. Cylinder

### LIGHT WEIGHT BRAZING HANDLE

MODEL SHOWN: 15-4HV

### DESCRIPTION

The Model 15 is a lightweight solid brass brazing handle with front valves for more convenient adjustment while welding or brazing. The Model 15 is compatible with all fuel gases. The brazing handle has industry standard connections which make it compatible with most brazing equipment. It can be used for brazing, welding, and light heating.

### **DETAILS**

Capacity: Welds to  $\frac{\%}{6}$ "/7.9mm Length: 5  $\frac{3}{4}$ "/146.0mm Weight: 0.5 lb./0.23 kg. Hose connections:  $\frac{3}{6}$ " - 24 "A"

**Optional Equipment:** 

P/N: 4300835 Model 88 - 6 CVTA (R&L) check valves



		MIXERS	TIP TUBE	WELDING/BRAZING TIP STYLE
PART NO.	MODEL NO.	COMPATIBLE MIXER(S)	COMPATIBLE TIP TUBE(S)	ACET/H <sub>2</sub> (SIZE)
1401414	15-4HV	B-15-3HV	HMA J-15	5090-(1-5)

## **B-15-3HV**

### **LIGHT DUTY EQUAL PRESSURE MIXER**

MODEL SHOWN: B-15-3HV

### **DESCRIPTION**

The Model B-15-3HV is an "E" equal or positive pressure \*Victor® compatible mixer for welding, brazing and is approved for use with all fuel gases. Thread sealants are not required when used with genuine Harris tips.

### **DETAILS**

Capacity: Welds to 1/2"/12.7mm

Heats to 60,000 BTU

**Duty:** Light

Thread size: Mixer to tip or tube  $-\frac{9}{16}$ " - 27 Where Used: Metal art, maintenance, general repairs & installation



PART NO.	MODEL NO.	COMPATIBLE HANDLE(S)	ACETYLENE BRAZING/WELDING TIPS (SIZES)
9101335	B-15-3HV	15-4HV	5090 (0-10)

### OGO SMODEL WE WERE

### **ACETYLENE WELDING AND BRAZING TIPS**

MODEL SHOWN: 5090

### DESCRIPTION

Model 5090 tips are manufactured using environmentally-friendly tellurium copper that has excellent machining properties resulting in a higher quality tip. They are swaged for more precise and consistent flames. They use a universal mixer for sizes 1-5, eliminating the expense of using a different mixer for every tip size. All 5090 tips have a metal-to-metal mixer seat virtually eliminating the possibility of leaks and the need for thread sealants when used with Harris mixers.

### **DETAILS**

Where Used: HVAC, Metal Arts, Maintenance

Compatible Equipment: C-9 Tip Cleaner P/N: 900156 Thread Size: 5/16" - 27



				COPPER TUBING SIZE			
PART NO.	TIP SIZE NO.	METAL THICKNESS INCHES	HVAC/R TUBING		PLUMBING TUBING SIZE		
			NOMINAL DIAMETER	TIP SIZE NO.	NOMINAL DIAMETER	TIP SIZE NO.	
1601771	1	1/32"	1/4"	3/4	3/8"	2	
1601772	2	3/64"	3/8"	4	1/2"	2/3	
1601773	3	1/16"	1/2"	4	3/4"	3/4	
1601774	4	3/32"	5/8"	5	1	4/5	
1601775	5	1/8"	3/4"	5	1 1/2"	5/6	

### GENERAL PREHEAT SINGLE-PIECE HAND CUTTING TIPS

MODEL SHOWN: 3690

# 0698 MODEL TYR

### **DESCRIPTION**

Acetylene cutting tips specifically used with the light duty Harris Model 36 series of cutting attachments.

### **DETAILS**

Construction: One-piece Preheat Type: General Where Used: HVAC, maintenance, metal art, etc. Compatible Equipment: C-9 Tip cleaner P/N: 9000156



PART NO.	MODEL NO.	DEPTH OF CUT	0 <sub>2</sub> PSIG	0 <sub>2</sub> FLOW SCFH	FUEL PSIG	FUEL SCFH	DRILL SIZE
1500650	3690-0	1/4" - 1/2"	20 - 25	70 - 80	5	10 - 15	NO. 60
1500660	3690-1	1/2" - 1"	25 - 40	95 - 105	5	15 - 25	NO. 56
1500670	3690-2	1" - 3"	40 - 60	180 - 215	5	20 - 30	NO. 52

### HMA MODEL 1YR

### **OXYGEN ACETYLENE ROSEBUD TIP**

MODELS SHOWN:

HMA-J-15

### **DESCRIPTION**

The Model "J" heating tips are a single-piece, all copper tip tube and tip combination specifically used for oxygen acetylene heating applications. Thread sealants are not required when used with genuine Harris mixers.

### **DETAILS**

Where used:

HVAC, Metal Arts, Maintenance, Etc.



"J" SERIES TI	P LESS MIXER	COMPATIBLE TORCH AND MIXER		
PART NO.	MODEL NO.	TORCH MODEL NO.	MIXER MODEL NO.	
1800555	HMA J-15	15-4HV	B-15-3HV	

# 36-2HV

### **CUTTING ATTACHMENT - FOR USE WITH ALL FUEL GASES**

MODEL SHOWN:

36-2HV

### **DESCRIPTION**

The Model 36-2HV is a \*Victor® compatible cutting attachment with brazed triangular stainless steel tubes, making it light in weight while still providing exceptional strength and rigidity. The cutting attachment has an industry standard connections which make them compatible with most brazing equipment. The captive union nut protects the seats and "0" rings from damage. It features a fold forward cutting lever allowing easier connection, even with gloves on. The ease-on cutting valve provides smoother controlled starts. The forged solid brass head provides years of safe, dependable service, even under the most abusive conditions.

### **DETAILS**

**Capacity:** Cuts to 3"/76.2mm acetylene; 1"/25.4mm alternate fuels

**Duty:** Light

**Length:** 7½"/190.5mm **Weight:** 0.75 lbs./0.34 kg.

**Mixer Type:** Equal pressure **Where Used:** HVAC, maintenance,

metal art, etc.



		TIP STYLES			
PART NO.	MODEL NO.	HEAD ANGLE	COMPATIBLE HANDLES	ACETYLENE / H <sub>2</sub>	ALTERNATE* FUEL
1300055	36-2HV	90°	15-4HV	3690AC	3690-P

<sup>\*</sup>Propylene or propane-based fuels and natural gas.





# **MODEL**

# HVAC PORT-A-TORCH® AND OUTFITS

# **DESCRIPTION**

The Harris HVAC Port-A-Torch® contains all the quality equipment needed for brazing. Packaged in a rugged, molded plastic carrying case, the brazing handle and cutting attachment has connections which make them compatible with most brazing equipment. The outfit is designed to carry one MC acetylene cylinder and one 20 cu. ft. oxygen cylinder. As supplied, the outfit is capable of cutting up to a 1" plate and welding up to a  $\frac{1}{16}$  "plate . The outfit can cut up to a 4" plate and weld up to a  $\frac{1}{2}$ " plate with larger tips and acetylene cylinder.

# **DETAILS**

Capacity: Cuts up to 1" thick, welds to 1/16"

**Duty:** Medium

Seat: One-piece encapsulated seat design with internal filter and PTFE Teflon  $^{\circledR}$  seat

Mixer Type: Equal pressure Warranty: 7 years - Regulator

1 year - All other components

Related Items: FlashGuard® Check Valves





						WELDING/	REGULATORS		
PART NO.	MODEL NO.	TORCH HANDLE	MIXER	CUTTING TIP	CUTTING ATTACHMENT	BRAZING TIPS	OXYGEN	FUEL	ACCESSORIES
HVAC PORT	-A-TORCH® KITS								
4400155	19601-200A	19-6A	H-16-2E	-	-	23A90-1, 23A90-3	601-80-540A	601-15-200A	<ul> <li>Goggles</li> <li>Striker</li> <li>12 ½ x ¾ Hose</li> </ul>
4400156	19601-200A DLX	19-6A	H-16-2E	3690-0AC	36-2	23A90-1, 23A90-3	601-80-540A	601-15-200A	• Goggles • Striker • 12 ½' x ¾6" Hose
4400157	19601-520A	19-6A	H-16-2E	-	-	23A90-1, 23A90-3	601-80-540A	601-15-200A	• Goggles • Striker • 12 ½' x ¾'6" Hose
4400158	19601-520A DLX	19-6A	H-16-2E	3690-0AC	36-2	23A90-1, 23A90-3	601-80-540A	601-15-200A	• Goggles • Striker • 12 ½' x ¾'6" Hose • Tote
OXYGEN AC	ETYLENE KITS								
4400159	19601-200A PAT	19-6A	H-16-2E	-	-	23A90-1, 23A90-3	601-80-540A	601-15-200A	• Goggles • Striker • 12 ½' x ¾6" Hose • Tote
4400160	19601-200A PAT DLX	19-6A	H-16-2E	3690-0AC	36-2	23A90-1, 23A90-3	601-80-540A	601-15-200A	• Goggles • Striker • 12 ½' x ¾6" Hose • MC #5 Wrench • Tote
4400161	19601-200A PAT W/CYL	19-6A	H-16-2E	-	-	23A90-1, 23A90-3	601-80-540A	601-15-200A	• Goggles • Striker • 12 1/2' x 3/16" Hose • MC #5 Wrench • Tote • 20 CU. Ft. O <sub>2</sub> Cylinder • 10 CU. Ft. MC Acet. Cylinder
4400162	19601-200A PAT DLX W/C	19-6A	H-16-2E	3690-0AC	36-2	23A90-1, 23A90-3	601-80-540A	601-15-200A	• Goggles • Striker • 12 1/2' x 3/16" Hose • MC #5 Wrench • Tote • 20 CU. Ft. 0 <sub>2</sub> Cylinder • 10 CU. Ft. MC Acet. Cylinder

# **MODEL**

### **DESCRIPTION**

The Models 19-6 and 19-6A are combination handles for medium-duty welding, brazing, heating and cutting. They can be used with oxy-acetylene or any of the alternate fuel gases. The Model 19 features silver brazed twin-tube construction. Both Models 19-6 and 19-6A have front valves for easier adjustment while welding and brazing. The 19-6A features 3/8"-24 class "A" hose fittings.

**DETAILS Capacity:** Welds to 5/16"/7.9mm; cuts to

2"/50.8 mm

**Lengths:** 7½"/190.5mm Weight: 0.7 lbs./0.32 kg. Certification: UL® listed Equipped with: FlashGuard®

check valves

**Inlet connections:** 



<u>WARRANTY</u>	19-6: 18 19-6A: 19 - 24			
		MIXERS	TIP TUBE	WELDING/BRAZING TIP STYLE
PART NO.	MODEL NO.	COMPATIBLE MIXER(S)	COMPATIBLE TIP TUBE(S)	ACET/H <sub>2</sub> (SIZE)
1401156	19-6	H-16-2E	J-64-1	23A90
1401143	19-6A	H-16-2E	J-64-1	23A90

# MODEL

# MEDIUM DUTY EQUAL PRESSURE MIXER

The Model H-16-2E is an "E" equal or positive pressure mixer for welding, brazing or heating with all fuel gas.

### **DETAILS**

Capacity:

Welds to 1/2"/12.7mm Heats to 100,000 BTU **Duty:** Medium to heavy

Thread size: Mixer to tip or

DESCRIPTION

tip tube 23/64" - 26

Where Used: Metal art, maintenance, production brazing



MODEL SHOWN:

H-16-2E

PART NO.	MODEL NO.	COMPATIBLE HANDLE(S)	TIP TUBE MODEL NO.	ACETYLENE BRAZING/WELDING TIPS (SIZES)	ALTERNATE FUEL BRAZING TIPS (SIZES)	ACETYLENE HEATING TIPS (SIZES)	ALTERNATE FUEL HEATING TIP (SIZES)
		50-9	_	23A90 (0-10)	_	J-63 (1&2)	_
9100787	H-16-2E	50-10	8593	-	1390-N (2-10)	1390-HA	1390 (B&H)
9100707	п-10-26	19-6 & 6A	8593	1390 (2, 4, 6 & 8)	1390-N (2-10)	1390-HA	1390 (B&H)
		19-6 & 6A	_	23A90 (0-10)	_	J-63 (1&2)	_

TYR USA

# **ACETYLENE WELDING AND BRAZING TIP**

MODEL SHOWN: 23A90

# **DESCRIPTION**

Model 23A90 tips are manufactured using environmentally-friendly tellurium copper that has excellent machining properties resulting in a higher quality tip. They are swaged for more precise and consistent flames. They use a universal mixer for sizes 0-10, eliminating the expense of using a different mixer for every tip size. All 23A90 tips have a metal-to-metal seat, virtually eliminating possible leaks and the need for thread sealants.

# **DETAILS**

Warranty: 1 year

Where Used: Fabricating,

maintenance

**Compatible Equipment:** C-9 Tip cleaner P/N: 9000156



			EQUAL	PRESSURE			
PART NO.	TIP SIZE NO.	METAL THICKNESS INCHES	OXYGEN PSIG	ACETYLENE PSIG	ACETYLENE SCFH *	RECOMMENDED HOSE ID **	TIP THREAD
600840	0	1/64"	1	1	1 - 3	3/16"	<sup>23</sup> / <sub>64</sub> - 26
600850	1	1/32"	1	1	2 - 5	3/16"	<sup>23</sup> / <sub>64</sub> - 26
1600860	2	3/64"	2	2	3 - 8	3/16"	<sup>23</sup> / <sub>64</sub> - 26
600870	3	1/16"	3	3	5 - 11	3/16"	<sup>23</sup> / <sub>64</sub> - 26
600880	4	3/32"	4	4	6 - 14	3/16"	<sup>23</sup> / <sub>64</sub> - 26
600890	5	1/8"	5	5	8 - 18	3/16"	<sup>23</sup> / <sub>64</sub> - 26
600900	6	3/ <sub>16</sub> "	6	6	10 - 20	3/16"	<sup>23</sup> / <sub>64</sub> - 26
600910	7	1/4"	7	7	13 - 25	3/16"	<sup>23</sup> / <sub>64</sub> - 26
1600920	8	5/16"	8	8	16 - 32	3/16"	<sup>23</sup> / <sub>64</sub> - 26
1600930	9	3/8"	9	9	20 - 37	1/4"	<sup>23</sup> / <sub>64</sub> - 26
600940	10	1/2"	10	10	24 - 42	1/4"	<sup>23</sup> / <sub>64</sub> - 26
600960	13	3/4"	13	13	30 - 50	3/8"	1/2 - 25
600970	15	1"	15	15	35 - 65	3/8"	1/2 - 25

<sup>\*</sup> Oxygen SCFH is equal to 1.1 times acetylene for neutral flame.

Observe 1/4th acetylene rule when determining gas supply.

# **HEAVY PREHEAT TWO-PIECE HAND CUTTING TIP**

MODEL SHOWN: 3690AC

# 3690 E

# **MODEL**

1YR

# **DESCRIPTION**

Acetylene cutting tips specifically used with Harris Model 36 cutting attachments.

Two piece design provides a heavy preheat and is easy to clean.

### **DETAILS**

Construction: Two-piece Preheat Type: Heavy Where Used: HVAC, maintenance, metal art, etc. Compatible Equipment: E-9 Tip cleaner P/N: 9000160



PART NO.	MODEL NO.	DEPTH OF CUT	0 <sub>2</sub> PSIG	0 <sub>2</sub> FLOW SCFH	FUEL PSIG	FUEL SCFH	DRILL CUT SIZE
36900AC	3690-0AC	1/4" - 1/2"	20-25	70-85	5	10-15	NO. 60
36901AC	3690-1AC	1/2" - 1"	25-45	95-105	5	15-25	NO. 56
36902AC	3690-2AC	1" - 2"	40-60	180-215	5	20-30	NO. 52

<sup>\*\*</sup> Hose sizes are suitable for hoses up to 25'; for longer hoses higher pressures should be used.

# CUTTING ATTACHMENT – FOR USE WITH ALL FUEL GASES

MODEL SHOWN: 36-2

# 36-2

# **MODEL**

# 1YR WARRANTY

# **DESCRIPTION**

The Model 36-2 is a classic design Harris cutting attachment with brazed triangular stainless steel tubes, making it light in weight while still providing exceptional strength and rigidity. The captive union nut protects the seats and "0" rings from damage. It features a fold forward cutting lever allowing easier connection, even with gloves on. The ease-on cutting valve provides smoother controlled starts. The forged solid brass head provides years of safe, dependable service, even under the most abusive conditions.

# **DETAILS**

**Capacity:** Cuts to 3"/76.2mm acetylene; 1"/25.4mm alternate fuels

**Duty:** Light

**Length:** 7½"/190.5mm **Weight:** 0.75 lbs./0.34 kg.

Mixer Type: Equal pressure
Where Used: HVAC, maintenance,

metal art, etc.



		TIP STYLES			
PART NO.	MODEL NO.	HEAD ANGLE	COMPATIBLE HANDLES	ACETYLENE / H <sub>2</sub>	ALTERNATE* FUEL
1300020	36-2	90°	50-9, 19-6, 19-6A	3690, 3690AC	3690-P

<sup>\*</sup>Propylene or propane-based fuels and natural gas.

HARRIS CUTTING
ATTACHMENTS HAVE THE
BEST FEATURES IN THE
INDUSTRY. ALL HARRIS
CUTTING ATTACHMENTS
HAVE THE SAME GREAT
FEATURES FOR SAFETY,
RELIABILITY AND LONG
LIFE. SUITABLE FOR
INDUSTRIAL USE.

# **OVERVIEW**

All Harris Cutting Attachments share these great features:

- Brazed triangular tube construction for safety and durability
- Solid forged brass heads for performance and long service life
- Flip-up oxygen cutting lever for convenience and ease of operation
- Captive union nut protects connections from damage
- Ease-on cutting valve for safety and cutting control

# TYPICAL APPLICATIONS

- Metal fabrication
- HVAC/R installation
- Plumbing applications

# **PRO INFO**

Orders: 1.800.733.4533

Visit www.harrisproductsgroup.com for complete details on our entire product line.



# PRO INFO

# DIFFERENTIATING BETWEEN BRAZING AND SOLDERING

ONE OF THE MAIN DIFFERENCES BETWEEN BRAZING AND SOLDERING IS WORKING TEMPERATURE.

SOLDERING TAKES PLACE BELOW 840° F AND USES TIN AS THE PRIMARY ALLOYING ELEMENT. BRAZE

ALLOYS ARE COPPER-BASED AND TEND TO MELT AT HIGHER TEMPERATURES — ABOVE 1190° F FOR COPPER


JOINING. BOTH SOLDERING AND BRAZING PROVIDE SEALS VIA CAPILLARY ACTIONS, WHERE THE MELTED

FILLER FLOWS INTO THE SPACE BETWEEN TUBE AND FITTING, KNOWN AS THE CAPILLARY SPACE, AND

ADHERES TO THE TUBE AND FITTING SURFACES. BRAZING DELIVERS GREATER FATIGUE RESISTANCE AND

DEVELOPED JOINT STRENGTH THAN SOLDERING.





# GAS REGULATION

FOR OVER 100 YEARS HARRIS HAS DESIGNED AND MANUFACTURED PRECISION-BUILT INDUSTRIAL REGULATORS WITH DURABLE, TIME TESTED MATERIALS. OUR INDUSTRIAL REGULATORS PUT IT ALL TOGETHER - PROVEN SAFETY FEATURES, QUALITY MANUFACTURING PROCESSES, CONSISTENCY IN PERFORMANCE AND THE BEST OVERALL VALUE.




# **GET CONNECTED**

Go to www.facebook.com/HarrisProductsGroup

# **OUICK SELECTION GUIDE**



















# **HISTORY**

Tradesmen today demand rugged, industrialgrade tools that can stand up to harsh work environments and are engineered to last. The time-proven technology of the Model 25 regulator has made it the workhorse of the Harris regulator offering. Fabricators everywhere depend on it to deliver consistent performance and reliability.

Harris is proud to introduce its newest regulator platform—Generation Next—the Model 25GX.


We've taken everything you've come to trust about the Model 25 performance and made it even better. Whether it's our silky smooth adjusting knob, our large easy-to-read gauges or our new 7-year warranty, we are delivering the next generation of regulation equipment now.

We've been designing the best equipment money can buy for over 100 years—and we are just getting started.

# HARRIS REGULATORS ARE MANUFACTURED TO MEET OR EXCEED ALL RELEVANT INDUSTRY STANDARDS AND GUIDELINES.

Orders: 1.800.733.4533

# ENCAPSULATED SEAT



1 Most regulators eventually fail due to seat contamination.
Harris regulators include a 10 micron filter to keep particulate materials from contaminating the valve seat.

- Regulators feature large scale gauges for easy readability (Model 25GX)
- Harris regulators are designed with fewer internal components which translates to fewer failures.
- Only the highest-quality industrial grade materials, such as brass, stainless steel, nickel and chrome are used in the construction of Harris regulators. We avoid the use of lower-cost plastic composites and other materials that will not hold up to every day industrial use.

# MODEL

# **ECONOMICAL GENERAL PURPOSE**

# **DESCRIPTION**

This single-stage regulator is designed to be compact and economical, but with features typically available in more expensive regulators. It is used where

weight, cost and size are factors.

#### **DETAILS**

Capacity: Light duty

C<sub>v</sub>: 0.08

Gauges: 50mm ABS plastic **Pressure Regulation:** 0.4 PSIG/100 PSIG Seat: One-piece encapsulated

seat design with internal filter and PTFE Teflon® seat

Certifications: UL® listed/CGA E-4

Featured In: Expert<sup>®</sup> series kits, air fuel equipment kits, Port-A-Torch®

Weight: 1.39 lbs. /0.63 kg.



PART NO.	MODEL NO.	GAS	MAX. INLET PSIG	DELIVERY PRESSURE RANGE PSIG	DELIVERY PRESSURE GAUGE PSIG	SUPPLY PRESSURE GAUGE PSIG	INLET CONNECTION	OUTLET CONNECTION
3000407	601-15-200A	Acet.	500	0-15	30	400	CGA 200 MC	A3/8" - 24 (LH)
3000295	601-15-200B	Acet.	500	0-15	30	400	CGA 200 MC	A 3/8" - 24 (LH)
3000409	601-50-510PB	Propane	500	0-50	60	400	CGA 510P LPG	B <sup>9</sup> / <sub>16</sub> " - 18 (LH)
3000408	601-15-520A	Acet.	500	0-15	30	400	CGA 520A	A 3/8" - 24 (LH)
3000411	601-15-520B	Acet.	500	0-15	30	400	CGA 520B	A 3/8" - 24 (LH)
3000412	601-80-540A	Oxygen	3000	0-80	100	400	CGA 540A	A 3/8" - 24 (RH)
3000296	601-80-540B	Oxygen	3000	0-80	100	400	CGA 540B	B <sup>9</sup> / <sub>16</sub> " - 18 (RH)
3002318	601-50-600A	LPG	500	0-50	60	400	CGA 600A	A 3/8" - 24 (LH)

# MODEL

# **HVAC PURGING**

# **DESCRIPTION**

This single-stage nitrogen purging regulator is designed for performance and economy, it is with features typically available in more expensive regulators. Specifically designed for HVAC and other nitrogen pressure testing and blanketing applications. Both the 25GX-250 and 25GX-500 feature a "T" bar for easier adjusting at high pressures.

# **DETAILS**

Capacity: Medium to heavy duty Gauges: 2.5" Steel dual scale

**Pressure Regulation:** 0.2 PSIG/100 PSIG

Seat: One-piece encapsulated seat design with internal filter and PTFE Teflon® seat

MODEL SHOWN: 25GX-500-580



PART NO.	MODEL NO.	GAS	MAX. INLET	DELIVERY PRESSURE RANGE	SUPPLY PRESSURE GAUGE

PART NO.	MODEL NO.	GAS	MAX. INLET PSIG	DELIVERY PRESSURE RANGE PSIG	SUPPLY PRESSURE GAUGE PSIG	INLET CONNECTION	OUTLET CONNECTION
3000616	25GX-250-580	Ar, He, N <sub>2</sub>	3000	0 - 250	4000	CGA 580	1/4" 45° Flare SAE
3000606	25GX-500-580	Ar, He, N <sub>2</sub>	3000	0 - 500	4000	CGA 580	1/4" 45° Flare SAE

Weight: 3.2 lbs./1.45 kg.

**Related Equipment:** Flowmeter P/N:5400855



# **HVAC PURGING REGULATOR**

# **DESCRIPTION**

The model 601 is designed for applications where weight and size are critical factors. Used for HVAC purging, pressure testing with nitrogen or other inert gases. Gauges feature rubber gauge guards for added protection in abusive conditions. Plastic knob for easy grip and precise adjustment. Maximum delivery pressure 400 or 800 PSIG.

#### **DETAILS**

**Capacity:** Light/Medium Duty **Gauges:** 50mm ABS plastic-psi/bar

**Pressure Regulation:** 

0.4 PSIG/100 PSIG

**Seat:** One-piece encapsulated seat design with internal filter and PTFE Teflon<sup>®</sup> Seat

Body: Brass

Outlet: 1/4" 45° Flare SAE Certifications: CGA E-4 Where Used: HVAC purging,

pressure testing

Weight: 1.39 lbs./ 0.63 kg.

Related Items: Rubber Gauge Guards P/N: CPR63332



PART #	MODEL #	GAS	MAX. INLET PSIG	DELIVERY PRESSURE RANGE PSIG	DELIVERY PRESSURE GAUGE PSIG	SUPPLY PRESSURE GAUGE PSIG	INLET CONNECTION	OUTLET CONNECTION
3000648	601-400-580	Ar, He, N2	3000	0-400	600	4500	CGA 580	1/4" 45° flare SAE
3000649	601-800-580	Ar, He, N2	3000	0-800	1450	4500	CGA 580	1/4" 45° flare SAE



# **NITROGEN FLOWMETER**

MODEL SHOWN:

31

# **DESCRIPTION**

Flow meter allows for a low controlled flow of nitrogen gas through the copper tube to prevent oxidation. Nitrogen purging prevents contamination.

\*NOTE: Flowmeter must be mounted vertically for accurate reading

# **DETAILS**

Capacity: Light duty Gauges: N/A Seat: N/A Body: Brass

.... ......

Where Used: Brazing and back purging

0 - 70

applications

 $N_2$ 

Weight: 0.986 lbs./ 0.45 kg.



1/4" - SAE FLARE

OUTLET CONNECTION

1/4" - SAE FLARE

WARF	RANIY					
PART #	MODEL #	GAS	FLOW CAPACITY SCFH	COMPENSATED PSIG	INLET CONNECTION	OL CO

Orders: 1.800.733.4533

50

100



5400855

31-2 N<sub>2</sub>

# PRO INFO

### **NITROGEN PURGE & BRAZING**

# MOST HVAC INSTALLATION INSTRUCTIONS REQUIRE FLOWING NITROGEN THROUGH THE COPPER TUBE DURING BRAZING. THIS IS AN IMPORTANT STEP IN PRODUCING A QUALITY HVAC SYSTEM.

Oxygen in the air combines with copper to form surface copper oxide. We see this on copper tube as a light to dark brown discoloration. You've probably seen ACR/medical gas copper tube supplied from the tube mill nitrogen charged and capped. This is designed to prevent this oxide formation inside the tube. Once the caps are removed and the tube is cut for installation, the nitrogen protection is lost.

At high brazing temperature a heavier black oxide forms (cupric oxide). On cooling this oxide flakes off to form "scale". While mostly cosmetic on the tube exterior, inside the tube the oxide flakes are carried by the refrigerant through the system. This contaminant can restrict flow through small orifices such as metering devices or or the pilot valve capillary tube in a reversing valve. This problem has long been an issue in brazing HVAC tube. It has become more important with the change from HCFC refrigerants like R-22 that use mineral oil to the new HFC refrigerants (410a) using POE oils. Due to their polar nature, POE oils have a solvent effect and can "scrub" the copper tube walls. Oxide from tube walls and loose scale can circulate through the system.

To prevent oxidation, flow dry nitrogen through the tube during brazing. Nitrogen is inert, (non- reactive), and will displace the oxygen to prevent scale formation. Nitrogen is typically introduced into the system through the Schrader valve (after removing the core), or other system opening. Connect a hose or tube from the nitrogen cylinder to one end of the pipe. The cylinder will be equipped with a regulator or flow control valve such as a Harris Model 801 HVAC purging regulator.

There is no universal requirement for the delivery pressure setting, but the goal is to use low volume/ pressure to displace the oxygen. A suggested starting point is 2 -3 CFH or 1.5 - 2 PSI. Some users will set pressure until they feel a slight flow at the exit point on the back of their hand. It's good practice to initiate flow before heating and continue to flow nitrogen until the part has cooled.

Avoid an excessive flow rate that builds pressure inside the tube. A high flow rate will tend to cool the tube reducing brazing heat efficiency. Excess nitrogen pressure can build up inside the tube and reduce braze alloy penetration. A small hole in a cap at the end of the line will allow the nitrogen to escape.

It's a good idea to experiment with flow rates by test brazing parts on the bench. Section the finished assemblies and inspect for a clean inner tube wall.

# **NITROGEN PURGE**



Without nitrogen purge

With nitrogen purge

# **PACKAGED** REPLACEMENTS GAUGES

Harris now offers a complete line of packaged replacement gauges. These gauges replace the previous gauges you purchased and are packaged in convenient point of purchase packaging. If you previously purchased our replacement gauges, please update your system to include our new part numbers.











4300749

4300751

1/8 BSPP STEM

MODEL SHOWN: 4300754

MODEL SHOWN: 4300755

**MODEL SHOWN:** 4300757

IF YOU PREVIOUSLY PURCHASED PART NUMBER	NOW PURCHASE PART NUMBER	DESCRIPTION	FITS HARRIS REGULATOR MODEL(S)	FITS HARRIS REGULATOR PART NUMBERS
9006257	4300749	601 Fuel Gas Delivery Gauge 0-30 PSI	601-15-200 A&B 601-15-520 A&B 601-50-510P	3000407 3000295 - 3000408
9006256	4300750	601 Fuel Gas Supply Gauge 0-400 PSI	601-15-200 A&B 601-15-520 A&B 601-50-510P	3000408 3000411 3000409
9006255	4300751	601 Oxygen Delivery Gauge 0-400 PSI	601-80-540 A&B	3000412
9006254	4300752	601 Oxygen Supply Gauge 0-4000 PSI	601-80-540 A&B	3000296
9006468	4300753	601 Nitrogen Supply Gauge 0-4600 PSI	601-400-580 601-800-580	3000648 3000649
9006469	4300754	601 Nitrogen Delivery Gauge 0-600 PSI	601-400-580	3000648
9006445	4300758	601 Nitrogen Delivery Gauge 0-800 PSI	601-800-580	3000649
9006130	4300755	25GX Nitrogen Delivery Gauge 0-400 PSI	25GX-250-580	3000616
9006131	4300756	25GX Nitrogen Delivery Gauge 0-1000 PSI	25GX-500-580	3000606
9006135	4300757	25GX Nitrogen Supply Gauge 0-4000 PSI	25GX-250-580 25GX-500-580	3000616 3000606

Orders: 1.800.733.4533

NOTE: 1/8 BSPP STEM REQUIRES GASKET P/N 9000643 STEM FOR GAS TIGHT SEAL



# SINGLE HOSE

SINGLE HOSE		
PART NO.	DESCRIPTION	FITTING
4300775	3/16 IN. X 12 ½ FEET "A TO A" CONNECTIONS ACETYLENE ONLY	A & A
4300777	3/16 IN. X 25 FEET "A TO A" CONNECTIONS ACETYLENE ONLY	A & A
4300774	3/16" X 12.5' ACETYLENE HOSE	B & B
4300779	3/16" X 25' ACETYLENE HOSE	B & B



# TWIN HOSE

TWIN HOSE		
PART NO.	DESCRIPTION	FITTING
4300556	3/16 IN. X 25 FEET "A TO A" CONNECTIONS OXYGEN AND ACETYLENE ONLY	B & B
4300557	3/16" X 20' TWIN HOSE	B & B
4300005	3/16" X 12' TWIN HOSE	A & B
4300155	3/16 IN. X 12 ½ FEET "A TO A" CONNECTIONS OXYGEN AND ACETYLENE ONLY	A & A
4300583	1/4" X 12' TWIN T-GRADE FOR ALL FUEL GASES	B & B
4300225	3/16" X 12' TWIN T-GRADE FOR ALL FUEL GASES	AXA



# **CHECK VALVES**

CHECK-VALVES				
PART NO.	DESCRIPTION	FITTING	PACK	FUEL/OXYGEN
4300389	REGULATOR TYPE - MODEL 88-6CVR (R&L)	В	PAIR	FUEL AND OXYGEN
4300390	TORCH TYPE - MODEL 88-6CVT (R&L)	В	PAIR	FUEL AND OXYGEN
4300835	TORCH TYPE - MODEL 88-6CVTA (R&L) "A"	Α	PAIR	FUEL AND OXYGEN



3/8" - 24 TORCH CV

# **CHECK VALVES**

FLASHBACK ARRESTORS		
PART NO.	DESCRIPTION	FITTING
4302202	REGULATOR TYPE - MODEL 88-5FBT (R&L)	В
4302205	TORCH TYPE - MODEL 88-5FBT (R&L)	A
4301651	REGULATOR TYPE - MODEL 88-5FBR (R&L)	В
4300414	HOSE TO MACHINE - IQC F-M	A





9/16" - 18 TORCH 88-5SFBT

# GAS TANKS STANDS

GAS & TANK STANDS	
PART NO.	DESCRIPTION
4300672	MAP-PRO <sup>®</sup> 14.1oz CYL/SOLD IN CASES OF 12
4300675	PROPANE 1 LB CYL/SOLD IN CASES OF 12
4300677	CARRYING STAND, B ACETYLENE TANK
4300678	CARRYING STAND, MC ACETYLENE TANK
8800337	CYLINDER 20CF OXYGEN
8800336	CYLINDER MC



MAP-PRO / PROPANE P/N: 4300642 / 4300675



**CARRYING STAND** P/N: 4300677



P/N: 4300678



CYLINDER P/N: 8800337

MODEL SHOWN: CYLINDER MC P/N: 8800336

#### TOTE

ACCESSORIES	
PART NO.	DESCRIPTION
8855083	DELUXE TOTE
8855032	PLASTIC PAT TOTE



**DELUXE TOTE** P/N: 8855083



MODEL SHOWN PLASTIC PAT TOTE P/N: 8855032

# ADDITIONAL ACCESSORIES

ACCESSORIES	
PART NO.	DESCRIPTION
4300679	FLAME BARRIER 12" X 12"
4300833	TIP CLEANER
4300418	FLINT, 26-L
4300834	SINGLE FLINT STRIKER WITH REPLACEABLE FLINT
LEAK8	LEAK DETECTOR
8808850	ADAPTOR,MC TO B CGA520
8808851	ADAPTOR,B TO MC CGA200
4705020	BM-C WRENCH (5)
KH231	WRENCH,#5 CHROME



MODEL SHOWN FLAME BARRIER



MODEL SHOWN ADAPTOR,MC TO B CGA520 P/N: 8808850

MODEL SHOWN:





P/N: 4300418





MODEL SHOWN: LEAK DETECTOR

# GAUGE GUARDS

- Sturdy steel, heavy-duty gauge guard that can withstand multiple impacts
- 100% carbon steel construction
- Laser cut and hand TIG welded fabrication not
- Easy gas identification with color coded exterior (green for oxygen and red for fuel)
- Powder coated surfaces that resist fading from exposure to sunlight and harsh environments
- Cork lined clamp band for contact with the regulator that will not damage regulator finish and dampens vibration that may cause guard to loosen
- Clear, unobstructed view of pressure readings with complete protection of the gauges
- Fits Harris Models 25GX, 425 and 45 regulators



# BRAZING AND SOLDERING TRAINING

North American Technician Excellence (NATE,) headquartered in Arlington, VA., was founded in 1997 and is the nation's largest non-profit certification organization for heating, ventilation, air conditioning and refrigeration technicians. NATE is the only technician certification organization governed, owned, operated, developed and supported by the HVACR industry.

### **OUTLINE FOR HVACR NATE RECOGNIZED PROGRAM**

# **CREDITS EARNED**

The course CEH indicates the approximate number of hours the course should last period.

# **2 CONTINUING EDUCATION HOURS (CEH)**

Field training course with lecture/discussion/demonstration NATE course number 5272-0004

# **3 CONTINUING EDUCATION HOURS (CEH)**

Field training course with lecture/discussion/demonstration NATE course number 5272-0002

# **4 CONTINUING EDUCATION HOURS (CEH)**

Field training course with lecture/discussion/demonstration and hands on participant brazing NATE course number 5272-0003

# 12 CONTINUING EDUCATION HOURS (CEH)

The Harris Products Group two day "Brazing Workshop" is given at Mason, Ohio headquarters. Lecture/discussion/demonstrations/hands on participant brazing NATE course number 5272-001

# **REQUIRED TOPICS IN ALL SESSIONS:**

- Brazing and Soldering Basics capillary action, wetting
- Brazing and Soldering Preparation cutting, cleaning, reaming, (copper tube)
- Brazing and Soldering Equipment oxy/acetylene & air-fuel, operation and safety
- Importance of purging with nitrogen during brazing
- Brazing filler metals phosphorus copper alloys properties and applications, (copper and copper to brass)
- Brazing filler metals high silver alloys properties and applications, (copper, steel, brass, bronze, stainless steel)
- Solder filler metals properties and applications
- Aluminum solder and brazing products
- Fluxes for soldering and brazing types, purpose, application, and post-braze/solder cleaning
- Base metals properties and filler metal selection
- Heating technique and filler metal application

All attendees must sign a NATE Official Recognized Provider Attendance Record.

Harris will provide a certificate of completion to each person.

This course applies to the following NATE course outlines:

# **INSTALLER**

ACIN Air Conditioning – Air to Air
HPIN Heating – Reverse Cycle Air to Air
HGIN Heating Hydronics – Gas
RLIN Light Commercial Refrigeration
RCIN Commercial Refrigeration

NATE is a registered trademark of the North American Technician Excellence, Inc.

# **SERVICE**

ACSV Air Conditioning – Air to Air HPSV Heating – Reverse Cycle Air to Air RLSV Light Commercial Refrigeration RCSV Commercial Refrigeration



# **MERCHANDISING POINT OF PURCHASE**

# **DISPLAY SETS**

- ▶ "STRIKE ZONE" APPROACH TO MERCHANDISING
- **▶ INCREASED MERCHANDISING POWER**
- ► MULTIPLE PLAN-O-GRAMS TO FIT ANY STORE SIZE
- ► EVERYTHING A CUSTOMER NEEDS FOR CUTTING, WELDING, BRAZING AND SOLDERING
- **▶** HEADER CARDS FOR EASY PRODUCT SELECTION





# **PACKAGING**

# **EQUIPMENT AND ALLOYS**

- **▶ HIGH GRAPHIC PACKAGING**
- ► TRILINGUAL (ENGLISH, SPANISH, FRENCH)
- **▶** UTILIZES SYMBOLS FOR EASY IDENTIFICATION



TURN TO THE PROS - TURN TO HARRIS.

For more information contact Customer Service 1-800-733.4533.

www.harrisproductsgroup.com

\*Victor® is registered trademark owned by ESAB, INC





The Harris Products Group A Lincoln Electric Company 4501 Quality Place - Mason, OH 45040 Customer Service: 1.800.733.4043 +1.513.754.2000 Fax: 513.754.8778