

Extra-Wide Flood

Project Information

Job Name

Fixture Type Extra-Wide LED Flood Light

Catalog Number PFL2GXW20L

Approved by

PFL2GXW20L Extra-Wide LED Flood Light

	PFL2GXW20L3K	PFL2GXW20L4K	PFL2GXW20L	PFL2GXW20L5K
Lumens:	20540	20540	20540	21750
Watts:	142.36	142.36	142.36	141.72
Lumens/Watt:	144.28	144.28	144.28	153.47
CRI:	70	70	70	70
CCT:	3000	4000	4500	5000
DLC Prod ID:	PJDFFSCH	PQ27J8OP	P8Y4OK29	PM79G31X

FACTURED >

IP65 RATE

Construction:

Designed for commercial and industrial applications, providing cooler operating temperatures, brighter light and longer LED life. Apertures for field or factory installed photocontrol. Separate driver compartment for cooler operation and longer driver life. Removable back panel offers easy access to the driver compartment. Available with heavy duty trunnion or slipfitter.

Extra Wide Distribution Pattern:

Designed to provide maximum light spread for short set backs when lighting signs and washing walls.

Thermal Management:

Atlas Extra-Wide Flood Lights are designed as a complete system to optimize LED life and light output. The Patent Pending thermal stacking heat removal technology extracts heat from within the housing moving it away from LEDs and components. The lower temperatures result in long LED life (200,000+ hrs¹) and component life and also allows for higher light output.

Listings:

Luminaire is certified to UL/cUL Standards for Wet Locations DesignLights Consortium Premium qualified luminaire, eligible for rebates from DLC member utilities. IP65 Rated

AC Input:

120/208/240/277 V

Driver:

Constant current, Class 2, 120-277 VAC, 50-60 Hz High Efficiency – min. 88% Off-State Power: 0 Watts 0-10 V Dimming

LEDs:

3000K, 4000K, 4500K, 5000K CCT Epoxy Guard™ protective conformal coated boards

Atlas LEDs provide higher lumen output, greater energy efficiency and more reliable fixture performance.

Reduced Glare:

Positioning of the LED modules within the housing result in light directed to desired locations and reduces offensive light.

Testing:

Atlas LED luminaires have been tested by an independent laboratory in accordance with IESNA LM-79 & LM-80.

Warranty:

Five-year limited warranty

Options:

Photo Control - For factory installed 120V button photo control add suffix PC to part number. 480 Volt - For 480V add suffix 4 to part number. ¹LED Life Span Based Upon LM-80 Test Results Contact an Atlas Representative for more information.

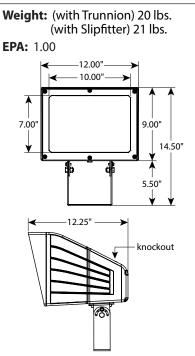
ATLAS LIGHTING PRODUCTS, INC.

PO BOX 2348 | BURLINGTON, NC 27216 800-849-8485 | FAX: 1-855-847-2794 | www.atlasled.com *The majority of Atlas Lighting Products are assembled in USA facilities by an American Workforce utilizing both Domestic and Foreign components. Meets Buy American requirements within the ARRA.



Optional Factory Installed Slipfitter PFL2GXW20LS

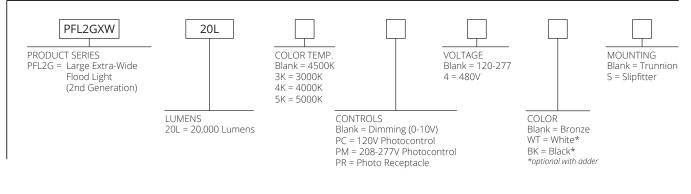
DIMENSIONS:



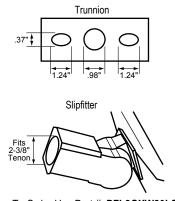


PFL2GXW20L Extra-Wide LED Flood Light

ORDERING FORMAT



MOUNTING DETAIL



To Order Use Part #: PFL2GXW20LS