



# KT-LED25.5T5H0-48GC-850-S

T5 LED LAMP

#### DESCRIPTION

25.5W T5 LED | 5000K | >80 CRI | High Efficiency | Ballast Compatible














# **PRODUCT FEATURES**

- Compatible with Most Program Start Electronic T5HO Ballasts, 110+ Lumens per Watt (Bare Lamp Efficacy) Contact Keystone for Ballast Compatibility List
- Direct Replacement for the Following Fluorescent Lamps: F54T5/ Improved Lamp Durability with Shatterproof Coated Glass, designed
- UL Listed, Listed on the DLC QPL
- 50,000+ Hour Lifetime
- Environmentally Friendly: No Mercury Used
- Instant Startup
- Operating Temperature: -20°C/-4°F to 45°C/113°F











- Suitable for Dry and Damp Locations
- to pass drop tests of 6' on hard surface
- ETL Sanitation Listed NSF/ANSI Standard 2 Food Equipment, Splash Zone (Not for Direct Food Zone without additional fixture considerations)
- Not rated for use in fully enclosed fixtures. Contact Keystone for T5 LED replacement options for enclosed fixture applications

### **OPERATING SPECIFICATIONS**

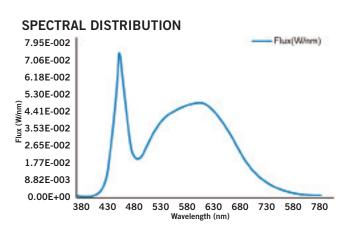
### **ELECTRICAL AND PERFORMANCE CHARACTERISTICS**

Input Voltage	CRI	Bare Lamp Wattage	System Wattage*	Initial Lumens*	Nominal Bare Lamp Efficacy	Nominal System Efficacy	Power Factor	Max. THD
Ballast Dependent	>80	25.5W	28.5W	3300 lm	129 lm/W	116 lm/W	>0.9	20%

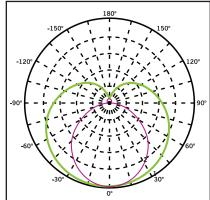
<sup>\*</sup> Nominal values. Actual values may vary depending on electronic ballast used.

### RATED LIFE





### POLAR CANDELA DISTRIBUTION



Located at Horizontal Angle = 0, Vertical Angle 0

- 1. Violet Vertical Plane through Horizontal Angles (90-270)
- 2. Green Vertical Plane through Horizontal Angles (0-180)

Beam Angle: 240°

Visible Light Area: 325°





# KT-LED25.5T5HO-48GC-850-S


T5 LED LAMP

### **WIRING**

Plug and Play: Simply replace the existing fluorescent lamp with Keystone Smart Drive LED lamp. No changes to the existing fluorescent ballast wiring needed. For ballast compatibility questions, please contact Keystone.

### PHYSICAL CHARACTERISTICS

### LAMP DIMENSIONS



42.00" B (Body Length) 45.20" 0.69"

**NOMINAL LENGTH: 4'** BASE TYPE: G5 (Miniature Bi-Pin)

## ORDERING INFORMATION

ORDER CODE	PACKAGING STYLE	PACK QTY.	ITEM STATUS
KT-LED25.5T5HO-48GC-850-S-CP	Carton Pack (Egg Crate Packaging)	25	Quick Ship

# **CATALOG NUMBER BREAKDOWN**

KT-LED25.5T5HO-48GC-850-S-CP

- 1 Keystone Technologies
- 2 LED Lamp
- 3 Max. Output Wattage
- 4 Lamp Type
- 5 Nominal Length
- **6** Shatterproof Coated Glass
- **7** 800 Series
- 8 Color Temp.
- 9 Smart Drive Series
- 10 Packaging Style