

PROJECT NAME:	_CATALOG NUMBER:
NOTES:	FIXTURE SCHEDULE:

Page: 1 of 5

## LED SMALL FLOOD

### FLS SERIES, GENERATION 2







15W (Narrow)



20W (Wide)



20W (Narrow)



40W (Wide)



40W (Narrow)



50W (Wide)



See page 3 for dimensions

#### PRODUCT DESCRIPTION:

The LED Small Floods are efficient, energy-saving replacements for metal halide and quartz halogen fixtures. Each luminaire features an integral listed driver, potted within a separate compartment to ensure cool operation and longer lifetime. The 15-, 20-, 40-, and 50-watt luminaires can mount at a broad range of angles with a yoke style arm and a 1/2" NPT threaded nipple.

#### **FEATURES:**

- Replaces 100 watt quartz halogen through 250 watt metal halide lamps
- Greater than 250,000 hours L70 lifetime, TM-21 calculated method @ 40°C
- · Sealed fixture is dirt and bug free
- 5 year warranty

### **CONTROLS:**

**120-277VAC Photocontrol:** Voltage-specific photocontrols power the fixture when light levels reach 20 lux or below, and turn it off at 30 lux or higher. Option is available only with 40W and 50W models. Cap included if PC functionality is not required.

#### **MOUNTING:**

All models come standard with a yoke and a  $1\!\!/\!\!2$  " NPT strain relief fitting for easy installation



1/2" threaded nipple allows for easy installation to weather proof boxes or landscape mounting posts.

MODEL SELECTION (Full list of order codes on pg. 2)  Typical order example: FLS20U50B							
FLS		U		В			/G2
FAMILY	NOMINAL POWER, EQUIVALENCY	VOLTAGE	ССТ	FINISH	DISTRIBUTION	CONTROLS	GENERATION
Flood 20	5= 15W, 150W Quartz/35W Metal Halide equivalent  0= 20W, 250W Quartz/50W Metal Halide equivalent  0= 40W, 300W+ Quartz/150W Metal Halide equivalent  0= 50W, 500W Quartz/175W Metal Halide equivalent	<b>U=</b> 120-277V	<b>40=</b> 4000K <b>50=</b> 5000K	B= Bronze, std  Contact Maxlite for additional finishes	(OMIT)= Wide N= Narrow	(OMIT)= None  *P1= 120-277V Photocell	/ <b>G2=</b> Gen 2

\*120-277V button photocell standard and available only on 40W and 50W models. Removable cap included



# **LED SMALL FLOOD** FLS SERIES, GENERATION 2

Page: 2 of 5

## **ACCESSORIES:**

	ACCESSORIES							
ORDER CODE	MODEL NUMBER	DESCRIPTION	ACCESSORIES IMAGE					
101679	TR2.37BZ	Tennon Reducer, 2-3/8" to 1/2", Bronze						
101216	FLS-15SHIELD/G2	VANDAL SHIELD FOR 15W SMALL FLOOD						
101217	FLS-20SHIELD/G2	VANDAL SHIELD FOR 20W SMALL FLOOD						
101221	FLS-40SHIELD/G2	VANDAL SHIELD FOR 40W SMALL FLOOD						
101222	FLS-50SHIELD/G2	VANDAL SHIELD FOR 50W SMALL FLOOD						
101212	FLS-15VISOR/G2	VISOR FOR 15W SMALL FLOOD						
101213	FLS-20VISOR/G2	VISOR FOR 20W SMALL FLOOD						
101214	FLS-40VISOR/G2	VISOR FOR 40W SMALL FLOOD						
101215	FLS-50VISOR/G2	VISOR FOR 50W SMALL FLOOD						



## **LED SMALL FLOOD** FLS SERIES, GENERATION 2

Page: 3 of 5

SPECIFICATIONS:		15W WIDE	20W WIDE	40W WIDE	50W WIDE	15W NARROW	20W NARROW	40W NARROW	50W NARROW
ITEM	SPECIFICATION	DETAILS							
	Input Power (W)	15	20	40	50	15	20	40	50
	Lumens Delivered, 4000K (lm)	1475	2180	4460	5750	1555	2315	4715	5880
	Efficacy (Im/W)	Up to 124 lm/ W  >250,000 hours @ 40°C*  ≥70  4000K, 5000K  Proprietary binning for uniform color  <15%							
	Lumen Maintenance (L70 hours)								
	Color Rendering Index (CRI)								
	CCT								
	Color Consistency								
	THD								
ELECTRICAL	Power Factor	0.90							
ELECTRICAL	Input Voltage (V)	100-277V, 50/60Hz							
	Housing	Die-cast aluminum							
PHYSICAL	Lens	Tempered Glass							
	Mounting	Yoke with 1/2" threaded fitting							
	Qualification	cULus, DLC Premium							
QUALIFICATION	Environment	Outdoor, wet locations							
	Warranty	5 Year							

<sup>\*</sup>Narrow beam options are special order. Please consult a MaxLite representative for lead times and quantities.

### **ORDERING:**

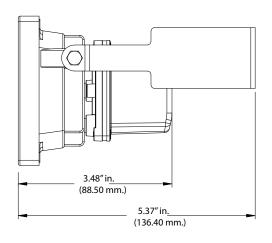
ORDER CODE	MODEL	DISTRIBUTION	NOMINAL POWER (WATTS)	FINISH	сст
100566	FLS15U40B/G2	WIDE	15W	BRONZE	
101182	FLS15U40BN/G2	NARROW	15W	BRONZE	
100567	FLS20U40B/G2	WIDE	20W	BRONZE	
101186	FLS20U40BN/G2	NARROW	20W	BRONZE	
100568	FLS40U40B/G2	WIDE	40W	BRONZE	40001/
100776	FLS40U40BP1/G2	WIDE	40W	BRONZE	4000K
101191	FLS40U40BNP1/G2	NARROW	40W	BRONZE	
100569	FLS50U40B/G2	WIDE	50W	BRONZE	
100777	FLS50U40BP1/G2	WIDE	50W	BRONZE	
101198	FLS50U40BNP1/G2	NARROW	50W	BRONZE	
14098953	FLS15U50B/G2	WIDE	15W	BRONZE	
101205	FLS15U50BN/G2	NARROW	15W	BRONZE	
14098954	FLS20U50B/G2	WIDE	20W	BRONZE	
101206	FLS20U50BN/G2	NARROW	20W	BRONZE	
14098955	FLS40U50B/G2	WIDE	40W	BRONZE	5000K
14098959	FLS40U50BP1/G2	WIDE	40W	BRONZE	
101207	FLS40U50BNP1/G2	NARROW	40W	BRONZE	
14098960	FLS50U50BP1/G2	WIDE	50W	BRONZE	
101208	FLS50U50BNP1/G2	NARROW	50W	BRONZE	

<sup>\*</sup>Lumen Maintenance Based on Calculated Method



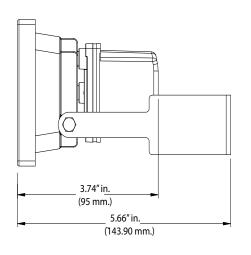
Page: 4 of 5

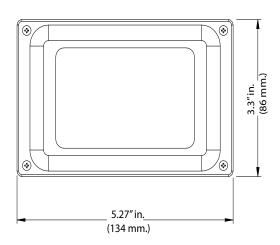
### **DIMENSIONS:**



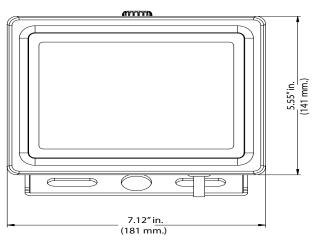
3.38" in. (86 mm.) **(** 4.48" in. (114 mm.)

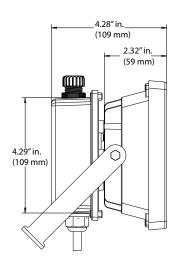
15W





20W



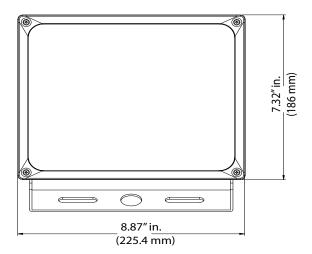


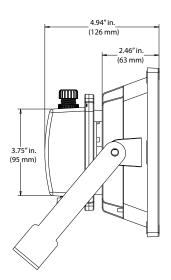
40W



# **LED SMALL FLOOD** FLS SERIES, GENERATION 2

Page: 5 of 5





50W