

MARSHAL Decorative LED Twin Head Motion Sensor

Attractive security floodlight set. Powerful LED system saves energy and maintenance over traditional lighting sources.

- 2 adjustable heads and 1 adjustable motion sensor
- Replaces twin 150w incandescent lamps

- 180 degree coverage
- 120V/60Hz LED
- Dark Bronze or white finish
- Die-cast aluminum decorative heads
- 120V operation
- Listed to UL1598 for use in wet locations



tradeSELECT°

STOCK

ORDERING INFORMATION

Catalog Number	Mount	Color	Beam Pattern	Wattage	Voltage	CCT/CRI	Lumens	LPW	Weight lbs. (kg)
ML-2L3K-1-DB	Ceiling/Wall	Dark Bronze	Wide (6x6)	26.6w	120	3000K/83	2104	79	2.2 (1)
ML-2L3K-1-WH	Centing/ watt	White							

PERFORMANCE INFORMATION

Series Number		Equivalency		Energy	Delivered	System	Lumens	Beam	CCT/CRI	Voltage
	Series Number	INCANDESCENT CF		Savings	Lumens	Watts	Per Watt	Pattern	CCI/CRI	vottage
	ML-2L3K-1-DB	150W	2x42W	82%	2104	26.6w	79	Wide (6x6)	3000K/83	120

Motion Sensor Only



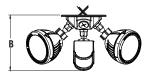
STOCK.

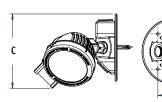
ORDERING INFORMATION

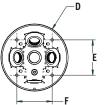
Catalog Number	Mount	Color	Description				
MS-DB	1/2" threaded	Dark Bronze	180° coverage motion sensor only				
MS-WH	1/2" threaded	White	180° coverage motion sensor only				

DIMENSIONS









Α	В	С	D	E	F	Weight
12.75"	6.5"	5.00"	4.81"	2.52"	2.52"	2.2 lbs.
323 mm	165 mm	127 mm	122 mm	64 mm	64 mm	1 kg

