SUBMITTAL SHEET

Hollo Flow Controls

Pressure Reducing Valve





Job Name:	
Job Location:	
Engineer:	
Contractor:	
Tag:	
PO#:	
Rep:	
Wholesale Dist.:	

DESCRIPTION

The Apollo® lead free* Pressure Reducing Valve Model PRE (36ELF Series) is designed to conserve water and protect water distribution systems by automatically reducing elevated supply pressures. The dezincification resistant bronze body, stainless steel adjusting screw and dielectric polymer cage provide maximum corrosion resistance. Designed for easy in-line servicing with simple cartridge removal.

FEATURES

- **Balanced Piston Design**
- SS Adjusting Screw & Nut
- Sealed Cage for Vault Installations
- Built-in Thermal Expansion Bypass
- Large Area Integral Stainless Steel Strainer
- Modular Seat Disc and Strainer Cartridge
- **Control Pressure Ranges:** 15-75 psi and 75-150 psi
- Factory Tested and Preset at 60 psi
- High Flow / High Efficiency Design
- NPT, Solder, PEX, CPVC, **Push & Press Connections**
- Single, Double & Less Union Configurations Available
- 100% Manufactured in USA ARRA Compliant

PERFORMANCE RATING

- Maximum Supply Pressure: 400 psig
- Push & Press Max Supply Pressure: 200 psig
- Working Temperature Range: 33°F 180°F

APPROVALS

- NSF/ANSI 372 Lead Free
- NSF/ANSI 61 Water Quality
- **ASSE 1003**
- IAPMO/UPC
- **CSA B356**

OPTIONS

DIMENSIONS (IN)



- (-B) Bronze Cap New! (36E) - w/ Standard Materials for Non-Potable Applications
- Direct Press Connections, See Submittal SS1286
- Direct Push Connections, See Submittal SS1284

WEIGHTS (I B)

STANDARD MATERIALS LIST

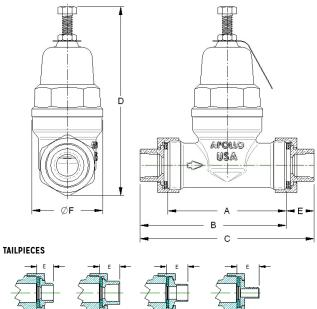
BODY	LE Drawer LINC 0007C
	LF Bronze, UNS 89836
UNION NUT	Brass, ASTM B16
TAILPIECE	LF Brass, UNS C27451
SCREEN	Stainless Steel
CAP	Noryl™
DIAPHRAGM	NSF Grade EPDM
SEAT DISC	NSF Grade EPDM
ADJUSTING SCREW/NUT	Stainless Steel
SPRING	Stainless Steel, ASTM A228
O-RINGS	NSF Grade EPDM

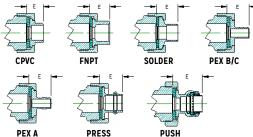
DIMENSIONS

CONNECTION	SIZE (IN.)	DIMENSIONS (IN.)						WEIGHTS (LB.)	
CONNECTION		A	В	С	D	E	F	SINGLE	DOUBLE UNION
Thread - FNPT		3.625	4.58	5.53	6	0.95	2.75	2.4	2.75
Solder		3.625	4.56	5.49	6	0.93	2.75	2.4	2.75
CPVC		3.625	4.33	5.03	6	0.70	2.75	2.4	2.75
PEX A	1	3.625	4.83	6.03	6	1.20	2.75	2.7	3.01
PEX B/C	1/2	3.625	4.65	5.67	6	1.02	2.75	2.7	2.99
Push	1	3.625	4.86	6.09	6	1.23	2.75	2.9	3.02
Push*	1	3.625	5.10	6.57	6	1.47	2.75	2.8	2.92
Press]	3.625	4.62	5.61	6	0.99	2.75	2.9	3.02
Press*]	3.625	4.97	6.31	6	1.34	2.75	2.4	2.75
Thread - FNPT		3.625	4.56	5.49	6	0.93	2.75	2.4	2.75
Solder]	3.625	4.56	5.49	6	0.93	2.75	2.4	2.75
CPVC]	3.625	4.55	5.47	6	0.92	2.75	2.4	2.75
PEX A]	3.625	4.83	6.03	6	1.20	2.75	2.7	3.02
PEX B/C	3/4	3.625	4.88	6.13	6	1.25	2.75	2.7	2.98
Push]	3.625	5.41	7.19	6	1.78	2.75	2.9	3.02
Push*		3.625	5.23	6.83	6	1.60	2.75	2.8	3.23
Press		3.625	4.77	5.91	6	1.14	2.75	2.9	3.02
Press*]	3.625	5.13	6.63	6	1.50	2.75	2.4	2.75
Thread - FNPT		3.625	4.69	5.75	6	1.06	3.38	2.4	2.86
Solder]	3.625	4.69	5.75	6	1.06	3.38	2.4	2.86
CPVC]	3.625	4.79	5.95	6	1.16	3.38	2.4	2.86
PEX A	1	3.625	4.80	5.97	6	1.17	3.38	3.2	3.65
PEX B/C		3.625	5.18	6.73	6	1.55	3.38	3.1	3.56
Push		3.625	5.59	7.55	6	1.96	3.38	3.2	3.65
Push*		3.625	5.54	7.45	6	1.91	3.38	3.3	3.91
Press		3.625	4.81	5.99	6	1.18	3.38	3.2	3.65
Press*]	3.625	5.25	6.87	6	1.62	3.38	2.4	2.86

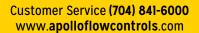
*Direct Connect

PEX A (ASTM F1960) - Cold Expansion PEX | PEX B/C (ASTM F1807) - Crimp Style PEX





*LEAD FREE: The wetted surfaces of this product shall contain no more than 0.25% lead by weighted average. Complies with Federal Public Law III-380. ANSI 3rd party approved and listed.



This specification is provided for reference only. Conbraco Industries Inc. reserves the right to change any portion of this specification without notice and without incurring obligation to make such changes to Conbraco products previously or subsequently sold. Please visit apolloflowcontrols.com for the most current information.



36ELF Series

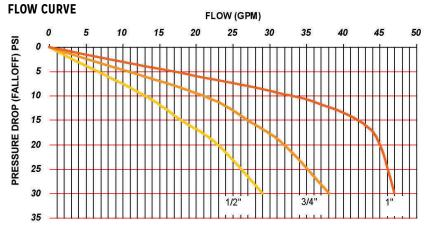
Pressure Reducing Valve

SUBMITTAL SHEET

"Apollo" Flow Controls

LEAD FREE

		PRESSURE DIFFERENTIAL (PSI)				
PIPE SIZE	*FALLOFF (PSI)	25	50	75		
		WATE	WATER CAPACITY (GPM)			
1/2"	10	10	13	16		
	15	13	18	22		
	20	17	23	29		
	30	22	29	36		
3/4"	10	16	21	26		
	15	20	27	32		
	20	24	32	40		
	30	29	38	48		
1"	10	25	33	41		
	15	30	42	52		
	20	34	45	56		
	30	35	47	59		



^{*}Falloff is the difference between the PRV's set pressure and the flowing pressure at any given demand

Pressure Differential is the difference between the inlet supply pressure and the adjusted outlet pressure.

Pressure Falloff is the reduction in downstream pressure from the static (set) pressure as the flow increases through the valve.

PART NUMBER MATRIX

36ELF 36E	1	X	Х	Х	X	Х
SERIES	STYLE	UNION	SIZE	PRESSURE RANGE	CONNECTION	OPTION
36ELF (LEAD FREE)		0 - NO UNION FNPT	3 - 1/2"	01 - 15 - 75 PSIG RANGE	T - FNPT THREAD	B - BRONZE CAP
36E		1 - SINGLE UNION	4 - 3/4"	03 - 75-150 PSIG RANGE	S - SOLDER	
		2 - DOUBLE UNION	5 - 1"		C - CPVC	
					X - PEXB/C	
					P - PUSH	
					PR - PRESS	
					X2 - PEX A	

PEX A (ASTM F1960) - Cold Expansion PEX PEX B/C (ASTM F1807) - Crimp Style PEX

