1-ABS Series





Applications

 Utilizing a sealed, submersible pump with sump-type pick-up, the 1-ABS offers low on and off levels and is ideal for in-pan placement for condensate removal. An integrated, unique float switch design assures reliability and security while providing easy access to the float for servicing.

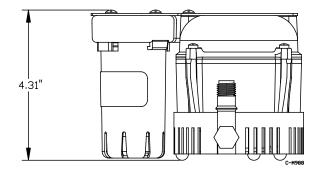
Features

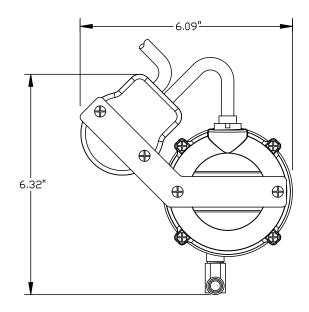
- Permanently lubricated motor bearings require no maintenance during life of pump
- Oil-filled to maximize heat dissipation
- Epoxy-coated cast aluminum pump housing
- Automatic on-off operation
- Easy to remove float housing for servicing
- Includes removable inlet filter screen
- Includes 90° ¼" MNPT adapter (suitable for ½" I.D. vinyl tubing)
- Low on and off level turns on at 1-3/4" and off at 1-1/4" will operate in most standard condensate drain pans
- Includes 9 ft power cord with molded plug (115 V versions)
- Item 550522 includes tank

Construction

Motor: 1/150 hp Discharge: 1/4" MNPT Housing: Epoxy-coated cast aluminum Cover: Epoxy-coated cast aluminum Volute: Nylon Impeller: Nylon Shaft Seal: Nitrile Screen: Polyethylene Switch Bracket: Stainless steel Switch: ABS

Dimensional Outlines



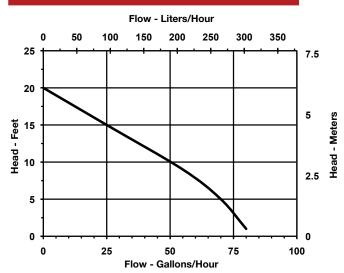


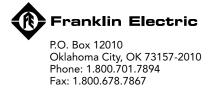
Spec	ificatio													
ltem No.	Model No.	Discharge	HP	Volts	Hertz	Amps	Watts	Performance (GPH @ Head)			Shut Off	DCI	Power	Weight
								1'	3'	5'	Shut On	PSI	Cord	Weight
550521	1-ABS	1/4"	1/150	115	60	1.1	70	205	180	145	10'	4.3	9'	4.11
550532	1-ABS	1/4"	1/150	230	50/60	0.6/0.5	70	205	180	145	10'	4.3	11'	4.31
550522	1-ABS with tank	1/4"	1/150	115	60	1.1	70	205	180	145	10'	4.3	9'	4.35

Replacement Parts

Item	Part Number					
Volute	116375					
Impeller	116437					
Seal Ring	928007					
Screen	101376					
Tank	150102 (for 550552 only)					
Float Replacement	950060					
Float Screen	950284					

Performance





www.LittleGiantPump.com