JUNO°

Project:	
Fixture Type:	
Location:	
Contact/Phone:	

4" MINIATURE UNIVERSAL TC REMODEL HOUSING

INCANDESCENT LAMPS

TC1R

PRODUCT DESCRIPTION

TC Housing for remodel application where back side of ceiling is not accessible • Installs through an opening in the ceiling from below • Secured in place by factory installed remodel springs • Design for use in non-insulated areas • If installed where insulation is present, the insulation must be pulled back 3" from all sides of the TC housing.

PRODUCT SPECIFICATIONS

Lamp Lamp ratings based on trim selected – see reverse.

Socket Detachable medium base porcelain with nickel-plated copper screw shell.

Trims Trim selection shown on reverse.

Labels U.L. listed for through-branch wiring, damp locations and IP • Product thermally protected against improper use of lamps or insulation • Union made • UL Listed/CSA certified • Trim No. 11, 12, 4101, 4102 and 4181 are wet location approved for covered ceiling applications • Trims 14, 17 are wet location approved for covered ceiling applications, when used with outdoor rated lamps.

Testing All reports are based on published industry procedures; field performance may differ from laboratory performance.

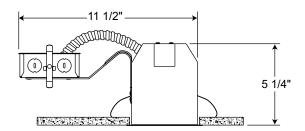
Product specifications subject to change without notice.

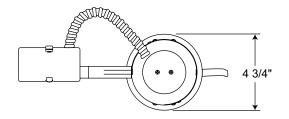
INSTALLATION

Junction Box Pre-wired junction box, UL listed/CSA certified for through-branch wiring maximum 4 No. 12 AWG 90° C branch circuit conductors (2 in, 2 out) ● Junction box provided with removable access plate, (5) ½″ knockouts, (4) Non-metallic sheathed cable connectors and ground wire ● Knockouts equipped with pryout slots.

Housing TC housing, 22-gauge galvanized steel • Remodel springs accommodate up to a 1¹/s" ceiling thickness.

DIMENSIONS





4 3/8" CEILING CUTOUT

ACCESSORIES

Catalog No.	Description
GU10-WHIP	GU10 Socket Whip
SMPLT-4	4" Housing Locator

To order, specify catalog number

PRODUCT CODES

Catalog Number	Input Voltage	Lamp Rating (max.)
TC1R	120V	R14/R16/R20/PAR16/PAR20 (See reverse for max. trim rating)



4" MINIATURE UNIVERSAL TC REMODEL HOUSING

INCANDESCENT LAMPS

TC1R


ROUND TRIMS/LAMPS

<u> </u>	COITE IKIN	IS/ LAIMF S		1				
	Cat. No.	Description	Max. Lamp Rating		Cat. No.	Description	Max. Lamp Rating	
	13-WH	2" Pinhole with Integral Shield	50W PAR20/R20		16-WH	Scoop Wall Wash with higher inner shield	25W R14/40W R16 intermediate screw base	
	14B-WH ◆◆ 14B-SC ◆◆ 14B-ABZ ◆◆ 14B-BL ◆◆ 14W-WH ◆◆	Black Baffle Black Baffle Black Baffle Black Baffle White Baffle	50W PAR20/R20		446-WH	Scoop Adjustable	50W MR16, PAR16, ES16 GU10 (Requires GU10-WHIP)	
	17C-WH ◆◆ 17G-WH ◆◆ 17B-WH ◆◆	Cone - Clear Alzak® Cone - Gold Alzak® Cone - Black Alzak®	50W PAR20/R20		4101-WH ◆ 4101-SC ◆ 4101-ABZ ◆	Beveled Dome Shower Beveled Dome Shower Beveled Dome Shower	50W PAR/R20	
	17PT-SC ◆◆ 17W-WH ◆◆ 17HZ-WH ◆◆ 17WHZ-WH ◆◆				4102-WH ◆ 4102-SC ◆ 4102-ABZ ◆	Beveled Shower Beveled Shower Beveled Shower	50W PAR/R20	
	17WHZ-ABZ ◆• 10-WH 10-BL	Cone - Wheat Haze Push-In Flush Gimbal Ring Push-In Flush Gimbal Ring	50W PAR20/ 75W ES20 GU10		4103FROST-WH 4103FROST-SC	Beveled Cylinder Beveled Cylinder	50W PAR/R20	
	10-SC 10-ABZ	Push-In Flush Gimbal Ring Push-In Flush Gimbal Ring	(Requires GU10-WHIP)		4104HZ-SC 4104WHZ-ABZ	Beveled Cone Beveled Cone	50W PAR/R20	
	18-WH 18-SC	Mini Eyeball Mini Eyeball	60W PAR16		4150MESH-SC	Cylinder	50W PAR/R20	
	19-WH	Mini Eyeball	25W R14/40W R16 intermediate screw base	1 0	4180FROST	Solid Glass Collar (torsion spring attachment)	50W PAR/R20	
	440-WH 440-BL 440-SC 440-ABZ	Flush Gimbal Ring Flush Gimbal Ring Flush Gimbal Ring Flush Gimbal Ring (New tighter gap, uses 2" optical media)	50W MR16, PAR16, ES16 GU10 (Requires GU10-WHIP)		4181CLEAR ◆	All Glass Shower (torsion spring attachment)	50W PAR/R20	
	445-WH	Slot Aperture Downlight or Adjustable	50W MR16, PAR16,	SQUAR	SQUARE TRIMS/LAMPS			
			ES16 GU10 (Requires GU10-WHIP)		Cat. No.	Description	Max. Lamp Rating	
	448-WH	Eyeball with Black Baffle	50W MR16, PAR16,		17SQ-HZ-WH ◆◆	Square Downlight - Haze Reflector	50W PAR20, 30W R20	
	448-SC	Eyeball with Black Baffle	ES16 GU10 (Requires GU10-WHIP)		17SQ-W-WH ♦♦	Square Downlight - White Reflector		
	11-WH ◆	Drop Opal	50W PAR20/R20		17SQ-B-WH ♦♦ 17SQ-WHZ-WH ♦♦	Square Downlight - Black Alzak Reflector Square Downlight -		
	12W-WH ♦ 12W-SC ♦ 12W-ABZ ♦	Shower Trim, frosted perimeter lens Shower Trim, frosted perimeter lens Shower Trim, frosted perimeter lens	50W PAR20/R20		7 13SQ-WH	Wheat Haze Reflector Square Pinhole	50W PAR20, 50W R20	

Trim Size: 5" O.D.

Trim Finish: ABZ - Classic Aged Bronze, BL - Black, GP - Graphite, PW - Plastic White (Polycarbonate material shower trim), SC - Satin Chrome, SL - Silver, WH - White. Alzak is a registered trademark of Alcoa Corp. Note: In Canada when insulation is present, Type IC fixtures must be used.

- ◆ UL Listed for use in wet location.
- ◆◆ UL Listed for use in wet location with outdoor rated lamp.



Square Frosted Lens

GU10 Socket Whip

with Clear Center

50W PAR20,

50W R20



12SQ-W-WH **◆**

GU10-WHIP