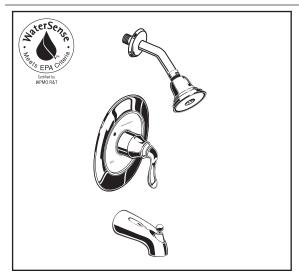


PRINCETON®

PRESSURE BALANCE BATH/SHOWER FITTING WITH FloWise® SHOWERHEAD



T508.508 Bath/Shower Trim Shown

GENERAL DESCRIPTION:

SHOWERHEAD

FloWise water saving single function showerhead offers 40% savings at maximum 1.5 gpm/5.7 L/min. flow rate.

WALL TUB SPOUT

Metal slip-on diverter spout.

WALL VALVE TRIM

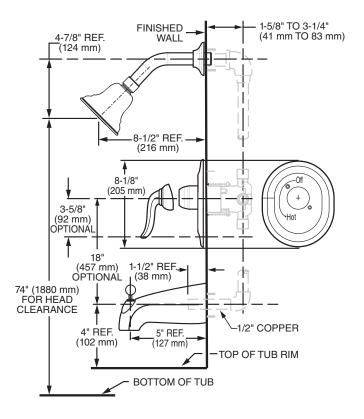
Available with metal lever handle. Metal wall escutcheon.

MODEL NUMBER:

TRIM KITS:

- ☐ T508.508 Princeton BATH/SHOWER Trim Kit Metal Lever Handle. FloWise Showerhead. LESS Valve Body.
- ☐ T508.507 Princeton Soft SHOWER ONLY Trim Kit Metal Lever Handle. FloWise Showerhead. LESS Valve Body.

For use with R120 Series Pressure Balance Valves. See reverse side for available Rough Valves.



SUGGESTED SPECIFICATION:

Bath/shower fitting shall feature a water saving showerhead with Max. 1.5gpm/5.7L/min. flow rate. Fitting shall be: American Standard - Trim Kit Model # T508.50_.___. and Valve Body Model # R12_.



PRINCETON®

PRESSURE BALANCE BATH/SHOWER FITTING WITH FloWise® SHOWERHEAD

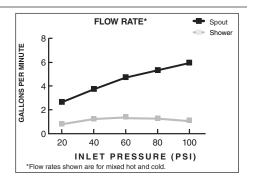
CODES AND STANDARDS

These products meet or exceed the following codes and standards:

ANSI A 117.1 ASSE 1016 ASME A112.18.1 CSA B 125.1



• Showerhead with 1.5gpm/5.7L.min. flow restrictor.



		* TRIM & ROUGH MUST BE ORDERED SEPARATELY.	Finish Options		
TS *	Product		Polished Chrome	Oil Rubbed Bronze	PVD Satin Nickel
¥	Number	Description	002	224	295
TRIM	T508.508	Bath/Shower Trim Kit. Metal Lever Handle. LESS Valve Body. FloWise Showerhead.			
·	T508.507	Shower Only Trim Kit. Metal Lever Handle. LESS Valve Body. FloWise Showerhead.			

	Product Number	Description	
	R121	Rough Valve Body less trim. Universal inlets/outlets.	
ES	R121SS	Rough Valve Body less trim. Universal inlets/outlets with Screwdriver Stops.	
	R120	Rough Valve Body less trim. Direct Sweat inlets/outlets.	
ВО	R120SS	Rough Valve Body less trim. Direct Sweat inlets/outlets with Screwdriver Stops.	
Щ	R125	Rough Valve Body less trim. Female Thread inlets/outlets.	
]	R125SS	Rough Valve Body less trim. Female Thread inlets/outletswith Screwdriver Stops.	
>	R127	Rough Valve Body less trim. PEX inlets/universal outlets for Crimp Ring PEX system (ASTM F1807).	
опан	R127SS	Rough Valve Body less trim. PEX inlets/universal outlets for Crimp Ring PEX system (ASTM F1807) with Screwdriver Stops.	
<u>S</u>	R128	Rough Valve Body less trim. PEX inlets/universal outlets for Cold Expansion PEX system (ASTM F1960).	
ш	R128SS	Rough Valve Body less trim. PEX inlets/universal outlets for Cold Expansion PEX system (ASTM F1960) with Screwdriver Stops.	
	R129	Rough Valve Body less trim. CPVC inlets/universal outlets.	
	R129SS	Rough Valve Body less trim. CPVC inlets/universal outlets with Screwdriver Stops.	

Meets the American Disabilities Act Guidelines and **ANSI A117.1**Requirements for the physically challenged.

B80