Linear LED

Options & Accessories




INTEGRATED CONTROLS

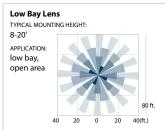
- Omni-Directional Infrared Motion Sensor
- Photocell Sensor for Daylight Harvesting
- Bi-Level Switching




MOTION SENSORS

 2 Interchangeable Application Specific Lenses (Aisle, High Bay, Low Bay)






High Bay Lens TYPICAL MOUNTING HEIGHT: 20-40' Coverage Top View APPLICATION: high bay, open area 10 10 5 0 5 10 10 5 0 5 10



Aisle Lens
TYPICAL MOUNTING HEIGHT:
20-40'
APPLICATION:
high bay
aisle ways



Options

SUFFIX#	DESCRIPTION
IC	Integrated Control (120-277V)
М	360° Motion Sensor (120 or 277V)
M2	360° Motion Sensor (208, 240, 480V)
М	360° Wet Location Motion Sensor (120, 277V)
M2	360° Motion Sensor (208, 240 or 480V)



WET LOCATION MOTION SENSORS

 Wet Location 360° Motion Sensor

Accessories

CATALOG #	DESCRIPTION
MS360	360° Motion Sensor (120 or 277V)
MS360-480	360° Motion Sensor (208, 240, 480V)
MS360WL	Wet Location Motion Sensor (120, 277V)



CORD SETS

- Available in Several Lengths
- With or Without Molded Plug

Options

SUFFIX #	DESCRIPTION
3C	3' Cord
3T	3' Cord 120V Plug
3E	3' Cord 208V Plug
3F	3' Cord 240V Plug
3S	3' Cord 277V Plug
10C	10' Cord
10T	10' Cord 120V Plug
10E	10' Cord 208V Plug
10F	10' Cord 240V Plug
10S	10' Cord 277V Plug
20C	20' Cord

Linear LED Options & Accessories



HIGH TRANSMISSION LENS

- Frosted Acrylic Lens -91% Efficiency
- Provides Improved Visual Comfort
- High Impact with Scratch Resistant Surface
- Provides Wider, Smoother & **Uniform Light Output**
- Protects LEDs



45° MOUNTING BRACKET

- For Narrow Wet Location Fixtures
- Mounts the Fixture at a 45° Angle Away from the Wall

		٠.			
O	n	ŧ١		n	C
v	u	L	u		3

SUFFIX #	DESCRIPTION	
L	Tool-less Snap On Lens	

Accessories

CATALOG #	DESCRIPTION
150-103WL45-4	45° Mounting Bracket (Pack of 2)
150-103WL45-8	45° Mounting Bracket (Pack of 3)

Options

SUFFIX #	DESCRIPTION
W	Wireguard for 75, 104 & 150 Watt - Installed
W	Wireguard for 210 & 310 Watt - installed

Accessories

CATALOG #	DESCRIPTION
WG33	Wireguard for 75, 104 & 150 Watt
WGH36	Wirequard for 210 & 310 Watt



WIREGUARD

- Protects Fixture from Hazards
- **Tool-less Entry**
- Hinges Down





HANGERS

- Either Chain or Cable Available
- Comes with V-Hooks

Accessories

CATALOG #	DESCRIPTION
CH36	36" Chain Set (Set of 2)
CH36HFC	36" Chain Set w/Hammer-On Flange
CA36	36" Cable Set (Set of 2)

Options

SUFFIX #	DESCRIPTION
Р	Pendant Mount

Accessories

CATALOG #	DESCRIPTION
PMK	Pendant Mount Kit



PENDANT MOUNT

- Accepts 3/4" Rigid ConduitSingle Point Mounting

Options	
SUFFIX #	DESCRIPTION
Н	Hook
F	Inline Fusing (Single)
SP	Surge Protector

Accessories

recessories	
CATALOG #	DESCRIPTION
80-SP	Surge Protection
80-HS	Hook Set (2)