



Wall Wash Flood

Project Information

Job Name

Fixture Type 13 Watt LED Sign & Wall Wash Flood

Catalog Number PFSXW13LED

Approved by

PFSXW13LED 13 Watt LED Sign & Wall Wash Flood









SPECIFICATIONS:

Lumens: 1765 Watts: 14.20 Lumens/Watt: 124.3

CRI: 82.7 **CCT:** 4448

Lifespan: 200,000+ hrs.1





PROFESSIONAL GRADE



Construction:

Designed for commercial and industrial applications, providing cooler operating temperatures, brighter light and longer LED life. Apertures for field or factory installed photocontrol. Heavy duty knuckle with 90° adjustment.

Extra Wide Distribution Pattern:

Designed to provide maximum light spread for short set backs when lighting signs and washing walls.

Thermal Management:

Atlas Sign & Wall Wash Flood fixtures are designed as a complete system to optimize LED life and light output. The Patent Pending thermal stacking heat removal technology extracts heat from within the housing moving it away from LEDs and components. The lower temperatures result in long LED life (200,000+ hrs) and component life and also allows for higher light output.

Luminaire is certified to cUL and CSA Standards for Wet Locations **Lighting Facts Certified**

DesignLights Consortium Premium qualified luminaire, eligible for rebates from DLC member utilities.

AC Input:

120/208/240/277 V

Constant current, Class 2, 120-277 VAC, 50-60 Hz High Efficiency – min. 84% Off-State Power: 0 Watts 0-10 V Dimming

LEDs:

4500K CCT

Epoxy Guard™ protective conformal coated boards

Atlas LEDs provide higher lumen output, greater energy efficiency and more reliable fixture performance.

Atlas LED luminaires have been tested by an independent laboratory in accordance with IESNA LM-79 & LM-80, and have received the Department of Energy "Lighting Facts" label.

Warranty:

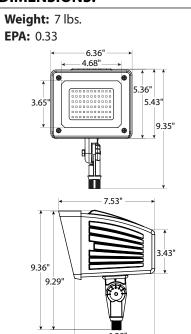
Five-year limited warranty

Photo Control:

For factory installed 120V button photo control add suffix PC to part number.

PFSXW13LED Design is Protected by US Patent D710,530

DIMENSIONS:



¹LED Life Span Based Upon LM-80 Test Results

Rebates and Incentives are available in many areas. Contact an Atlas Representative for more information.

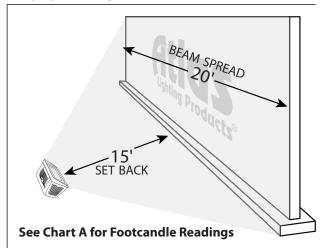


Sign & Wall Wash Flood

PFSXW13LED

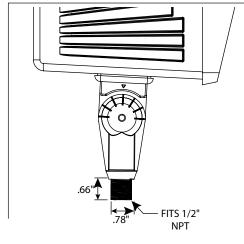
13 Watt LED Sign & Wall Wash Flood

PHOTOMETRIC



FOOTCANDLE READINGS (CHART A)						
0'	5'	10'				
3.36	2.73	1.63				

MOUNTING DETAIL



ENERGY SAVINGS

LED		HID			
WATTAGE	ANNUAL COST	SOURCE WATTAGE	TOTAL WATTAGE USED	ANNUAL COST	ANNUAL SAVINGS
13	\$6	50	72	\$52	\$46
13	\$6	70	90	\$59	\$53

