

CADDY ROD LOCK threaded rod mounting system




Assemble on the ground or off-site



Raise assembly to ceiling



Level, tighten lock nut







CADDY ROD LOCK Threaded Rod Mounting System



The CADDY ROD LOCK family of products allows contractors to prefabricate complex assemblies at ground level or off site, and then easily lift and lock them into place by pushing the threaded rod supports into the CADDY ROD LOCK device. This ingenious technology works with threaded rod with burrs or imperfections, helping to eliminate clean-up time or the need to replace damaged threaded rod.

The most unique feature of the system is its breakthrough "push-to-install" design. There is no need to spin the rod or attachment hardware to fix the assembly in place – CADDY ROD LOCK technology simply pushes onto the threaded rod. Fine adjustments are still possible, ensuring a quality installation. Simply speaking – CADDY ROD LOCK is revolutionizing how contractors support conduit, cable tray, lights, ductwork and pipe by helping to make installations faster, easier and more secure.



CADDY ROD LOCK Beam Clamps

Fast, easy solution for attaching threaded rod assemblies to metal beam structures.



CADDY ROD LOCK Anchor Screw

Push-to-install threaded rod support for concrete or brick.



CADDY ROD LOCK Plywood Form Preset Anchor

Preset anchors for concrete over plywood forms that allow complex prefabricated threaded rod assemblies to be easily pushed into place.



CADDY ROD LOCK Nut

An innovative nut that you push into place on threaded rod.



CADDY ROD LOCK Duct Brackets

Elegant solutions to facilitate pre-fabrication of rectangular duct.



CADDY ROD LOCK L-Bracket

Solution for attaching threaded rod assemblies to the side of vertical structures.



CADDY ROD LOCK Telescoping Strut Replacement

Extremely fast and simple solution for multi-tiered trapeze installations.



CADDY ROD LOCK Channel Nut

Attaches threaded rod to standard strut profiles.



SN Series Nut

Innovative slotted design allows side mounting of the nut to threaded rod. Ideal for retrofit projects.



CADDY ROD LOCK Beam Clamp





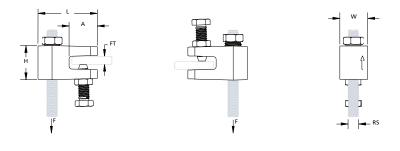






FM

- Prefabricated assemblies easily lift and lock into place, helping to save time and money
- Easy "push-to-install" design allows installers to simply push the threaded rod through the mounting hole, instantly holding it in position
- Lock nut can be finger tightened, locking the rod in place
- Works with slightly damaged threads and minor burrs on the threaded rod
- Conforms with Federal Specification WW-H-171 (Type 23), Manufacturers Standardization Society ANSI[®]/MSS-SP-58 (Type 19 and 23)



Material: Cast iron Finish: Electro-galvanized

IMPERIAL								S APPROVED
Part Number	Rod Size RS	Flange Thickness FT	Height H	Length L	Width W	А	Static Load 1 F1	Static Load 2 F2
CRLB37EG	3/8″	1/8" – 3/8"	1 3/16″	2.06″	1″	0.98″	250 lb	500 lb

Static Load 1 represents 1/8" to 3/16" (3 mm to 5 mm) flange thickness. Static Load 2 represents 1/4" to 3/8" (6 mm to 10 mm) flange thickness. For use on plain and electro zinc plated hardware only.

Recognizing that torque wrenches are generally not used or available on many job sites, the setscrew should be tightened so it contacts the I-beam and then an additional 1/2 turn added.

Меткіс								cUUus	APPROVED	VaS
Part Number	Article Number	Rod Size RS	Flange Thickness FT	Height H	Length L	Width W	А	Static Load 1 F1	Static Load 2 F2	Certifications
CRLBM8EG	390001	M8	3 – 10 mm	30 mm	52.3 mm	25.3 mm	24.9 mm	1,100 N	1,400 N	cULus, VdS
CRLBM10EG	390002	M10	3 – 10 mm	30 mm	52.3 mm	25.3 mm	24.9 mm	1,100 N	2,200 N	cULus, FM, VdS

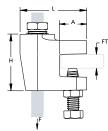
Static Load 1 represents 1/8" to 3/16" (3 mm to 5 mm) flange thickness. Static Load 2 represents 1/4" to 3/8" (6 mm to 10 mm) flange thickness. For use on plain and electro zinc plated hardware only.

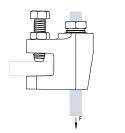
3



CADDY ROD LOCK Beam Clamp, Wide Mouth









- Prefabricated assemblies easily lift and lock into place, helping to save time and money
- Easy "push-to-install" design allows installers to simply push the threaded rod through the mounting hole, instantly holding it in position
- Lock nut can be finger tightened, locking the rod in place
- Works with slightly damaged threads and minor burrs on the threaded rod
- Conforms with Federal Specification WW-H-171 (Type 23), Manufacturers Standardization Society ANSI*/MSS-SP-58 (Type 19 and 23)

Material: Cast iron Finish: Electro-galvanized

IMPERIAL	IMPERIAL									
Part Number	Rod Size RS	Flange Thickness FT	Height H	Length L	Width W	А	Static Load F			
CRLB50EG	1/2″	3/8" - 3/4"	2.1″	2.4"	1.3″	1″	1,100 lb			

cULus	FM APPROVED
-------	-----------------------

Part Number	Article Number	Rod Size RS	Flange Thickness FT	Height H	Length L	Width W	A	Static Load F
CRLBM12EG	390023	M12	9.5 – 20.0 mm	54 mm	61.6 mm	33 mm	25.5 mm	4,400 N



CADDY ROD LOCK Anchor Screw

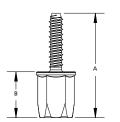








- For use with concrete and solid brick
- Prefabricated assemblies easily lift and lock into place, helping to save time and money
- Works with slightly damaged threads and minor burrs on the threaded rod





Material: Steel Finish: Electro-galvanized

.

Imperial									
Part Number	Rod Size RS	А	В	с	Drill Bit Size	Drill Hole Depth	Static Load F		
CRLA37EG	3/8″	2 7/8″	1 1/4"	7/8″	5/16"	2″	660 lb		

\sim
< FM >
~
APPROVED

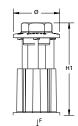
<FM)

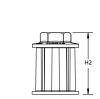
METRIC									
Part Number	Article Number	Rod Size RS	А	В	с	Drill Bit Size	Drill Hole Depth	Static Load F	Certifications
CRLAM8EG	390009	M8	72 mm	32 mm	22 mm	8 mm	50 mm	2,900 N	-
CRLAM10EG	390010	M10	72 mm	32 mm	22 mm	8 mm	50 mm	2,900 N	FM



CADDY ROD LOCK Plywood Form Preset Anchor









- Eliminate overhead drilling into building structure CADDY ROD LOCK Preset Anchors are cast in place
- Nails hold the anchor in place during the pour and easily break off with a strike of a hammer once the plywood forms are removed
- Easy "push-to-install" design allows installers to simply push the threaded rod through the mounting hole, instantly holding it in position
- Works with slightly damaged threads and minor burrs on the threaded rod
- Prefabricated assemblies easily lift and lock into place, helping to save time and money
- Plastic flange acts as insert locator when the forms are removed
- Suitable for use in seismic zones

Material: Steel Finish: Electro-galvanized

Part Number	Rod Size RS	Diameter Ø	Height 1 H1	Height 2 H2	Static Load F				
CRLW37EG	3/8"	1.65″	3.2″	2.4"	1,407 lb				
CRLW50EG	1/2″	1.90″	3.3″	2.5″	1,605 lb				

METRIC

Part Number	Article Number	Rod Size RS	Diameter Ø	Height 1 H1	Height 2 H2	Static Load F
CRLWM10EG	390019	M10	42.0 mm	82.3 mm	61.0 mm	6,300 N
CRLWM12EG	390020	M12	48.3 mm	84.8 mm	63.5 mm	7,200 N



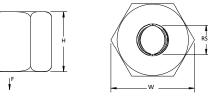


APPROVED

FM

CADDY ROD LOCK Nut





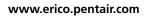
- Easy "push-to-install" design allows installers to simply push the threaded rod through the mounting hole, instantly holding it in position
- Fast installation onto long threaded rods push the nut in place instead of threading it up the rod
- Excellent alignment and easy fine adjustment by spinning the nut
- Extremely useful in tight spaces where wrenches are difficult to use

Material: Steel Finish: Electro-galvanized

IMPERIAL

Part Number	Rod Size RS	Height H	Width W	Static Load F	
CRLN37EG	3/8″	0.8″	1.1″	1,350 lb	

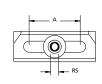
Part Number	Article Number	Rod Size RS	Height H	Width W	Static Load F
CRLNM8EG	390013	M8	20 mm	27.3 mm	4,500 N
CRLNM10EG	390014	M10	20 mm	27.3 mm	6,000 N

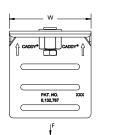


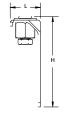


CADDY ROD LOCK Top-Mount Duct Bracket









- Allows duct to be mounted tight against the ceiling to maximize overhead space and reduce the amount of threaded rod required
- Multiple horizontal mounting slots accommodate insulated duct in tight spaces
- Works with studs in addition to threaded rods for a more aesthetic installation
- Slotted holes in bracket allow for horizontal adjustment of the bracket relative to the duct
- Easy "push-to-install" design allows installers to simply push the threaded rod through the mounting hole, instantly holding it in position
- Ready to use out of the box and eliminates the need for cutting and preparing sections of strut, angle iron, or strap
- Integrated adjustment nut enables fine tuning the system height up or down
- Lock nut can be finger tightened, locking the rod in place
- Ideal for modular assembly allows attachment of brackets to sections of duct while safely on the ground
- Extremely useful in tight spaces where wrenches are difficult to use
- Includes self-tapping sheet metal screws to attach bracket to duct

Material: Steel Finish: Electro-galvanized

						TESTING & RESEARCH
Part Number	Rod Size RS	Height H	Length L	Width W	А	Static Load F
CRLD37TEG	3/8″	4.4″	1 1/2″	4″	2 1/2"	650 lb

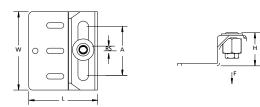
Part Number	Article Number	Rod Size RS	Height H	Length L	Width W	А	Static Load F
CRLDM8TEG	390017	M8	112 mm	37.8 mm	101.6 mm	63.5 mm	2,900 N
CRLDM10TEG	390018	M10	112 mm	37.8 mm	101.6 mm	63.5 mm	2,900 N



CADDY ROD LOCK Bottom-Mount Duct Bracket







- Ideal for modular assembly allows attachment of brackets to sections of duct while safely on the ground
- Slotted holes in bracket allow for horizontal adjustment of the bracket relative to the duct
- Easy "push-to-install" design allows installers to simply push the threaded rod through the mounting hole, instantly holding it in position
- Ready to use out of the box and eliminates the need for cutting and preparing sections of strut, angle iron, or strap
- Integrated adjustment nut enables fine tuning the system height up or down
- Lock nut can be finger tightened, locking the rod in place
- Extremely useful in tight spaces where wrenches are difficult to use
- Includes self-tapping sheet metal screws to attach bracket to duct

Material: Steel Finish: Electro-galvanized

IMPERIAL

						•
Part Number	Rod Size RS	Height H	Length L	Width W	А	Static Load F
CRLD37BEG	3/8″	1.7″	3 1/2"	4″	2 1/2"	650 lb

SMACNA Testing & Restarch

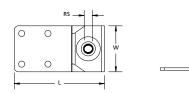
Part Number	Article Number	Rod Size RS	Height H	Length L	Width W	А	Static Load F
CRLDM8BEG	390015	M8	44 mm	89.5 mm	101.6 mm	63.5 mm	2,900 N
CRLDM10BEG	390016	M10	44 mm	89.5 mm	101.6 mm	63.5 mm	2,900 N





CADDY ROD LOCK Bottom-Mount Duct Bracket, Narrow







- Ideal for modular assembly allows attachment of brackets to sections of duct while safely on the ground
- Non-slotted bracket allows for attachment after the final horizontal position of the duct is achieved
- Easy "push-to-install" design allows installers to simply push the threaded rod through the mounting hole, instantly holding it in position
- Ready to use out of the box and eliminates the need for cutting and preparing sections of strut, angle iron, or strap
- Integrated adjustment nut enables fine tuning the system height up or down
- Lock nut can be finger tightened, locking the rod in place
- Extremely useful in tight spaces where wrenches are difficult to use
- Includes self-tapping sheet metal screws to attach bracket to duct

Material: Steel Finish: Electro-galvanized

	MPERIAL					TESTING OL RESTARCH
	Part Number	Rod Size RS	Height H	Length L	Width W	Static Load F
Γ	CRLD37BNEG	3/8″	1.9″	4.1″	2.1″	1,400 lb



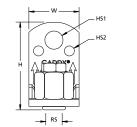
Part Number	Article Number	Rod Size RS	Height H	Length L	Width W	Static Load F
CRLDM8BNEG	390024	M8	48.8 mm	104.8 mm	53.3 mm	2,900 N
CRLDM10BNEG	390025	M10	48.8 mm	104.8 mm	53.3 mm	6,200 N



CADDY ROD LOCK L-Bracket









- Easy "push-to-install" design allows installers to simply push the threaded rod through the mounting hole, instantly holding it in position
- Prefabricated assemblies easily lift and lock into place, helping to save time and money
 Multiple attachment holes support the use of either self-drilling screws or bolts, offering
- installation options for concrete, wood, and steel structures
- Lock nut can be finger tightened, locking the rod in place
- Integrated adjustment nut enables fine tuning the system height up or down
- Extremely useful in tight spaces where wrenches are difficult to use
- Conforms with Federal Specification WW-H-171 (Type 23), Manufacturers Standardization Society ANSI*/MSS-SP-58 (Type 19 and 23)

Material: Steel Finish: Electro-galvanized

								S APPROVED
Part Number	Rod Size RS	Height H	Length L	Width W	Hole Size 1 HS1	Hole Size 2 HS2	Wrench Size	Static Load F
CRLL37EG	3/8″	2 1/2"	1.7″	1.4″	0.51″	0.28″	11/16″	700 lb

METRIC

IVIETRIC										
Part Number	Article Number	Rod Size RS	Height H	Length L	Width W	Hole Size 1 HS1	Hole Size 2 HS2	Wrench Size	Static Load F	Certifications
CRLLM8EG	390011	M8	62.1 mm	43.2 mm	35.6 mm	10.4 mm	7.1 mm	24 mm	2,200 N	VdS
CRLLM10EG	390012	M10	62.1 mm	43.2 mm	35.6 mm	10.4 mm	7.1 mm	24 mm	3,100 N	cULus, FM, VdS

Follow fastener manufacturer's recommended shear and pull-out strength when fastening to the structure. Fastener not included. Install in accordance with applicable code.



< FM

VdS

FM

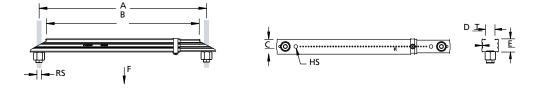
US

CADDY ROD LOCK Telescoping Strut Replacement





- Easy "push-to-install" design allows installers to simply push the threaded rod through the mounting hole, instantly holding it in position
- Ready to use out of the box and eliminates the need for cutting sections of strut
- Telescopes to the desired length and then pushes onto the threaded rod
- Integrated adjustment nut enables fine tuning the system height up or down
- Lock nut can be finger tightened, locking the rod in place
- Allows for the quick creation, installation, and adjustment of multi-level trapeze assemblies
- Supports up to four 2" (50 DN) conduits or four 2" (50 DN) water filled pipes at 10' (3 m) spacing
- Works with the KBT Wire Basket Tray Clip for securing wire basket cable tray
- Works with SCH Single-Piece Strut Clamps



Material: Steel Finish: Pre-galvanized

IMPERIAL

Part Number	Rod Size RS	Hole Size HS	Thickness T	А	В	с	D	E	Static Load F
TSR20038RL	3/8″	1/4″	0.04″	12.6" – 20.0"	11.40" – 18.75"	1.4″	0.81″	1.12″	200 lb

Part Number	Article Number	Rod Size RS	Hole Size HS	Thickness T	А	В	с	D	E	Static Load F
TSR200M8RL	360503	M8	6.4 mm	1 mm	320 – 508 mm	288.5 – 476.0 mm	35.6 mm	20.6 mm	28.4 mm	890 N
TSR200M10RL	360504	M10	6.4 mm	1 mm	320 – 508 mm	288.5 – 476.0 mm	35.6 mm	20.6 mm	28.4 mm	890 N



CADDY ROD LOCK Channel Nut









- Provides fast universal attachment of threaded rod and hardware to standard strut profiles
- Can be used to prefabricate assemblies which can be quickly pushed onto previously installed threaded rods
- Works with slightly damaged threads and minor burrs on the threaded rod



Material: Cast iron Finish: Electro-galvanized

IMPERIAL

Part Number	Rod Size RS	А	В	с	D	Static Load F
CRLS37EG	3/8"	0.91″	1.4″	0.769″	0.53″	750 lb

METRIC

Part Number	Article Number	Rod Size RS	А	В	с	D	Static Load F
CRLSM8EG	390003	M8	23 mm	35 mm	19.5 mm	13.5 mm	2,750 N
CRLSM10EG	390004	M10	23 mm	35 mm	19.5 mm	13.5 mm	3,750 N

For use on plain and electro zinc plated hardware only.





SN Series Nut



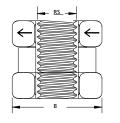


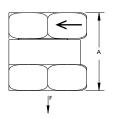






- Allows side mounting of nut to threaded rod
- Reduces the need for threading compared to standard nuts and washers
- Ideal for retrofit projects, such as trapeze installations
- Works with slightly damaged threads and minor burrs on the threaded rod
- Reduces installation time up to 50%





Material: Steel Finish: Electro-galvanized

IMPERIAL

Part Number	Rod Size RS	А	В	Static Load F
SN25	1/4″	3/4"	7/8″	500 lb
SN37	3/8″	3/4"	7/8″	1,350 lb
SN50	1/2″	3/4"	7/8″	2,250 lb

Part Number	Article Number	Rod Size RS	А	В	Static Load F
SNM6	390005	M6	19 mm	22 mm	1,650 N
SNM8	390006	M8	19 mm	22 mm	4,500 N
SNM10	390007	M10	19 mm	22 mm	6,000 N
SNM12	390008	M12	19 mm	22 mm	10,000 N



ANSI is a registered trademark of American National Standards Institute. FM is a registered certification mark of FM Approvals LLC, LTD. UL, UR, cUL, cUR, cULus and cURus are registered certification marks of UL LLC.

WARNING

Pentair products shall be installed and used only as indicated in Pentair's product instruction sheets and training materials. Instruction sheets are available at www.erico.pentair.com and from your Pentair customer service representative. Improper installation, misuse, misapplication or other failure to completely follow Pentair's instructions and warnings may cause product malfunction, property damage, serious bodily injury and/or death, and void your warranty.







www.erico.pentair.com



AUSTRALIA Phone 1-800-263-508 Fax 1-800-423-091



BELGIUM Phone 0800-757-48 Fax 0800-757-60



BRAZIL Phone +55-11-3623-4333 Fax +55-11-3621-4066



CANADA Phone +1-800-677-9089 Fax +1-800-677-8131



CHILE Phone +56-2-370-2908 Fax +56-2-369-5657



CHINA Phone +86-21-3430-4878 Fax +86-21-5831-8177



DENMARK Phone 808-89-372 Fax 808-89-373



FRANCE Phone 0-800-901-793 Fax 0-800-902-024



GERMANY Phone 0-800-189-0272 Fax 0-800-189-0274



HONG KONG Phone +852-2764-8808 Fax +852-2764-4486



HUNGARY Phone 06-800-16538 Fax +39-0244-386-107



INDONESIA Phone +62-21-575-0941 Fax +62-21-575-0942



ITALY Phone 800-870-938 Fax 800-873-935



MEXICO Phone +52-55-5260-5991 Fax +52-55-5260-3310



NETHERLANDS Phone 0800-0200-135 Fax 0800-0200-136



NORWAY Phone 800-100-73 Fax 800-100-66



POLAND Phone +48-71-349-04-60 Fax +48-71-349-04-61



SINGAPORE Phone +65-6-268-3433 Fax +65-6-268-1389



SPAIN Phone 900-993-154 Fax 900-807-333



SWEDEN Phone 020-790-908 Fax 020-798-964



SWIIZERLAND Phone 0800-55-86-97 Fax 0800-55-96-15



IHAILAND Phone +66-2-267-5776 Fax +66-2-636-6988



UNITED ARAB EMIRATES Phone +971-4-881-7250 Fax +971-4-881-7270



UNITED KINGDOM Phone 0808-2344-670 Fax 0808-2344-676



UNITED STATES Phone 1-800-753-9221 Fax +1-440-248-0723