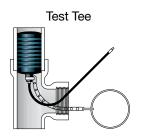
Plumbing Test Ball® Plugs

Cherne Plumbing Test Ball® Plugs were first introduced in 1953 as a more versatile product than traditional mechanical plugs. Designed to test drain, vent and waste systems Cherne Test Ball® Plugs could be used in any type of pipe, could be inserted through a test tee, and sealed out of round pipe as well.

Cherne introduced the multi-size yellow-top Test Ball® plugs in 2002. These test ball plugs have the same great features found in the original test ball plugs, but can be used in more than one pipe size.

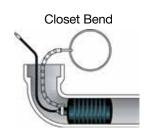
Features:

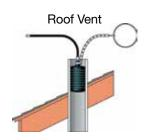
- Natural Rubber: Great sealing properties as well as excellent expansion and memory
- Schrader Valve Inflator: Includes cap with valve core tightener
- Ring and Chain Assembly: Prevents plug from dropping into DWV system during test











Original Test-Balls

Part	Nominal	Usage	Maximum		Inflation	Product	Deflated	Deflated	Inflation	Chain /
Number	Size	Range	Back Pressure		Pressure	Weight	Length	Diameter	Thread	Eye bolts
270008	.75" - 1.25"	.75"-1.30"	17 psi	40 ft.	45 psi	3.5 oz	3.75"	0.73"	Molded in	Removable
	(20-30 mm)	(20-33 mm)	(1,2 bar)	(12 M)	(3,1 bar)	(0.1 kg)	(95 mm)	(18.5 mm)	Valve	Chain
270016	1.25" - 1.5"	1.17"-1.75"	13 psi	30 ft.	40 psi	3.5 oz	5.5"	1.1"	Molded in	Removable
	(35-40 mm)	(30-44 mm)	(0,9 bar)	(9.1 M)	(2,8 bar)	(0.1 kg)	(141 mm)	(31 mm)	Valve	Chain
270024	2"	1.9"-2.25"	13 psi	30 ft.	40 psi	3.5 oz	2.84"	1.77"	Molded in	Removable
	(50 mm)	(48-57 mm)	(0,9 bar)	(9.1 M)	(2,8 bar)	(0.1 kg)	(72 mm)	(45 mm)	Valve	Chain
270108	2.5"	2.34"-2.75"	13 psi	30 ft.	35 psi	6.5 oz	4.5"	2.3"	Molded in	Removable
	(65 mm)	(48-70 mm)	(0,9 bar)	(9.1 M)	(2,4 bar)	(0.2 kg)	(114 mm)	(59 mm)	Valve	Chain
270032	3"	2.77"-3.25"	13 psi	30 ft.	35 psi	6.5 oz	5.25"	2.64"	Molded in	Removable
	(75 mm)	(70-83 mm)	(0,9 bar)	(9.1 M)	(2,4 bar)	(0.2 kg)	(132 mm)	(67 mm)	Valve	Chain
270040	4"	3.41"-4.25"	13 psi	30 ft.	30 psi	9 oz	6.5"	3.25"	Molded in	Removable
	(100 mm)	(87-108 mm)	(0,9 bar)	(9.1 M)	(2,1 bar)	(0.25 kg)	(163 mm)	(83 mm)	Valve	Chain
270059	5"	4.6"-5.25"	13 psi	30 ft.	30 psi	1.3 lbs	7.75"	4.5"	Molded in	Removable
	(125 mm)	(117-133 mm)	(0,9 bar)	(9.1 M)	(2,1 bar)	(0.6 kg)	(200 mm)	(114 mm)	Valve	Chain
270067	6"	5.44"-6.25"	13 psi	30 ft.	30 psi	1.9 lbs	9.00"	5.25"	Molded in	Removable
	(150 mm)	(138-159 mm)	(0,9 bar)	(9.1 M)	(2,1 bar)	(0.85 kg)	(230 mm)	(135 mm)	Valve	Chain

Multi Size Test-Balls

Part	Nominal	Usage	Maximum		Inflation	Product	Deflated	Deflated	Inflation	Chain /
Number	Size	Range	Back Pressure		Pressure	Weight	Length	Diameter	Thread	Eye bolts
276128	1.25" - 2"	1.25"-2.10"	17 psi	40 ft.	40 psi	3.7 oz	5.56"	1.21"	Molded in	Removable
	(35-50 mm)	(32-53 mm)	(1,2 bar)	(12 M)	(2,8 bar)	(0.11 kg)	(141 mm)	(31 mm)	Valve	Chain
276238	2" - 3"	1.9"-3.1"	17 psi	40 ft.	35 psi	4.7 oz	5.57"	1.78"	Molded in	Removable
	(50-75 mm)	(48-80 mm)	(1,2 bar)	(12 M)	(2,4 bar)	(0.13 kg)	(141 mm)	(45 mm)	Valve	Chain
276348	3" - 4"	2.8"-4.25"	17 psi	40 ft.	40 psi	7.8 oz	5.18"	2.64"	Molded in	Removable
	(75-100 mm)	(70-108 mm)	(1,2 bar)	(12 M)	(2,8 bar)	(0.22 kg)	(132 mm)	(67 mm)	Valve	Chain
276468	4" - 6"	3.4"-6.25"	17 psi	40 ft.	30 psi	1.4 lbs	9.47"	3.28"	Molded in	Removable
	(100-150 mm)	(87-155 mm)	(1,2 bar)	(12 M)	(2,1 bar)	(0.62 kg)	(241 mm)	(83 mm)	Valve	Chain